INLAND REAL ESTATE CORP Form 10-Q November 06, 2003

UNITED STATES SECURITIES AND EXCHANGE COMMISSION Washington, D.C. 20549

FORM 10-Q

[X] Quarterly Report pursuant to Section 13 or 15 (d) of the Securities Exchange Act of 1934

For the Quarterly Period Ended September 30, 2003

Or

[] Transition Report pursuant to Section 13 or 15 (d) of the Securities Exchange Act of 1934

For the transition period from ______ to ______

Commission File #0-28382

Inland Real Estate Corporation

(Exact name of registrant as specified in its charter)

Maryland

#36-3953261

(State or other jurisdiction

(I.R.S. Employer Identification Number)

of incorporation or organization)

2901 Butterfield Road, Oak Brook, Illinois

60523

(Address of principal executive office)

(Zip code)

Registrant's telephone number, including area code: 630-218-8000

N/A

(Former name, former address and former fiscal year, if changed since last report)

Indicate by check mark whether the registrant (1) has filed all reports required to be filed by Section 13 or 15 (d) of the Securities Exchange Act of 1934 during the preceding 12 months (or for such shorter period that the registrant was required to file such reports), and (2) has been subject to such filing requirements for the past 90 days. Yes X No

As of November 5, 2003, there were 65,376,248 Shares of Common Stock outstanding.

INLAND REAL ESTATE CORPORATION (a Maryland corporation)

TABLE OF CONTENTS

Part I - Financial Information

Page

Item 1.

Consolidated Financial Statements

Consolidated Balance Sheets

3

Consolidated Statements of Operations

5

Consolidated Statement of Stockholders' Equity

7

Consolidated Statements of Cash Flows

8

Notes to Consolidated Financial Statements

11

Item 2.

Management's Discussion and Analysis of Financial Condition and Results of Operations

$\label{eq:continuity} \mbox{Item 3.}$ Quantitative and Qualitative Disclosures about Market Risk

45

Item 4.

Controls and Procedures

46

Item 5.

Other Information

46

Part II - Other Information

Item 6.

Exhibits and Reports on Form 8-K

(a) Exhibits

47

(b) Reports on Form 8-K

48

SIGNATURES

49

Part I - Financial Information

Item 1. Consolidated Financial Statements

INLAND REAL ESTATE CORPORATION (a Maryland corporation)

Consolidated Balance Sheets

September 30, 2003 and December 31, 2002

Assets

September 30, 2003 (unaudited)

December 31, 2002

Investment properties:

Land

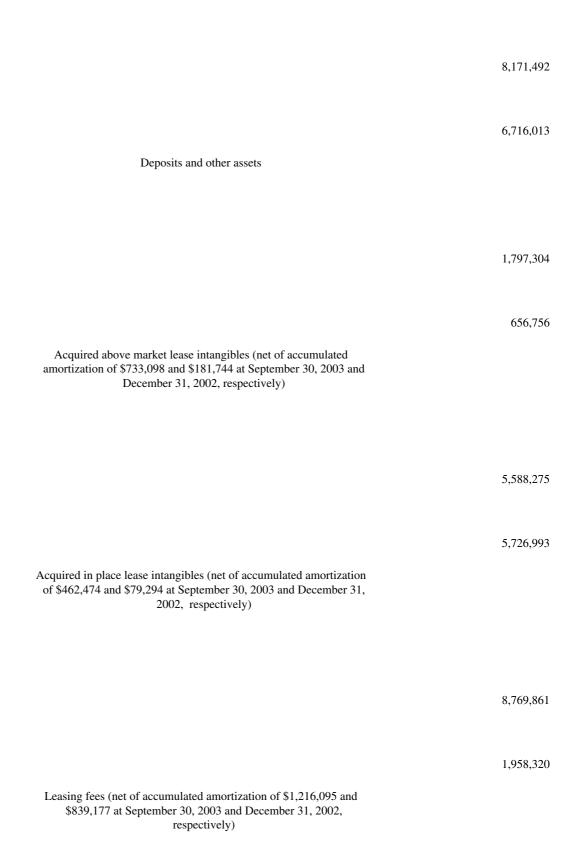
\$


Building and improvements	5,485,705
90	08,210,503
<u>87</u>	<u>-</u> '5,898,829
1,25	50,301,653
	1,384,534
Less accumulated depreciation	
<u>13</u>	88.679.193 -
11	7,939,233



	12,578,575
Investment in marketable securities	
	64,340
	63,073
Assets held for sale (net of accumulated depreciation of \$4,519,273)	
	24,333,454
	-
Restricted cash	
	9,075,546
	10,398,430
Accounts and rents receivable (net of provision for doubtful accounts	10,398,430
of \$2,920,832 and \$2,678,945 at September 30, 2003 and December 31, 2002, respectively)	
	31,286,093
	30,795,862
Mortgage receivable (net of investment in LLC of (\$602,146) and \$74,723 at September 30, 2003 and December 31, 2002,	

respectively)





See accompanying notes to consolidated financial statements.

INLAND REAL ESTATE CORPORATION (a Maryland corporation)

Consolidated Balance Sheets (continued)

September 30, 2003 and December 31, 2002

Liabilities and Stockholders' Equity

September 30, 2003 (unaudited)

December 31, 2002

Liabilities:

Accounts payable and accrued expenses

\$

2,216,201

1,801,279

Acquired below market lease intangibles (net of accumulated amortization of \$1,113,397 and \$247,611 at September 30, 2003

and December 31, 2002, respectively)

7,	,305,531
	,771,727
Accrued interest	
2	166 570
2,	,166,578
1, Accrued real estate taxes	,856,638
recrued real estate taxes	
21,	,647,540
Distributions payable	,405,734
5,	,196,906
5.	,310,303
Security and other deposits	.5 10,500
2,	,537,701

Mortgages payable	2,991,480
	588,196,586
Line of credit	582,282,367
	125,000,000
Prepaid rents and unearned income	80,000,000
•	
	3,160,976
Liabilities associated with assets held for sale	2,356,484
Zidomites associated with assets field for sale	
	14,028,353
Other liabilities	-

	2,372,728
	3,048,898
Total liabilities	
	773,829,100
	710,824,910
Minority interest	
	21,409,070
	- 22,456,919

Edgar Filing: INLAND REAL ESTATE CORP - Form 10-Q
Redeemable common stock relating to Put Agreement
<u>35,000,000</u>
Stockholders' Equity:

Preferred stock, \$.01 par value, 6,000,000 Shares authorized; none issued and outstanding at September 30, 2003 and December 31, 2002

Common stock © 01 per valve, 100 000 000 Shores outhorized
Common stock, \$.01 par value, 100,000,000 Shares authorized; 65,278,171 and 64,460,139 Shares issued and outstanding at September 30, 2003 and December 31, 2002, respectively
613,450
Additional paid-in capital (net of offering costs of \$58,816,092)
588,723,657
Deferred stock compensation
(48,000
(60,000
Accumulated distributions in excess of net income
(174,076,926
(159,446,098

Accumulated other comprehensive income

		<u>1,480,060</u>
		<u>1,151,182</u>
Т	otal stockholders' equity	
		416,692,247
		<u>456,749,182</u>
Com	mitments and contingencies	

Т	otal liabilities and	stockholders' equ	uity		
					\$
					1,246,930,417
					1,190,031,011
				=	:=======
				=	
See accomp	anying notes to con	nsolidated financi	ial statements.		
INI	AND DEAL EST	TE CODDOD A	TION		

INLAND REAL ESTATE CORPORATION (a Maryland corporation)

Consolidated Statements of Operations

For the three and nine months ended September 30, 2003 and 2002 (unaudited)

Three months end	ed
Sept 30, 2003	

Three months ended Sept 30, 2002

Nine months ended

Sept 30, 2003

Nine months ended

Sept 30, 2002

Income:

Rental income

\$

31,757,306

27,453,753

	93,857,717
Additional rental income	78,050,605
	10,626,878
	9,456,312
	35,013,630
	29,775,677
Lease termination income	
	-
	-
	369,819
	618,981
Interest income	

65,280

	282,228
	293,660
	1,165,519
Dividend income	
	274,338
	371,764
	825,025
Other income	960,079
outer meonic	
	149.949
	<u>169,180</u>
	<u>383.657</u>
	<u>-</u> <u>357.059</u>



42,873,751

37,733,237

130,743,508

110,927,920

Expenses:

Professional services

	95,239
	70,194
	70,194
	349,770
	202 100
	303,100
General and administrative expenses	
	1,379,100
	1,028,073
	2.012.255
	3,912,357
	3,183,485
Bad debt expense	
Suc des Griponis	
	184,348
	1,329,544
	1,401,721

	2,025,630
Property operating expenses	
	11,672,556
	9,679,742
	39,086,687
Interest expense	32,490,770
merest expense	
	10,026,989
	8,737,842
	29,550,658
	24,236,039
Depreciation	
	8,638,406
	7,152,147

	25,069,395
Amortization	20,457,417
	393,642
	100,204
	889,425
	337,831
Acquisition cost expenses	
	<u>35,532</u>
	<u>23,232</u>
	<u>35,552</u>

32,390,280

-

28,133,278

_

100,283,245

83,069,824

Income from operations

	10,483,471
	9,599,959
	30,460,263
Minarita internat	27,858,096
Minority interest	
	(34,027)
	(249,441)
	(391,870)
Income (loss) from operations of unconsolidated ventures	(695,381)
	(56,403)
	(91,393)
	(188,044)
	- 40,231



Income before discontinued operations

10,393,041

9,259,125

29,880,349

27,202,946

Discontinued operations

Income from discontinued operations (including gain on sale of investment properties of \$220,335 for the three months ended September 30, 2002, and \$2,529 and \$1,582,421 for the nine months ended September 30, 2003 and 2002, respectively)

537,999

532,679

1,136,713

2,545,544

Net income

\$

10,931,040

9,791,804

31,017,062

29,748,490

Other comprehensive income:

Unrealized gain (loss) on investment securities

(63,892)

(595,342)

328,878

138,743

Comprehensive income

	\$
	10,867,148
	,,
	9,196,462
	7,170,102
	31,345,940
	31,313,210
	29,887,233
	25,001,233
	=======
	=======
	=======
	=======
See accommon vine notes to consolidate differencial etatura	mts.
See accompanying notes to consolidated financial stateme	nts.

INLAND REAL ESTATE CORPORATION (a Maryland corporation)

Consolidated Statements of Operations (continued)

For the three and nine months ended September 30, 2003 and 2002 (unaudited)

Three months ended Sept 30, 2003

Three months ended Sept 30, 2002

Nine months ended Sept 30, 2003

Nine months ended Sept 30, 2002

Income before discontinued operations per common share, basic and diluted

\$

.16

.14

	.46
	.43
	.43
==	
==	
==	
==	
Income from discontinued operations per common share, basic and diluted	
	\$
	.01
	.01
	.02
	.04
==	

	======
	======
	=======
Net income per common share, basic and diluted	
	\$
	.17
	.15
	.48
	.47
	======
	======
	======

Weighted average common shares outstanding, basic

Edgar Filing: INLAND REAL ESTATE CORP - Form 10-Q 65,195,530 63,736,497 64,919,871 63,739,999

Weighted average common shares outstanding, diluted

65,200,984

63,741,951

64,925,324

63,745,453

		======
		=======
		=======
		=======

INLAND REAL ESTATE CORPORATION (a Maryland corporation)

See accompanying notes to consolidated financial statements.

Consolidated Statement of Stockholders' Equity

For the nine months ended September 30, 2003 (unaudited)

Number of	Shares
-----------	---------------

Common Stock

Additional Paid-in Capital

Deferred Stock Compensation

Accumulated Distributions in Excess of Net Income

Accumulated Other Comprehensive <u>Income</u>

Total

Balance January 1, 2003

	64,460,139
\$	644,601
61	4,459,497
	(60,000)
(159	9,446,098)
	1,151,182
45	6,749,182

Net income

41

31,017,062

31,017,062

Other comprehensive income

42

328,878

328,878

Distributions declared (\$.70 for the nine months ended September 30, 2003 per common share outstanding)

43

(45,647,890)

(45,647,890)

Proceeds from DRP

1,599,553

15,996

16,699,388

_

.

16,715,384

Stock compensation

45

12,000

12,000

Reclassification of redeemable common stock relating to Put Agreement

(39,326)

(34,960,674)

_

-

(35,000,000)

Repurchase of shares

<u>(781,</u>	,521)
- (7.	,815)
- (7.474,	<u>,554)</u>
	<u>-</u>
	_
	-
<u>(7,482.</u>	<u>.369)</u>

Balance September 30, 2003

65,278,171	
\$ 613,456	
588,723,657	
(48,000)	
(174,076,926)	
1,480,060	
416,692,247	
=======	

See accompanying notes to consolidated financial statements.

INLAND REAL ESTATE CORPORATION (a Maryland corporation)

Consolidated Statements of Cash Flows

For the nine months ended September 30, 2003 and 2002 (unaudited)

Nine months ended Sept 30, 2003

.

Nine months ended Sept 30, 2002

Cash flows from operating activities:

Net income

\$

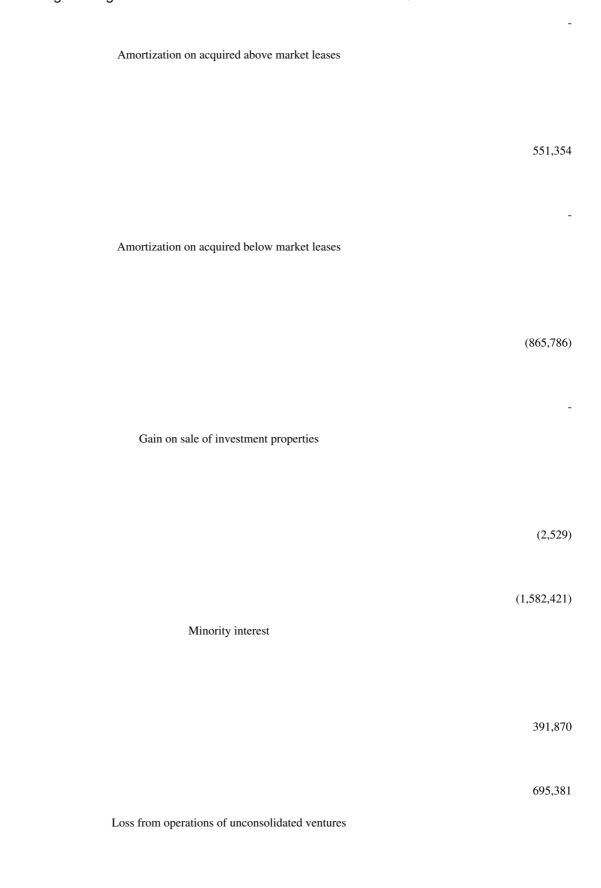
31,017,062

29,748,490

Adjustments to reconcile net income to net cash provided by operating activities:

Depreciation 25,069,395 20,457,417 Amortization 889,425 337,831 Depreciation and amortization related to discontinued operations 402,616 688,844 Amortization of deferred stock compensation

12,000





Restricted cash

Accounts payable and accrued expenses

538,396 (1,295,257) Accounts and rents receivable (1,064,676) (686,573) Other assets (1,140,548) (549,870)

110,450

Lagar Filling. IIVE/ IIVD FILE/IL LOT/ ITE OOF II	1 01111 10 Q
	286,505
Accrued interest payable	
	381,133
	26,736
	20,730
Accrued real estate taxes	
	(2.541.002)
	(2,541,902)
	3,113,058
Security and other deposits	
	(420,096)
	(1,11 1)
	(201,466)
Other liabilities	
Other nadmues	
	1,734
	937
	751
Prepaid rents and unearned income	

Net cash provided by operating activities

55,559,983

50,817,043

See accompanying notes to consolidated financial statements.

INLAND REAL ESTATE CORPORATION (a Maryland corporation)

Consolidated Statements of Cash Flows (continued)

For the nine months ended September 30, 2003 and 2002 (unaudited)

Nine months ended Sept 30, 2003

.

Nine months ended Sept 30, 2002

Cash flows from investing activities:

Restricted cash

\$

784,487

(138,224)

Escrows held for others

(677,904)
171,539
Sale of investment securities
State of investment securities
849,701
-
Purchase of marketable securities
(1,267)
906,168
Additions to investment properties, net of accounts payable
(11,035,431)
(5,180,255)

Purchase of investment properties	
	(50.004.050)
	(62,321,063)
	(78,000,546)
Proceeds from sale of investment properties	
	494,237
	8,211,791
Purchase of minority interest units	
	-
	(1,500,000)
Mortgage receivable	
violigage receivable	

(2,132,348)

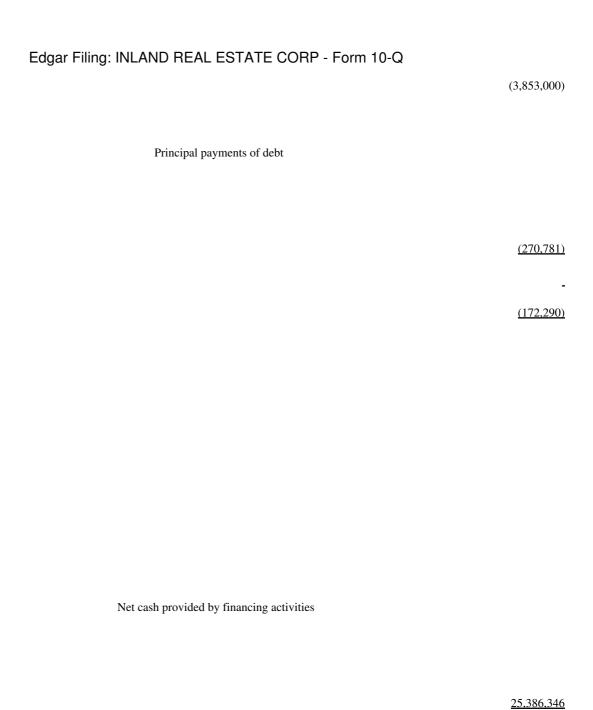
14,824,809



(61,230,807)

Cash flows from financing activ	rities:
Proceeds from DRP	
	16,715,384
	16,247,250
Repurchase of shares	
	(7,482,369)
	(7,404,896)
Loan proceeds	
	19,880,000

Edgar Filing: INLAND REAL ESTATE CORP - Form 10-Q	
	31,600,000
Proceeds from unsecured line of credit	
	45,000,000
	25,000,000
Loan fees	
	(1,254,883)
	(2,193,679)
Distributions paid	
	(47,201,005)
	(46,374,499)
Payoff of debt	



12,848,886

Net increase (decrease) in cash and cash equivalents	
	6,172,178
	2,435,122
Cash and cash equivalents at beginning of period	
	<u>21,433,995</u>
	<u>29,976,991</u>

Cash and cash equivalents at end of period

	\$
	27,606,173
	32,412,113
	=======
	=======
See accompanying note	es to consolidated financial statements.

INLAND REAL ESTATE CORPORATION (a Maryland corporation)

Consolidated Statements of Cash Flows (continued)

For the nine months ended September 30, 2003 and 2002 (unaudited)

Edgar Filing: INLAND REAL ESTATE CORP - Form 10-Q Nine months ended Sept 30, 2003 Nine months ended Sept 30, 2002 Supplemental schedule of noncash investing and financing activities: Purchase of investment properties (97,450,546) Assumption of mortgage debt

Tilling. II VE TIE TE E E E TITTE OUT II	10111110 Q
	<u>19,450,000</u>
	\$
	-
	(78,000,546)
	(78,000,340)
	=========
	========
Reclassification of common stock related to Put Agre	eement
	¢
	\$
	35,000,000

========	
	Distributions payable
\$	
5,196,906	
5 107 217	
5,107,217	
========	
========	
	Cash paid for interest
\$	
28,666,256	
23,919,220	

See accompanying notes to consolidated financial statements.

INLAND REAL ESTATE CORPORATION (a Maryland corporation)

Notes to Consolidated Financial Statements

September 30, 2003 (unaudited)

The accompanying financial statements have been prepared in accordance with accounting principles generally accepted in the United States of America ("GAAP") for interim financial information and with instructions to Form 10-Q and Article 10 of Regulation S-X. Accordingly, they do not include all of the information and footnotes required by GAAP for complete financial statements. Readers of this Quarterly Report should refer to the audited financial statements of Inland Real Estate Corporation (the "Company") for the fiscal year ended December 31, 2002, which are included in the Company's 2002 Annual Report, as certain footnote disclosures contained in such audited financial statements have been omitted from this Report. In the opinion of management, all adjustments (consisting of normal recurring accruals) necessary for a fair presentation have been included in this quarterly report.

(1) Organization and Basis of Accounting

Inland Real Estate Corporation was formed on May 12, 1994. The Company owns, and may acquire, additional Neighborhood Retail Centers and Community Centers located primarily within an approximate 400-mile radius of its headquarters in Oak Brook, Illinois. The Company owns, and may also acquire, single-user retail properties located throughout the United States. The Company is also permitted to construct or develop properties, or render services in connection with such development or construction, subject to the Company's compliance with the rules governing real estate investment trusts under the Internal Revenue Code of 1986, as amended (the "Code").

The Company, through a total of four public offerings of common stock, on a best efforts basis, sold a total of 51,642,397 shares of its common

stock at prices ranging from \$10 to \$11 per share. In addition, as of September 30, 2003, the Company had issued 12,267,303 shares through the Company's Distribution Reinvestment Program ("DRP") at prices ranging from \$9.05 to \$10.45 per share and has repurchased a total of 4,819,351 shares through the Company's Share Repurchase Program at prices ranging from \$9.05 to \$9.75 per share, for an aggregate cost of \$44,897,782. As a result, the Company has realized total offering proceeds of \$683,153,205 as of September 30, 2003.

The Company qualified as a real estate investment trust ("REIT") under the Code for federal income tax purposes commencing with the tax year ending December 31, 1995. So long as the Company qualifies for treatment as a REIT, the Company generally will not be subject to federal income tax to the extent it distributes its REIT taxable income to its stockholders. If the Company fails to qualify as a REIT in any taxable year, the Company will be subject to federal income tax on its taxable income at regular corporate tax rates. Even if the Company qualifies for taxation as a REIT, the Company may be subject to certain state and local taxes on its income and property and federal income and excise taxes on its undistributed income.

The Company has elected to be taxed, for federal income tax purposes, as a REIT. This election has important consequences for it requires the Company to satisfy certain tests regarding the nature of the revenues it can generate and the distributions that it pays to stockholders. To ensure that the Company qualifies to be taxed as a REIT, the Company determines, on a quarterly basis, that the gross income, asset and distribution tests imposed by the Internal Revenue Code are met. On an ongoing basis, as due diligence is performed by the Company on potential real estate purchases or temporary investment of uninvested capital, the Company determines that the income from the new assets qualifies for REIT purposes.

The preparation of consolidated financial statements in conformity with GAAP requires management to make estimates and assumptions that affect the reported amounts of assets and liabilities and disclosure of contingent assets and liabilities at the date of the consolidated financial statements and the reported amounts of revenues and expenses during the reporting periods. Actual results could differ from those estimates.

INLAND REAL ESTATE CORPORATION (a Maryland corporation)

Notes to Consolidated Financial Statements (continued)

September 30, 2003 (unaudited)

In the opinion of management, the financial statements contain all the adjustments necessary, which are of a normal recurring nature, to present fairly the financial position and results of operations for the period presented herein. Results of interim periods are not necessarily indicative of results to be expected for the year.

Certain reclassifications were made to the 2002 financial statements to conform to the 2003 presentation.

The Company classifies its investment in securities in one of three categories: trading, available-for-sale or held-to-maturity. Trading securities are bought and held principally for the purpose of selling them in the near term. Held-to-maturity securities are those securities in which the Company has the ability and intent to hold the security until maturity. All securities not included in trading or held-to-maturity are classified as available for sale. Investment in securities at September 30, 2003 consists of preferred and common stock investments in various real estate investment trusts and are classified as available-for-sale securities. Available-for-sale securities are recorded at fair value. Unrealized holding gains and losses on available-for-sale securities are excluded from earnings and reported as a separate component of other comprehensive income until realized. Realized gains and losses from the sale of available-for-sale securities are determined on a specific identification basis. A decline in the market value of any available-for-sale security below cost that is deemed to be other than temporary results in a reduction in the carrying amount to fair value. The impairment is charged to earnings and a new cost basis for the security is established. Dividend income is recognized when received. Sales of investment securities available-for-sale during the nine months ended September 30, 2003 resulted in a gain on sale of \$38,249. This gain is included in other income in the accompanying Consolidated Statements of Operations.

On January 1, 2003, the Company adopted FASB Interpretation No. 45 ("FIN 45") "Guarantor's Accounting and Disclosure Requirements for Guarantees, Including Indirect Guarantees of Indebtedness to Others, an interpretation of FASB Statements No. 5, 57 and 107 and a rescission of FASB Interpretation No. 34." FIN 45 elaborates on the disclosures to be made by a guarantor in its interim and annual financial statements about its obligations under guarantees issued. FIN 45 also clarifies that a guarantor is required to recognize, at inception of a guarantee, a liability for the fair value of the obligation undertaken. The Company recognizes liabilities related to certain guarantees in accordance with FIN 45.

On January 1, 2003, the Company adopted FASB Statement of Financial Accounting Standards No. 148 ("SFAS 148"), "Accounting for Stock-Based Compensation - Transition and Disclosure," an amendment of FASB Statement No. 123, "Accounting for Stock-Based Compensation," to provide alternative methods of transition for a voluntary change to the fair value method of accounting for stock-based employee compensation. In addition, this Statement amends the disclosure requirements of Statement No. 123 to require prominent disclosures in both annual and interim financial statements. Adoption of this standard did not have an impact on our results of operations or financial condition because all stock based compensation is recorded at fair value.

INLAND REAL ESTATE CORPORATION (a Maryland corporation)

Notes to Consolidated Financial Statements (continued)

September 30, 2003 (unaudited)

Depreciation expense is computed using the straight-line method. Buildings and improvements are depreciated based upon estimated useful lives of 30 years for buildings and improvements, 15 years for site improvements and the remaining life of the related lease for tenant improvements.

Acquired above and below market leases are amortized on a straight-line basis over the life of the related leases as an adjustment to rental income. Acquired in place leases are amortized over the average lease term as a component of amortization expense.

The Company allocates the purchase price of each acquired investment property between land, building and improvements, other intangibles (including acquired above market leases, acquired below market leases, customer relationships and acquired in place leases) and any assumed financing that is determined to be above or below market terms. In addition, the Company allocates a portion of the purchase price to the value of customer relationships. The Company uses the information contained in the third party appraisals as the primary basis for allocating the purchase price between land and site improvements. The aggregate value of other intangibles is measured based on the difference between the property valued with existing in place leases adjusted to market rental rates and the property valued as if vacant.

On a quarterly basis, in accordance with Statement of Financial Accounting Standards No. 144, the Company conducts an impairment analysis to ensure that the carrying value of each property does not exceed its estimated fair value. If this were to occur, the Company would be required to record an impairment loss equal to the excess of carrying value over fair value.

(2) Joint Ventures

The accompanying consolidated financial statements of the Company include, in addition to the accounts of the wholly-owned subsidiaries, the accounts of Inland Ryan, LLC and Inland Ryan Cliff Lake, LLC (Inland Ryan and Inland Ryan Cliff Lake are collectively referred to as the "LLCs"). Due to the Company's ability as managing member to directly control these LLCs, they are consolidated with the Company for

financial reporting purposes. The third parties' interests in the LLCs are reflected as minority interest in the accompanying consolidated financial statements. As of September 30, 2003, the Company and the non-managing members have entered into four amendments to the LLC agreement to reflect various transactions with individual members of Inland Ryan, LLC. In aggregate, these amendments had no effect on the Company's and the non-managing members' interest in Inland Ryan, LLC which remains at approximately 78% and 22%, respectively.

INLAND REAL ESTATE CORPORATION (a Maryland corporation)

Notes to Consolidated Financial Statements (continued)

September 30, 2003 (unaudited)

On February 1, 2001, a wholly-owned subsidiary of the Company entered into an LLC agreement with a wholly-owned subsidiary of Tri-Land Properties, Inc. for the acquisition and redevelopment of the Century Consumer Mall in Merrillville, Indiana. The property is located at the southeast corner of the intersection of U.S. Route 30 and Broadway in Merrillville, west of Interstate 65. The property currently has one anchor tenant, a 139,451 square foot Burlington Coat Factory store on the south end of the property. On the north end of the property, there is a vacant 148,420 square foot store, previously occupied by Montgomery Wards, which is currently being marketed to new users. In between was 105,000 square feet of enclosed mall space, which has been demolished, as part of the phased redevelopment of the property. The phased redevelopment also calls for construction of 26,000 square feet of new retail space along Route 30, construction of 30,000 square feet of new retail space on the western portion of the property, and construction of up to 104,700 square feet of new open-air retail space between the existing anchors. The first phase of new construction commenced in January 2003 for an 18,000 square foot retail building fronting U.S. Route 30. This building will be anchored by a 4,800 square foot Panera Bread store pursuant to an executed ten year lease. It is anticipated that completion of construction and lease up of this building will occur by the fourth quarter of 2003. Each partner's initial equity contribution was \$500,000. The Company is a non-managing member of the LLC and does not exercise control therefore, the Company uses the equity method to account for this venture. Under the equity method, the operations of a joint venture are not consolidated with the operations of the Company but instead are reflected as income or loss from the operations of unconsolidated ventures on the Company's Consolidated Statements of Operations. Additionally, the Company's net investment in the joint venture is reflected as an asset on the Consolidated Balance Sheets. A wholly-owned subsidiary of the Company has the right of first refusal to acquire the property after it is redeveloped. As of September 30, 2003, the Company's allocable share of the income and losses of this venture was netted against its initial investment of \$500,000 to net to (\$602,146) on the accompanying Consolidated Balance Sheets. In addition, the Company has committed to lend the LLC up to \$17,800,000. The loan bears interest at an initial rate of 9% per annum, paid monthly on average outstanding balances. The loan matures in five years. As of September 30, 2003, the principal balance of this mortgage receivable was \$8,773,638.

In January 2003, the FASB issued Interpretation No. 46, "Consolidation of Variable Interest Entities," an interpretation of ARB No. 51. This interpretation addresses the consolidation by business enterprises of variable interest entities as defined in the interpretation. The interpretation applies immediately to variable interests in variable interest entities created after January 31, 2003, and to variable interests obtained in variable interest entities after January 31, 2003. The interpretation is to be applied to the enterprise no later than the end of the first period ending after December 15, 2003. The interpretation requires certain disclosures in financial statements issued after January 21, 2003 if it is reasonably possible that the Company will consolidate or disclose information about variable interest entities when the interpretation becomes effective.

As described above, the Company has historically accounted for its investments in joint ventures, where the Company is not the managing member and does not have control, using the equity method of accounting. Management is in the process of analyzing FIN 46 to determine the impact, if any, on the Company's financial statements. The Company's current maximum exposure to loss as a result of its involvement with the joint venture is approximately \$8,200,000, potentially reduced by \$2,500,000, which is guaranteed by Tri-Land Properties, Inc.

INLAND REAL ESTATE CORPORATION (a Maryland corporation)

Notes to Consolidated Financial Statements (continued)

September 30, 2003 (unaudited)

(3) Transactions with Related Parties

The Inland Group, Inc., through affiliates, owns approximately 9.5% of the Company's outstanding common stock. For accounting purposes however, the Company is not directly affiliated with The Inland Group, Inc., or its affiliates, therefore, the expenses paid to these affiliates of The Inland Group, Inc. are classified as expenses to non-affiliates on the Consolidated Statements of Operations. During the three and nine months ended September 30, 2003 and 2002, the Company purchased various administrative services, such as payroll preparation and management, data processing, insurance consultation and placement, investor relations, property tax reduction services and mail processing from or through affiliates of The Inland Group, Inc. The Company pays for these services on an hourly basis. The hourly rate is based on the salary of the individual rendering the services, plus a pro rata allocation of overhead including, but not limited to, employee benefits, rent, materials, fees, taxes and operating expenses incurred by each entity in operating their respective businesses. Computer services were purchased at a contract rate of \$50 per hour. The Company continues to purchase these services from The Inland Group, Inc. affiliates and for the nine months ended September 30, 2003 and 2002, these expenses, totaling \$502,375 and \$418,360, respectively, are included in general and administrative expenses and property operating expenses. Additionally, the Company leases its corporate office space from an affiliate of The Inland Group, Inc. Payments under this lease for the nine months ended September 30, 2003 and 2002 were \$177,249 and \$112,724, respectively, and are also included in general and administrative expenses.

During the nine months ended September 30, 2003 and 2002, the Company purchased legal services from attorneys employed by The Inland Real Estate Group, Inc., a wholly-owned subsidiary of The Inland Group, Inc. The fees for these services are based on costs incurred by The Inland Real Estate Group, Inc. and are currently purchased at \$220 per hour. For the nine months ended September 30, 2003 and 2002, the Company paid \$94,510 and \$166,221, respectively, for these legal services.

An affiliate of The Inland Group, Inc. is the mortgage on the Walgreens property, located in Decatur, Illinois. As of September 30, 2003, the remaining balance of the mortgage was \$636,971. The loan secured by this mortgage bears interest at a rate equal to 7.65% per annum and matures on May 31, 2004. For the nine months ended September 30, 2003 and 2002, the Company paid principal and interest payments totaling \$51,199 each period on this mortgage.

On February 1, 2001, a wholly-owned subsidiary of the Company entered into an LLC agreement with a wholly-owned subsidiary of Tri-Land Properties, Inc. for the acquisition and redevelopment of the Century Consumer Mall in Merrillville, Indiana. Richard Dube, the brother-in-law of Mr. Daniel Goodwin, one of the Company's directors, is the president and a principal owner of Tri-Land. Each partner's initial equity contribution was \$500,000. A wholly-owned subsidiary of the Company has the right of first refusal to acquire the property after it is redeveloped. As of September 30, 2003, the Company's net investment was (\$602,146). In addition, the Company has committed to lend the LLC up to \$17,800,000. The loan bears interest at an initial rate of 9% per annum, paid monthly on average outstanding balances. The loan matures in five years. As of September 30, 2003, the principal balance of this mortgage receivable was \$8,773,638.

In May 2003, the Company completed financing transactions which resulted in the Company incurring additional

indebtedness of \$12,380,000. In connection with obtaining these financings, which are secured by certain of the Company's investment properties, the Company paid a commission for mortgage brokerage services to Cohen Financial in an amount equal to \$61,900 (equivalent to one-half of one percent of the principal amount of the indebtedness). The Company anticipates utilizing the services of Cohen Financial in future financing activities. In each case, the Company anticipates paying Cohen Financial a brokerage fee equal to one-half of one percent. Joel D. Simmons, one of the Company's independent directors, is a limited partner of Cohen Financial.

INLAND REAL ESTATE CORPORATION (a Maryland corporation)

Notes to Consolidated Financial Statements (continued)

September 30, 2003 (unaudited)

In September 2003, the Company completed a financing transaction which resulted in the Company incurring additional indebtedness of \$7,500,000. In connection with obtaining this financing, the Company paid a commission for mortgage brokerage services to Inland Mortgage Corporation, an affiliate of The Inland Group, Inc., in an amount equal to \$15,000 (equivalent to one-fifth of one percent of the principal amount of the indebtedness).

On September 4, 2003, the Company entered into a Put Agreement with Inland Real Estate Investment Corporation, Partnership Ownership Corporation (a wholly owned subsidiary of Inland Real Estate Investment Corporation) and Fleet National Bank. Inland Real Estate Investment Corporation and Partnership Ownership Corporation are both owned or controlled by The Inland Group, Inc. Three of the Company's directors, Messrs. Goodwin, Cosenza and Parks are directors and shareholders of The Inland Group, Inc. Mr. Goodwin owns a controlling interest in The Inland Group, Inc. Inland Real Estate Investment Corporation and Partnership Ownership Corporation collectively own 6,166,358 shares of the Company's common stock which they have pledged to secure draws under a \$35,000,000 line of credit obtained from Fleet National Bank. This credit arrangement has a one year term with a six month extension available to Inland Real Estate Investment Corporation provided certain conditions are met. Under the Put Agreement, Inland Real Estate Investment Corporation paid the Company a premium of \$100,000 in return for its agreement to repurchase a portion of these pledged shares, at a price of \$8.90 per share, from Fleet National Bank if Inland Real Estate Investment Corporation defaults on the line of credit agreement and Fleet National Bank exercises its right under the pledge agreement to obtain ownership of the shares. Although Inland Real Estate Investment Corporation and Partnership Ownership Corporation have pledged all of their shares, the Company is only required to repurchase that number of shares multiplied by \$8.90 needed to satisfy any of Inland Real Estate Corporation's or Partnership Ownership Corporation's obligations, including principal, accrued interest and other costs and expenses under the line of credit agreement. Further, the Company is not required to repurchase more than \$15,000,000 worth of shares during any six month period. The maximum amount the Company is required to repurchase is approximately 4,000,000 shares or \$35,000,000 of stock based on a price of \$8.90 per share. In accordance with FIN 45, the Company has recorded this premium of \$100,000 paid by Inland Real Estate Investment Corporation as a liability related to its obligation to stand ready to perform over its guarantee to acquire shares to satisfy Inland Real Estate Investment Corporation's obligations. The Company will recognize the premium received as income upon the termination date of this agreement. In addition, the Company has classified the potential amount to be redeemed under this agreement as temporary equity in the accompanying Consolidated Balance Sheets. This agreement was approved by the Company's independent directors who, among other things, determined the fairness of the fee paid to

the Company by Inland Real Estate Investment Corporation. In determining that the fee was fair, the independent directors obtained a fairness opinion, the cost of which was paid for by Inland Real Estate Investment Corporation.

(4) Investment Properties

The Company, from time to time, receives payments under master lease agreements covering spaces vacant at the time of acquisition. The payments range from one to two years from the date of acquisition of the property or until the space is leased and the tenants begin paying rent. GAAP requires the Company to treat these payments as a reduction to the purchase price of the investment properties upon receipt of the payment, rather than as rental income. As of September 30, 2003, the Company had five investment properties, Townes Crossing, located in Oswego, Illinois, Forest Lake Marketplace, located in Forest Lake, Minnesota, Shops at Orchard Place, located in Skokie, Illinois, Mankato Heights, located in Mankato, Minnesota and Rochester Marketplace, located in Rochester, Minnesota, subject to master lease agreements. The cumulative amount of such payments was \$7,208,424 and \$6,973,832 through the nine months ended September 30, 2003 and the year ended December 31, 2002, respectively.

INLAND REAL ESTATE CORPORATION (a Maryland corporation)

Notes to Consolidated Financial Statements (continued)

September 30, 2003 (unaudited)


(5) Discontinued Operations

On March 28, 2002, the Company sold, through a qualified tax deferred agent, one of its investment properties, Antioch Plaza, located in Antioch, Illinois, to a third party for \$1,818,344, net of closing costs. In conjunction with this sale, the agent repaid indebtedness secured by the property of \$875,000. The agent held the net proceeds of \$926,000 until July 2002 when the funds were used to partially fund the purchase of an investment property. This sale resulted in a gain on sale of \$533,942, for accounting purposes. For federal and state income tax purposes, the Antioch Plaza sale qualified as part of a tax deferred exchange. As a result, the gain is deferred, for federal income tax purposes, until the replacement property is disposed of in a subsequent taxable transaction.

Results of operations for Antioch Plaza for the nine months ended September 30, 2003 and 2002 were as follows:

Sept 30, 2003

Sept 30, 2002



On June 12, 2002, the Company, through a qualified tax deferred agent, sold one of its investment properties, Shorecrest Plaza, located in Racine, Wisconsin, to a third party for \$6,085,261, net of closing costs. In conjunction with this sale, the agent repaid indebtedness secured by the property of \$2,978,000. The agent held the net proceeds of \$2,877,000 until July 2002 when the funds were used to partially fund the purchase of an investment property. This sale resulted in a gain on sale of \$828,144, for accounting purposes. For federal and state income tax purposes, the Shorecrest Plaza sale qualified as part of a tax deferred exchange. As a result, the gain is deferred, for federal income tax purposes, until the replacement property is disposed of in a subsequent taxable transaction.

Recult	s of c	nerations	for	Shorecrest	Pla7a	for the	nine	months	ended S	eptember 30	2003	and 2002	were as follo	owe.
rcsun	s or c	peranons	101	SHOLCTCST	1 laZa	ioi un		monuis	chucu 5	cpicinoci 30	J, 400J	anu 2002	were as rom	ows.

Sept 30, 2003	
-	
Sept 30, 2002	
Total income	
	\$
	46,635
	340,515
Total expenses	
-	
	<u>295,099</u>
Net income from operations	
	\$
	46,635

45,416

======
======

On August 1, 2002, the Company sold approximately 1/3 of an acre of land at one of its investment properties, Maple Grove Retail, located in Maple Grove, Minnesota, to the city of Maple Grove for \$308,186, net of closing costs. This land was taken by the city to be used to expand a road adjacent to the Company's investment property. The Company does not expect this sale to have any affect on the operations of this investment property. This sale resulted in a gain on sale of \$220,335.

On April 8, 2003, the Company sold a 2,280 square foot free-standing restaurant building, Popeye's, which was part of one of the Company's existing investment properties, Calumet Square, located in Calumet City, Illinois. The Company received sales proceeds of approximately \$340,000, net of closing costs. This sale resulted in a gain on sale of \$2,529.

INLAND REAL ESTATE CORPORATION (a Maryland corporation)

Notes to Consolidated Financial Statements (continued)

September 30, 2003 (unaudited)

Results of operations for Popeye's portion of Calumet Square for the nine months ended September 30, 2003 and 2002 were as follows:

Sept 30, 2003

-

Sept 30, 2002



During the nine months ended September 30, 2003, the Company received an unsolicited offer to purchase, at a price in excess of book value, Zany Brainy, located in Wheaton, Illinois. Accordingly, this asset has been classified as held for sale and depreciation was suspended as of April 1, 2003.

Results of operations for Zany Brainy for the nine months ended September 30, 2003 and 2002 were as follows:

Sept 30, 2003

-

Sept 30, 2002

Total income

\$

109,685

137,423

Total expenses

<u>155,534</u>

-

<u>56,857</u>

Net income (loss) from operations

\$

(45,849)

80,566

=====

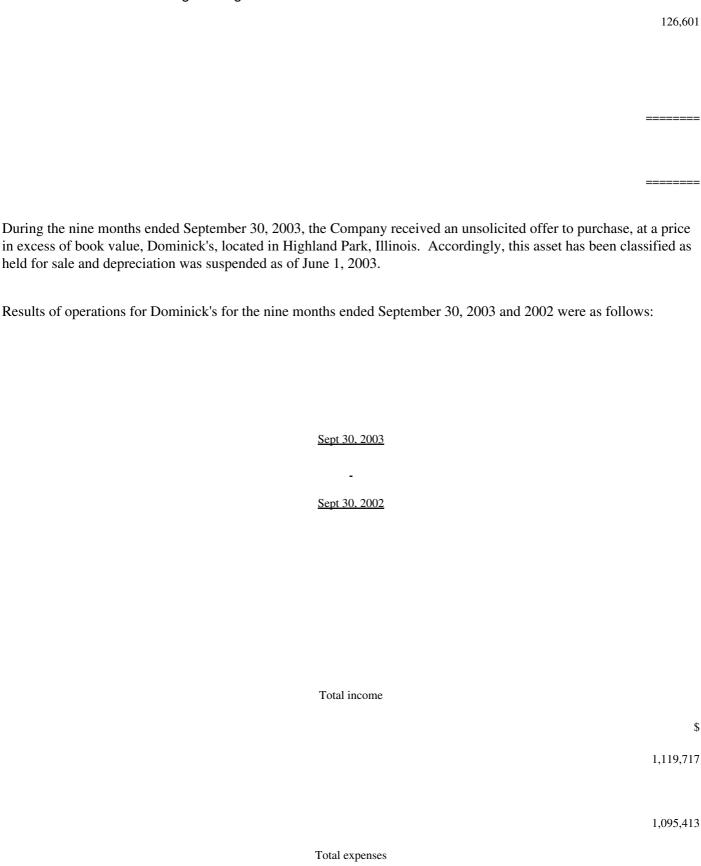
======

During the nine months ended September 30, 2003, the Company received an unsolicited offer to purchase, at a price in excess of book value, Summit of Park Ridge, located in Park Ridge, Illinois. Accordingly, this asset has been classified as held for sale and depreciation was suspended as of May 1, 2003.

Results of operations for Summit of Park Ridge for the nine months ended September 30, 2003 and 2002 were as follows:

Sept 30, 2003	
-	
Sept 30, 2002	
Total income	
	\$
	643,268
	566,494
Total expenses	
	444.962
_	111,702
	439,893
Net income from operations	
	\$

198,306



	<u>514,468</u>
-	643,677
Net income from o	perations
	\$
	605,249
	451,736
	

INLAND REAL ESTATE CORPORATION (a Maryland corporation)

Notes to Consolidated Financial Statements (continued)

September 30, 2003 (unaudited)

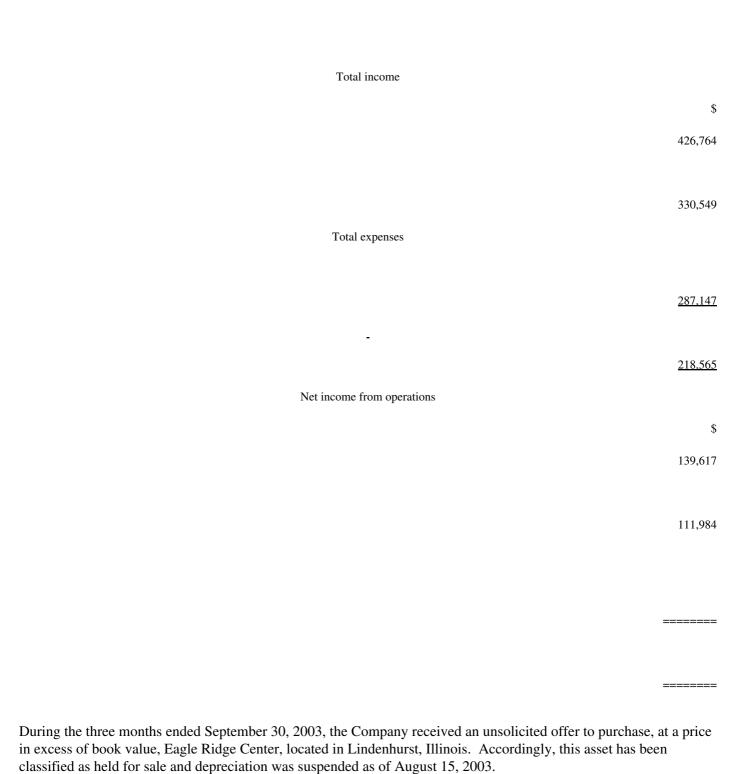
During the three months ended September 30, 2003, the Company received an unsolicited offer to purchase, at a price in excess of book value, Eagle Country Market, located in Roselle, Illinois. Accordingly, this asset has been classified as held for sale and depreciation was suspended as of August 15, 2003.

Results of operations for Eagle Country Market for the nine months ended September 30, 2003 and 2002 were as follows:

Sept 30, 2003

-

Sept 30, 2002



Results of operations for Eagle Ridge Center for the nine months ended September 30, 2003 and 2002 were as follows:

<u>Sept 30, 2003</u>	
<u>Sept 30, 2002</u>	
Total income	
	\$
585,8	389
505,4	460
Total expenses	
408.1	<u>169</u>
- 312.8	878
Net income from operations	<u>, 10</u>
	\$

192,582

177,720

======================================

The Company has received valid offers for the purchase of those properties that are currently being held for sale. If these current offers do not result in the purchase of these properties, the Company will continue to actively market them for sale.
The following assets and liabilities relating to Zany Brainy, Summit of Park Ridge, Dominick's, Eagle Country Market and Eagle Ridge Center were classified as held for sale on the Consolidated Balance Sheet as of September 30, 2003.
INLAND REAL ESTATE CORPORATION (a Maryland corporation)
Notes to Consolidated Financial Statements (continued)
September 30, 2003 (unaudited)
Zany <u>Brainy</u>
Summit of Park Ridge
Dominick's
Eagle Country <u>Market</u>

Eagle Ridge <u>Center</u>

<u>Total</u>

Assets

Accounts and rents receivable, net of provision for doubtful accounts

\$

391

165,243

812,927

213,550

STATE CORP - Form 10-Q	Edgar Filing: INLAND REAL ESTATE (
19,53	
1,211,64	
nd	Land
838,00	
672,00	
072,00	
2 200 00	
3,200,00	
966,66	
866,70	
6,543,36	
ling	Building
1,626,69	
2,749,77	
9,600,16	
1,940,89	
1,940,69	

5,144,821

Accumulated depreciation	21,062,351
	(365,472)
	(569,453)
	(2,314,402)
	(436,399)
	(833,547)
Loan fees, net of accumulated amortization	(4,519,273)
	2,830
	3,274
	13,038
	3,798
	10,381
	33,321

Leasing fees, net of accumulated amortization

	<u>2,04</u> 4

2,044

Total assets held for sale

Edgar Filling. INC. INC. INC. LOTTE COTT. Form To Q	
	2,102,446
	3,022,880
	11,311,726
	2,688,514
	5,207,888
	24,333,454
	======
	======
	======
	======
Liabilities:	

Accounts payable and accrued expenses

\$

874

1,622

-

3,186

827

6,509

Accrued interest

4,973

6,391

Edgar Filing: INLAND REAL ESTATE CORP - Form 10-Q	
	38,453
	3,473
	17,901
	71,191
Accrued real estate taxes	
	29,878
	169,553
	_
	52,953
	32,733
	(36,092)
	(30,092)
	216 202
	216,292
Prepaid rents and unearned income	
	-
	5,678

5,678

Security and other deposits

33,683

_

-

33,683

Mortgage payable

1,245,000

1,600,000

6,400,000

1,450,000

3,000,000

13,695,000

Total liabilities associated with assets held for sale

\$

1,280,725

1,816,927

6,438,453

1,509,612

2,982,636

14,028,353
======
======
======
======

INLAND REAL ESTATE CORPORATION (a Maryland corporation)

Notes to Consolidated Financial Statements (continued)

September 30, 2003 (unaudited)

(6) Operating Leases

Certain tenant leases contain provisions providing for "stepped" rent increases. GAAP requires the Company to record rental income for the period of occupancy using the effective monthly rent, which is the average monthly rent for the entire period of occupancy during the term of the lease. The accompanying consolidated financial statements include increases of \$1,030,642 and \$1,381,902 for the nine months ended September 30, 2003 and 2002, respectively, of rental income for the period of occupancy for which stepped rent increases apply and \$15,541,415 and \$14,510,773 in related accounts and rents receivable as of September 30, 2003 and December 31, 2002, respectively. The Company anticipates collecting these amounts over the terms of the leases as scheduled rent payments are made.

K-Mart, a tenant at three of the Company's investment properties, filed its bankruptcy in January 2002. As of September 30, 2003, two of the stores remained open and one had closed. Of the 109,000 square feet vacated by K-Mart, approximately 45,000 square feet had been re-leased as of September 30, 2003. K-mart completed its bankruptcy reorganization on May 6, 2003. The parent company of Zany Brainy, FAO, Inc. ("Zany Brainy"), a tenant at four of the Company's investment properties, filed its bankruptcy in January 2003. As of the date of this filing,

leases at three of these locations have been rejected. As of September 30, 2003, the Company had re-leased two of the vacant spaces and the third space is being held for sale. Zany Brainy completed its bankruptcy reorganization on April 24, 2003. The parent company of Rainbow Foods, Fleming Companies, Inc., a tenant at five of the Company's investment properties, filed its bankruptcy in April 2003. As of the date of this filing, one store has closed, but the lease has not been rejected. The remaining four stores remain open and their lease obligations have been assumed by Roundy's with approval of the bankruptcy court. Eagle Food Centers, Inc., a tenant at three of the Company's investment properties, filed its bankruptcy in April 2003. As of the date of this filing, two of the stores have been auctioned through the bankruptcy court and acquired by Butera Markets. The third store had been sub-leased to Butera Finer Foods prior to Eagle's bankruptcy filing and will remain open. Paper Warehouse, a tenant at two of the Company's investment properties, filed its bankruptcy in June 2003. As of the date of this filing, both stores are expected to remain open. The K-Mart, Zany Brainy, Rainbow Foods, Eagle Food Center and Paper Warehouse locations account for approximately 1% of the Company's total square footage and approximately 1% of its annual rental income for the nine months ended September 30, 2003, net of spaces that have been re-leased or assumed by new tenants. In conjunction with these bankruptcy filings, the Company has recorded a cumulative amount of approximately \$750,000 as provision for doubtful accounts on the accompanying Consolidated Balance Sheets. The Company does not believe that these bankruptcy filings will cause any of its investment properties to be considered impaired under the requirements of SFAS 144, "Accounting for the Impairment or Disposal of Long-Lived Assets."

(7) Mortgages Receivable

On February 1, 2001, the Company entered into an LLC agreement with Tri-Land Properties, Inc. and committed to lend the LLC up to \$17,800,000 to fund the initial acquisition and subsequent redevelopment of the property commonly referred to as the Century Consumer Mall, located in Merrillville, Indiana and owned by the LLC. Draws on the loan bear interest at a rate of 9% per annum with interest only paid monthly. The loan is secured by the property and matures on January 31, 2006. As of September 30, 2003, the principal balance of this mortgage receivable was \$8,773,638. A wholly-owned subsidiary of the Company has the right of first refusal to acquire the property after it is redeveloped.

INLAND REAL ESTATE CORPORATION (a Maryland corporation)

Notes to Consolidated Financial Statements (continued)

September 30, 2003 (unaudited)

(8) Mortgages Payable

The Company's mortgages payable are secured by certain of its investment properties and consist of the following at September 30, 2003 and December 31, 2002:

Mortgagee

Interest Rate at Sept 30, 2003

Interest Rate at December 31, 2002



Current Monthly Payment

Balance at Sept 30, 2003

Balance at December 31, 2002

Allstate

6.66%

6.66%

10/2003

\$ 17,483 \$ 3,150,000 3,150,000 Allstate (a) 7.21% 7.21% 12/2004 38,453 6,400,000 6,400,000 Allstate 7.00% 7.00% 01/2005 23,917

98

4,100,000

	4,100,000
Allstate	
	7.15%
	7.15%
	7.13%
	01/2005
	18,173
	3,050,000
	3,050,000
Allstate	
	7.00%
	7.00%
	02/2005
	31,946
	5,476,500
	5,476,500
Allstate	5,470,300

6.65% 6.65%05/2005 53,200 9,600,000 9,600,000 Allstate 6.82% 6.82% 08/2005 60,243 10,600,000 10,600,000 Allstate 7.40% 7.40%

09.	0/2005
22	20,687
35,78	37,000
	37,000
Allstate	
7	7.38%
7	7.38%
02	2/2006
13	32,750
21,60	00,000
21,60 Allstate	00,000
5	5.87%
5	5.87%
09.)/2009
2	29,350

	6,000,000
Allstate	6,000,000
Thisace	
	4.65%
	4.65%
	01/2010
	87,188
	22,500,000
Allstate (b)	22,500,000
Answer (b)	
	9.25%
	9.25%
	12/2009
	30,125
	3,908,081
Allstate	3,908,081
Thistate	

4.84% 4.84% 12/2009 47,593 11,800,000 11,800,000 Allstate (c) 4.70% 10/2010 48,488 12,380,000 Archon Financial 4.35% 4.35%


12/2007	
23,885	
6,589,000	
0,362,000	
6,589,000	
ding, Inc.	Bear, Stearns Funding
6.86%	
6.86%	
0.50%	
06/2004	
328,662	
57,450,000	
57,450,000	
57,450,000	
ding, Inc.	Bear, Stearns Funding
6.50%	
6.50%	
09/2006	
73,288	

13,530,0	00
13,530,00 Bear, Stearns Funding, Inc.	00
beat, steams I thing, inc.	
6.03	3%
6.03	3%
07/20	07
68,3	40
13,600,0	00
13,600,0	00
Bear, Stearns Funding, Inc.	
6.60)%
6.60)%
02/20	09
44,0	00
8,000,0	00
8,000,0	00

Berkshire Mortgage (d)

7.79	%
7.79	%
10/200	17
90,2	.5
13,897,07	'8
14,020,57 Column Financial, Inc	'5
7.00	%
7.00	%
11/200)8
145,83	13
25,000,00)0
25,000,00	00
Inland Mortgage Serv. Corp. (d)	
7.65	%





7.25%

7.25%

10/2004

63,488

10,654,300

10,654,300

LaSalle Bank N.A.

7.26%

7.26%

10/2004

56,389

9,450,000

9,450,000

LaSalle Bank N.A. (h)

7.26%

7.26% 12/2004 53,167 8,910,000 8,910,000 LaSalle Bank N.A. 7.36% 7.36% 12/2004 58,376 9,650,000 9,650,000 LaSalle Bank N.A. 7.26% 7.26% 01/2005

58	8,106
9,737	7,620
9,737 LaSalle Bank N.A. (g)	7,620
3	.59%
2	78%
03/	/2005
7	7,078
2,400	0,000
2,400 LaSalle Bank N.A.	0,000
2	2.52%
2	78%
04/	/2005
	(f)

2,467,700

	2,467,700
LaSalle	Bank N.A.
	2.52%
	2 (0)
	2.68%
	06/2005
	(f)
	7.700.000
	5,599,000
	5,599,000
L aCalla	Bank N.A.
Lasane	Dailk N.A.
	2.42%
	3.12%
	11/2005
	11/2003
	(f)
	3,650,000
	3,650,000
LaSalle	Bank N.A.





Eugai Filling. INLAND NEAL ESTATE CONF - FUITI 10-0	J.
	6,200,000
	6,200,000
Laborar Doobless Halding Tree	
Lehman Brothers Holding, Inc.	
	6.36%
	6.36%
	0.30%
	10/2008
	299,026
	277,020
	54,600,000
	54,600,000
	21,000,000
Midland Loan Serv. (d)	
	7.86%
	5 066
	7.86%
	01/2008
	32,054
	32,034
	4,903,812
	4,952,560
2	.,,,,,,,,,,,,,,,,,,,,,,,,,,,,,,,,,,,,,,
Principal Life Insurance	

5.96% 5.96% 12/2008 54,633 11,000,000 11,000,000 Principal Life Insurance 5.25% 5.25% 10/2009 32,375 7,400,000 7,400,000 Principal Life Insurance 8.27%

8.27%

	09/2010
	40,316
	5,850,000
Principal Life Insurance	5,850,000
Timelpai Life insurance	
	5.57%
	5.57%
	10/2012
	47,345
	10,200,000
Woodmen of the World	10,200,000
	6.75%
	6.75%
	06/2008
	26,016

4,625,000

4,625,000

Mortgages Payable

\$

601,891,586

582,282,367

Edgar Filing: INLAND REAL ESTATE CORP - Form 10-Q		
INLAND REAL ESTATE CORPORATION		
(a Maryland corporation)		
Notes to Consolidated Financial Statements		
(continued)		
September 30, 2003 (unaudited)		
(a)		
In conjunction with the potential sale of Dominick's in Highland Park, the Company has classified this amount as liabilities of assets held for sale on the accompanying Consolidated Balance Sheet as of September 30, 2003.		

(b)

The Company received a subsidy at closing totaling approximately \$390,000 from the seller to be used over a period of five years, which together with interest earnings on the initial deposit, will provide a sum that will be drawn down on a monthly basis by the Company to reduce the effective interest rate paid on the loan to 7% per annum. As of September 30, 2003, the funds from the subsidy have been fully used.

(c)

In May 2003, the Company completed financing transactions which resulted in the Company incurring additional indebtedness of \$12,380,000. In connection with obtaining these financings, which are secured by certain of the Company's investment properties, the Company paid a commission for mortgage brokerage services to Cohen Financial in an amount equal to \$61,900 (equivalent to one-half of one percent of the principal amount of the indebtedness). The Company

nticipates utilizing the services of Cohen Financial in future financing activities. In each case, the Company anticipates paying Cohen Financial a brokerage equal to one-half of one percent. Joel D. Simmons, one of the Company's independent directors, is a limited partner of Cohen Financial.
(d)
These loans require payments of principal and interest monthly; all other loans listed are interest only.
(e)
In September 2003, the Company completed a financing transaction which resulted in the Company incurring additional indebtedness of \$7,500,000. In connection with obtaining this financing, the Company paid a commission for mortgage brokerage services to Inland Mortgage Corporation, an affiliate of The Inland Group, Inc., in an amount equal to \$15,000 (equivalent to one-fifth of one percent of the principal amount of the indebtedness).
(f)
Payments on these mortgages are calculated using a floating rate of interest based on LIBOR.
(g)
On April 3, 2003, the Company exercised its option to convert approximately \$10,000,000 of variable rate debt to a market fixed rate at conversion date.
(h)
In conjunction with the potential sale of Eagle Ridge Center, the Company has classified \$3,000,000 as liabilities of assets held for sale on the accompanying Consolidated Balance Sheet as of September 30, 2003.
(i)
(i) conjunction with the potential sale of Zany Brainy and Summit of Park Ridge, the Company has classified \$1,245,000 and 1,600,000, respectively, as liability of assets held for sale on the accompanying Consolidated Balance Sheet as of September 30, 2003.

(j)

In conjunction with the potential sale of Eagle Country Market, the Company has classified \$1,450,000 as liabilities of assets held for sale on the accompanying Consolidated Balance Sheet as of September 30, 2003.

(k)

As part of the purchase of the property securing this loan, the Company assumed the existing mortgage-backed Economic Development Revenue Bonds, Series 1994 issued by the Village of Skokie, Illinois. The interest rate on these bonds floats and is reset weekly by a re-marketing agent. The rate at September 30, 2003 was 1.45%. The bonds are further secured by an Irrevocable Letter of Credit, issued by LaSalle Bank at a fee of 1.25% of the principal amount outstanding, paid annually. In addition, the Company is required to pay a re-marketing fee of .125% per annum of the principal amount outstanding, paid quarterly and a trustee fee of \$500 also paid quarterly.

(9) Line of Credit

On June 28, 2002, the Company entered into a \$100,000,000 unsecured line of credit arrangement with KeyBank N.A. for a period of three years. The funds from this line of credit will be used to purchase additional investment properties. The Company is required to pay interest only on draws under the line at the rate equal to LIBOR plus 375 basis points. The Company is also required to pay, on a quarterly basis, an amount less than 1%, per annum, on the average daily funds remaining under this line. The line of credit requires compliance with certain covenants, such as debt service ratios, minimum net worth requirements, distribution limitations and investment restrictions. As of September 30, 2003, the Company was in compliance with such covenants. In connection with obtaining this line of credit, the Company paid fees in an amount totaling approximately \$1,500,000 (which includes a one and one-half percent commitment fee).

INLAND REAL ESTATE CORPORATION (a Maryland corporation)

Notes to Consolidated Financial Statements (continued)

September 30, 2003 (unaudited)

On May 2, 2003, the Company amended its line of credit agreement with KeyBank N.A. This amendment reduces the interest rate charged on the outstanding balance by 1.25% and extends the maturity to May 2, 2006. In addition, the aggregate commitment of the Company's line was increased by \$50,000,000, to a total of \$150,000,000. In conjunction with this amendment, the Company paid approximately \$750,000 in fees and costs. The outstanding balance on the line of credit was \$125,000,000 as of September 30, 2003 with an average interest rate of 3.667% per annum.

(10) Earnings per Share

Basic earnings per share ("EPS") is computed by dividing net income by the basic weighted average number of common shares outstanding for the period (the "commons shares"). Diluted EPS is computed by dividing net income by the common shares plus shares issuable upon exercise of existing option or other contracts. As of September 30, 2003 and December 31, 2002, options to purchase 31,500 and 27,500 shares of common stock, respectively, at exercise prices ranging from \$9.05 to \$10.45 per share were outstanding. These options were not included in the computation of basic or diluted EPS, as the effect would be immaterial.

As of September 30, 2003, warrants to purchase 140,108 shares of common stock at a price of \$12.00 per share were outstanding, but were not included in the computation of basic or diluted EPS because the warrants exercise price was greater than the market price of common shares, as quoted on the secondary market and, as such, would be anti-dilutive.

As of September 30, 2003, 5,454.45 shares of common stock issued pursuant to employment agreements were outstanding. These shares are excluded from the computation of basic EPS but reflected in diluted EPS by application of the treasury stock method.

On September 4, 2003, the Company entered into a Put Agreement with Inland Real Estate Investment Corporation, Partnership Ownership Corporation (a wholly owned subsidiary of Inland Real Estate Investment Corporation) and Fleet National Bank. Inland Real Estate Investment Corporation and Partnership Ownership Corporation, both affiliates of The Inland Group, Inc., collectively own 6,166,358 shares of the Company's common stock. These shares are included in the computation of basic and diluted EPS and will not effect this computation unless a default by Inland Real Estate Investment Corporation occurs.

The basic weighted average number of common shares outstanding were 64,919,871 and 63,739,999 for the nine months ended September 30, 2003 and 2002, respectively. The diluted weighted average number of common shares outstanding were 64,925,325 and 63,745,453 for the nine months ended September 30, 2003 and 2002, respectively.

INLAND REAL ESTATE CORPORATION (a Maryland corporation)

Notes to Consolidated Financial Statements (continued)

September 30, 2003 (unaudited)

(11) Deferred Stock Compensation

The Company has agreed to issue common stock to certain officers of the Company pursuant to employment agreements entered into with these officers. These agreements became effective January 1, 2002.

As of September 30, 2003, an aggregate of 5,454.45 shares of the Company's common stock, issued at a value of \$11.00 per share, comprising an aggregate value of \$60,000, were issued pursuant to these agreements. For purposes of determining the fair value, the Company has used the offering price of \$11.00 per share, which is the last price at which shares were issued in a public offering, excluding shares issued through the Company's DRP. Under each of the employment agreements each officer vests an equal portion of shares over a five-year vesting period beginning January 1, 2003. Compensation cost of \$12,000 was recorded in connection with the issuance of these shares for the nine months

ended September 30, 2003.

The officers may also receive additional restricted shares of the Company's common stock, which are also subject to a five-year vesting period. The number of these shares is to be determined based upon the future performance of the Company beginning January 1, 2003. No additional shares were issued for the nine months ended September 30, 2003.

(12) Segment Reporting

The Company owns and acquires "Neighborhood Retail Center" and "Community Centers" located primarily within an approximate 400-mile radius of its headquarters in Oak Brook, Illinois, as well as, single-user properties located throughout the United States. The Company currently owns investment properties within the States of Florida, Illinois, Indiana, Michigan, Minnesota, Missouri, Ohio, Tennessee and Wisconsin. These properties are typically anchored by grocery and drug stores complemented with additional stores providing a wide range of other goods and services.

The Company assesses and measures operating results on an individual property basis for each of its investment properties based on property net operating income. Since all of the Company's investment properties exhibit highly similar economic characteristics, generally have tenants that offer products catering to the day-to-day living needs of individuals, and offer similar degrees of risk and opportunities for growth, the shopping centers have been aggregated and reported as one operating segment.

The property net operating income is summarized in the following table for the nine months ended September 30, 2003 and 2002, along with reconciliation to income from operations. Net investment properties and total assets are also presented as of September 30, 2003 and 2002:

INLAND REAL ESTATE CORPORATION (a Maryland corporation)

Notes to Consolidated Financial Statements (continued)

September 30, 2003 (unaudited)

Nine months ended Sept 30, 2003

Nine months ended Sept 30, 2002

Total rental and additional rental income	
	\$
128,871,3	47
107.824.3	02
Total property operating expenses	02
(39.086.68	<u>7)</u>
(22,400.77	-
(32,490,77)	<u>U)</u>
Property net operating income	
89,784,6	60

75,335,512



825,025

	960,079
Other income	
	383,657
	363,637
	357,059
Other expenses:	
Professional services	
	(349,770)
	(303,100)
General and administrative	



Income from operations	
\$	
30,460,263	
27,858,096	
=======================================	
Net investment properties	
\$	
1,111,622,460	
990,318,348	

=======================================
Total assets
\$
1,246,930,417
1,086,559,556
=======================================
=======================================

INLAND REAL ESTATE CORPORATION (a Maryland corporation)

Notes to Consolidated Financial Statements (continued)

September 30, 2003 (unaudited)

(13) Commitments and Contingencies

The Company is subject, from time to time, to various legal proceedings and claims that arise in the ordinary course of business. These matters are generally covered by insurance. While the resolution of these matters cannot be predicted with certainty, management believes, based on currently available information, that the final outcome of such matters will not have a material adverse effect on the financial statements of the Company.

Three of the Company's investment properties are located in tax increment financing districts. The Company has agreed to fund any shortfalls in the Tax Increment generated in these districts. At September 30, 2003, the Company does not believe any monies will be due.

(14) Subsequent Events

On October 16, 2003, the Company purchased a property from an unaffiliated third party for \$16,000,000. The purchase price was funded using cash and cash equivalents. The property is located in Mishawaka, Indiana and contains 136,422 square feet of leasable space. Its major tenants are Marshall's and PetCo.

On October 17, 2003, the Company paid a distribution of \$5,043,406 to Stockholders of record as of September 1, 2003.

Item 2. Management's Discussion and Analysis of Financial Condition and Results of Operations

Certain statements in this "Management's Discussion and Analysis of Financial Condition and Results of Operations" and elsewhere in this quarterly report on Form 10-Q constitute "forward-looking statements" within the meaning of the Federal Private Securities Litigation Reform Act of 1995. These forward-looking statements involve known and unknown risks, uncertainties and other factors which may cause our actual results, performance or achievements to be materially different from any future results, performance or achievements expressed or implied by these forward-looking statements. Examples of factors which could affect our performance are set forth in our annual report on Form 10-K for the year ended December 31, 2002, as filed with the Securities and Exchange Commission on March 27, 2003 under the heading "Investment Considerations."

This section provides a narrative discussion of our Consolidated Balance Sheet as of September 30, 2003 and compares it to the Consolidated Balance Sheet as of December 31, 2002 as well as our Consolidated Statements of Operations for the three and nine months ended September 30, 2003 and 2002 and our Consolidated Statements of Cash Flows for the nine months ended September 30, 2003 and 2002, respectively. First, we discuss the critical accounting policies that impact the treatment, for financial statement purposes, of certain items such as how we value our investment properties, recognize rental income and depreciate our assets. Next, we discuss the Consolidated Balance Sheets and Consolidated Statements of Cash Flows and how the changes in balance sheet and cash flow items from period to period impact our liquidity and capital resources. Third, we discuss results of operations, including changes in funds from operations from period to period and discuss the impact that inflation may have on our results.

We have elected to be taxed, for federal income tax purposes, as a real estate investment trust ("REIT"). This election has important consequences for it requires us to satisfy certain tests regarding the nature of the revenues we can generate and the distributions that we pay to our stockholders. To ensure that we qualify to be taxed as a REIT, we determine, on a quarterly basis, that the gross income, asset and distribution tests imposed by the Internal Revenue Code are satisfied. We also perform due diligence on potential real estate purchases or temporary investment of uninvested capital, to determine that the income from the new assets would qualify for REIT purposes.

We have qualified to be taxed as a REIT since the year ending December 31, 1995. As such, we generally will not be subject to federal income tax to the extent we satisfy the distribution requirements. If we fail to qualify as a REIT in any taxable year, our income will be subject to federal income tax at regular corporate tax rates. Even if we qualify for taxation as a REIT, our income may be subject to certain state and local taxes and property and federal income and excise taxes on our undistributed income.

Critical Accounting Policies

On December 12, 2001, the Securities and Exchange Commission issued Financial Reporting Release ("FRR") No. 60 "Cautionary Advice Regarding Disclosure About Critical Accounting Policies." A critical accounting policy is one that would materially effect our operations or financial condition, and requires management to make estimates or judgements in certain circumstances. We believe that our most critical accounting policies relate to how we value our investment properties and determine whether assets are held for sale, recognize rental income and lease termination income, our cost capitalization and depreciation policies and consolidation/equity accounting policies. These judgements often result from the need to make estimates about the effect of matters that are inherently uncertain. The purpose of the FRR is to provide

stockholders with an understanding of how management forms these policies. Critical accounting policies discussed in this section are not to be confused with accounting principles and methods disclosed in accordance with accounting principles generally accepted in the United States of America ("GAAP"). GAAP requires information in financial statements about accounting principles, methods used and disclosures pertaining to significant estimates. The following disclosure discusses judgements known to management pertaining to trends, events or uncertainties known which were taken into consideration upon the application of those policies and the likelihood that materially different amounts would be reported upon taking into consideration different conditions and assumptions.

Valuation and Allocation of Investment Properties. On a quarterly basis, in accordance with Statement of Financial Accounting Standards No. 144, we conduct an impairment analysis to ensure that the carrying value of each property does not exceed its estimated fair value. If this were to occur, we would be required to record an impairment loss equal to the excess of carrying value over fair value.

In determining the value of an investment property and whether the property is impaired, management considers several factors such as projected rental and vacancy rates, property operating expenses, capital expenditures and interest rates. The capitalization rate used to determine property valuation is based on the market in which the property is located, length of leases, tenant financial strength, the economy in general, demographics, environment, property location, visibility, age, physical condition and investor return requirements among others. Additionally, we obtain an appraisal prepared by a third party at the time we purchase the investment property. All of the aforementioned factors are considered by management in determining the value of any particular property. The value of any particular property is sensitive to the actual results of any of these uncertain factors, either individually or taken as a whole. Should the actual results differ from management's judgment, the valuation could be negatively or positively affected.

We allocate the purchase price of each acquired investment property between land, building and site improvements, other intangibles (including acquired above market leases, acquired below market leases, customer relationships and acquired in place leases) and any assumed financing that is determined to be above or below market terms. The allocation of the purchase price is an area that requires complex judgments and significant estimates. The value allocated to land as opposed to building affects the amount of depreciation expense we record. If more value is attributed to land, depreciation expense would be lower than if more value is attributed to building. We use the information contained in the third party appraisals as the primary basis for allocating the purchase price between land, building and site improvements. We determine whether any financing assumed is above or below market based upon comparison to similar financing terms for similar investment properties.

The aggregate value of other intangibles is measured based on the difference between the property valued with existing in place leases adjusted to contractual rental rates and the property valued as if vacant. We utilize independent appraisals or management's estimates to determine the respective as if vacant property values. Factors considered by management in our analysis of determining the as if vacant property value include an estimate of carrying costs during the expected lease-up periods considering current market conditions, and costs to execute similar leases and the risk adjusted cost of capital. In estimating carrying costs, management includes real estate taxes, insurance and other operating expenses and estimates of lost rentals at market rates during the expected lease-up periods, up to 24 months. Management also estimates costs to execute similar leases including leasing commissions, legal and other related expenses.

We allocate the difference between the purchase price of the property and the as if vacant value first to acquired above and below market leases. We evaluate each acquired lease based upon current market rates at the acquisition date and consider various factors including geographic location, size and location of leased space within the investment property, tenant profile and the credit risk of the tenant in determining whether the acquired lease is above or below market. After an acquired lease is determined to be above or below market, we allocate a portion of the purchase price to the acquired above or below market lease based upon the present value of the difference between the contractual lease rate and the estimated market rate. The determination of the discount rate used in the present value calculation is based upon a rate for each individual lease and primarily based upon the credit worthiness of each individual tenant. The value of the acquired above and below market leases is amortized over the life of the related leases as an adjustment to rental income.

We then allocate the remaining difference to the value of acquired in place leases and customer relationships based on management's evaluation of specific leases and our overall relationship with the respective tenants. The value of the acquired in place lease is amortized over the average lease term to amortization expense. As of September 30, 2003, we had not allocated any amounts to customer relationships because of the customer relationships that we already have with significant tenants at the properties we acquire.

The valuation and possible subsequent impairment of investment properties is a significant estimate that can and does change based on management's continuous process of analyzing each property.

We review all expenditures and capitalize any item exceeding \$5,000 deemed to be an upgrade or a tenant improvement. If we capitalize more expenditures, current depreciation expense would be higher, however, total current expenses would be lower. Depreciation expense is computed using the straight-line method. Buildings and improvements are depreciated based upon estimated useful lives of 30 years for buildings and improvements, 15 years for site improvements and the remaining life of the related lease for tenant improvements.

Assets Held for Sale. When determining whether to hold an asset for sale, we consider the following criteria, whether; (i) Management has committed to a plan to sell the asset; (ii) the asset is available for immediate sale, in its present condition; (iii) we have initiated a program to locate a buyer; (iv) we believe that the sale of the asset is probable; (v) we are actively marketing the asset for sale at a price that is reasonable in relation to its current value; and (vi) actions required for us to complete the plan indicate that it is unlikely that any significant changes will be made to the plan.

When all of the above criteria are met, we hold the asset for sale. On the day that these criteria are met, we suspend depreciation on the assets held for sale. The assets and liabilities associated with those assets that are held for sale are classified separately on the Consolidated Balance Sheets for the most recent reporting period. Additionally, the operations for the periods presented are classified on the Consolidated Statements of Operations as discontinued operations for all periods presented.

Once a property is held for sale, we are committed to selling the property. If the current offers do not result in the sale of these properties, the Company generally will continue to actively market them for sale.

Recognition of Rental Income. Under GAAP, we are required to recognize rental income based on the effective monthly rent for each lease. The effective monthly rent is equal to the average monthly rent during the term of the lease, not the stated rent for any particular month. The process, known as "straight-lining" rent generally has the effect of increasing rental revenues during the early phases of a lease and decreasing rental revenues in the latter phases of a lease. Due to the impact of "straight-lining," rental income exceeded the cash collected for such rent by \$1,030,642 and \$1,381,902 for the nine months ended September 30, 2003 and 2002, respectively. If rental income calculated on a straight-line basis exceeds the cash rent due under the lease, the difference is recorded as an increase in deferred rent receivable and included as a component of rental income in the accompanying Consolidated Statements of Operations. If the cash rent due under the lease exceeds rental income calculated on a straight-line basis, the difference is recorded as a decrease in deferred rent receivable and is also included as a component of rental income in the accompanying Consolidated Statements of Operations. In accordance with Staff Accounting Bulletin 101, we defer recognition of contingent rental income, such as percentage/excess rent, until the specified target that triggers the contingent rental income is achieved. We periodically review the collectability of outstanding receivables. Management reviews all tenants with balances due for a period greater than ninety days. Allowances are taken for those balances which we deem to be uncollectible. An allowance is also recorded for tenants with outstanding balances due for a period less than ninety days but that we believe are potentially uncollectable.

Recognition of Lease Termination Income. We accrue lease termination income if there is a signed termination agreement, all of the conditions of the agreement have been met and the tenant is no longer occupying the property.

Consolidation/Equity Accounting Policies. We consolidate the operations of a joint venture when we are the managing member, since we are then able to control the joint venture. A third party's interest in a joint venture controlled by us is reflected as minority interest in our consolidated financial statements. In instances where we are not the managing member and do not control the joint venture, we use the equity

method of accounting. Under the equity method, the operations of a joint venture are not consolidated with our operations but instead are reflected as income or loss from the operations of unconsolidated ventures on our Consolidated Statements of Operations. Additionally, our net investment in the joint venture is reflected as an asset on the Consolidated Balance Sheets.

Liquidity and Capital Resources

This section describes our balance sheet and discusses our liquidity and capital commitments. Our most liquid asset is our cash and cash equivalents which consists of cash and short-term investments. Cash and cash equivalents at September 30, 2003 and December 31, 2002 were \$27,606,173 and \$21,433,995, respectively. Income generated from our investment properties is the primary source from which we generate cash. Other sources of cash include amounts raised from the sale of securities under our dividend reinvestment program ("DRP"), our draws on the line of credit with KeyBank and proceeds from financings secured by our investment properties. The increase in our cash from December 31, 2002 to September 30, 2003, described in more detail below, results from receiving approximately \$55,600,000 from operations, while using approximately \$74,800,000 in investing activities and receiving approximately \$25,400,000 in financing activities.

As of September 30, 2003, we owned interests in 139 investment properties including fourteen unencumbered by any indebtedness. We generally limit our indebtedness to approximately fifty- percent (50%) of the original purchase price of the investment properties in the aggregate. The remaining fourteen unencumbered investment properties have an aggregate purchase price of approximately \$87,000,000 and would therefore yield approximately \$44,000,000 in additional cash from financing, using this standard. These 139 investment properties, in the aggregate, are currently generating sufficient cash flow to pay our operating expenses, debt service requirements and distributions equal to \$.94 per share on an annualized basis.

On September 4, 2003, we entered into a Put Agreement with Inland Real Estate Investment Corporation, Partnership Ownership Corporation (a wholly owned subsidiary of Inland Real Estate Investment Corporation) and Fleet National Bank. Inland Real Estate Investment Corporation and Partnership Ownership Corporation are both owned or controlled by The Inland Group, Inc. Three of our directors, Messrs. Goodwin, Cosenza and Parks are directors and shareholders of The Inland Group, Inc. Mr. Goodwin owns a controlling interest in The Inland Group, Inc. Inland Real Estate Investment Corporation and Partnership Ownership Corporation collectively own 6,166,358 shares of our common stock which they have pledged to secure draws under a \$35,000,000 line of credit obtained from Fleet National Bank. This credit arrangement has a one year term with a six month extension available to Inland Real Estate Investment Corporation provided certain conditions are met. Under the Put Agreement, Inland Real Estate Investment Corporation paid us a premium of \$100,000 in return for our agreement to repurchase a portion of these pledged shares, at a price of \$8.90 per share, from Fleet National Bank if Inland Real Estate Investment Corporation defaults on the line of credit agreement and Fleet National Bank exercises its right under the pledge agreement to obtain ownership of the shares. Although Inland Real Estate Investment Corporation and Partnership Ownership Corporation have pledged all of their shares, we are only required to repurchase that number of shares multiplied by \$8.90 needed to satisfy any of Inland Real Estate Corporation's or Partnership Ownership Corporation's obligations, including principal, accrued interest and other costs and expenses under the line of credit agreement. Further, we are not required to repurchase more than \$15,000,000 worth of shares during any six month period. The maximum amount we are required to repurchase is approximately 4,000,000 shares or \$35,000,000 of stock based on a price of \$8.90 per share. In accordance with FIN 45, we have recorded this premium of \$100,000 paid by Inland Real Estate Investment Corporation as a liability related to our obligation to stand ready to perform over our guarantee to acquire shares to satisfy Inland Real Estate Investment Corporation's obligations. We will recognize the premium received as income upon the termination date of this agreement. In addition, we have classified the potential amount to be redeemed under this agreement as temporary equity in the accompanying Consolidated Balance Sheets. This agreement was approved by our independent directors who, among other things, determined the fairness of the fee paid us by Inland Real Estate Investment Corporation. In determining that the fee was fair, the independent directors obtained a fairness opinion, the cost of which was paid for by Inland Real Estate Investment Corporation.

Cash Flows from Operating Activities

Net cash provided by operating activities increased from \$50,817,043 for the nine months ended September 30, 2002 to \$55,559,983 for the nine months ended September 30, 2003. In the following discussion, the accrual amounts that are included in our Consolidated Balance Sheets and

Consolidated Statement of Operations have been adjusted to cash amounts in order to accurately describe the changes in our cash flows from operating activities. This increase is due primarily to an increase in rental income and additional rental income of approximately \$21,500,000. Conversely, there was an increase of approximately \$11,900,000 in property operating expenses. This net increase is primarily due to thirteen additional properties purchased between the nine months ended September 30, 2002 and September 30, 2003. This increase is also due to a decrease in restricted cash related to real estate tax escrows held in accordance with the respective loan agreements, of approximately \$1,800,000. Real estate tax escrows increased approximately \$1,300,000 for the nine months ended September 30, 2002, as compared to a decrease of approximately \$540,000 for the nine months ended September 30, 2003. A decrease in restricted cash results in an increase in cash flows from operating activities. This increase is partially offset by a decrease in lease termination income of approximately \$90,000. We received lease termination income for three tenants totaling approximately \$370,000 for the nine months ended September 30, 2003, as compared to approximately \$460,000 for one tenant for the nine months ended September 30, 2002. This increase is also partially offset by a decrease in interest and dividend income of approximately \$1,100,000 and an increase in cash paid for interest of approximately \$4,600,000. Cash and cash equivalents generating interest income were approximately \$32,000,000 at September 30, 2002 as opposed to approximately \$28,000,000 at September 30, 2003. We were also collecting interest income on a loan secured by Thatcher Woods Shopping Center for the nine months ended September 30, 2002. We exercised our option to purchase Thatcher Woods Shopping Center on April 25, 2002. The increase in interest expense is due to the increase in mortgages payable from approximately \$540,000,000 at September 30, 2002 to approximately \$590,000,000 at September 30, 2003. This increase is also due to an increase in draws of \$100,000,000 on the line of credit with KeyBank N.A. We have drawn \$125,000,000 of the total \$150,000,000 available under this line of credit. The increase is further offset by an increase in general and administrative expenses of approximately \$800,000. This increase in expense is due primarily to an increase in salary and health insurance expenses of approximately \$340,000. This increase is a result of increases in staff, as well as annual increases in salaries. Office rents increased approximately \$70,000 and office supplies increased approximately \$40,000 due to the expansion of the office space to accommodate the growth of our staff. Cash paid for insurance costs related to directors & officers insurance increased by approximately \$40,000. For the nine months ended September 30, 2003, we paid approximately \$110,000 to implement a telephonic proxy voting system. In addition to the above expenses, we have experienced some increased costs associated with implementing new rules and regulations imposed by the various entities governing our financial statements. These costs include additional training and seminars, as well as increases in accounting and legal fees.

Cash Flows from Investing Activities

We used \$74,774,151 in net cash for investing activities for the nine months ended September 30, 2003 as compared to \$61,230,807 for the nine months ended September 30, 2002. On April 25, 2002, we received a payoff of the mortgage receivable due to our purchase of Thatcher Woods Shopping Center. The increase in net cash used for the nine months ended September 30, 2003 as compared to the nine months ended September 30, 2002 was partially due to the payoff of the mortgages receivable due to our purchase of Thatcher Woods Shopping Center on April 25, 2002. Additionally, we used approximately \$11,000,000 for tenant improvements and additions to our investment properties during the nine months ended September 30, 2003, as compared to approximately \$5,200,000 during the nine months ended September 30, 2002. The increase in cash used consists of approximately \$4,000,000 spent on properties purchased during 2002 and 2003 and approximately \$2,000,000 on our existing properties. This increase in cash used was also due to a decrease in cash received for the sale of investment properties. During the nine months ended September 30, 2002, we sold two investment properties for approximately \$8,200,000. During the nine months ended September 30, 2003, we sold a free standing restaurant building, Popeye's, which was part of Calumet Square as well as a piece of vacant land at Townes Crossing for approximately \$500,000. The net cash used in investing activities decreased as a result of using approximately \$78,000,000 during the nine months ended September 30, 2002 for the purchase of additional investment properties, as compared to approximately \$62,000,000 for the nine months ended September 30, 2003.

Cash Flows from Financing Activities

Net cash provided by financing activities increased from \$12,848,886 for the nine months ended September 30, 2002 to \$25,386,346 for the nine months ended September 30, 2003. The increase in cash provided is primarily due to receiving approximately \$45,000,000 of proceeds from our unsecured line of credit during the nine months ended September 30, 2003 as compared to approximately \$25,000,000 during the nine months ended September 30, 2002. Partially offsetting this increase was a decrease of approximately \$11,700,000 in loan proceeds. During the nine months ended September 30, 2002, we paid off debt totaling approximately \$3,900,000. We did not pay off debt during the nine months ended September 30, 2003. Additionally, we paid approximately \$47,000,000 in distributions for the nine months ended September 30, 2003. as compared to approximately \$46,000,000 in distributions for the nine months ended September 30, 2002.

Results of Operations

This section describes our results of operations for the three and nine months ended September 30, 2003 and 2002. At September 30, 2003, we owned 31 single-user retail properties, 85 Neighborhood Retail Centers and 23 Community Centers. We generate almost all of our net operating income from property operations. In order to evaluate our overall portfolio, management analyzes the operating performance of properties that we have owned and operated for the same nine month periods during each year. A total of 114 of our investment properties, or "same store" properties, comprising approximately 9.3 million square feet, satisfied this criterion during the periods presented below. The remaining twenty-five investment properties, those that have been acquired, sold or held for sale during the nine months ended September 30, 2003 and 2002 are presented as "other investment properties" in the table below. The "same store" investment properties represent approximately 80% of the square footage of our portfolio at September 30, 2003. This analysis allows management to monitor the operations of our existing properties for comparable periods to measure the performance of our current portfolio. Additionally, we are able to determine the effects of our new acquisitions on net income. Through re-tenanting and scheduled rent increases received from existing tenants, we anticipate growth in total net operating income of approximately 2%-3% in 2004. In addition to "same store" income growth, we anticipate an increase in total net operating income from continued acquisition activity in 2004. Twelve leases with base rent in excess of \$100,000 annually, representing a cumulative base rent amount of approximately \$2,200,000, are scheduled to expire in 2004. We anticipate eight of these twelve leases will renew in 2004 at increase base rental rates. We project re-tenanting of the remaining four spaces within a twelve to twenty-four month period.

Net income for the nine months ended September 30, 2003 was \$31,017,062 as compared to \$29,748,490 for the nine months ended September 30, 2002. Net income per share, basic and diluted, was \$.48 for the nine months ended September 30, 2003, as compared to \$.47 for the nine months ended September 30, 2002 (based on basic weighted average common shares outstanding of 64,919,871 and 63,739,999, respectively and diluted weighted average common shares outstanding of 64,925,324 and 63,745,453, respectively). The changes in net income are described in more detail below.

The following table presents the operating results, broken out between "same store" and "other investment properties," prior to interest, depreciation, amortization and bad debt expense for the nine months ended September 30, 2003 and 2002 along with a reconciliation to income from operations, in accordance with GAAP.

Nine months ended Sept 30, 2003

Nine months ended Sept 30, 2002

Rental and additional rental income:

"Same store" investment properties (114 properties, approximately 9.3 million square feet) \$ 105,185,157 104,876,620 Other investment properties 23,686,190 2,949,662 Total rental and additional rental income \$ 128,871,347 107,826,282 Property operating expenses:

"Same store" investment properties (excluding bad debt, interest, depreciation and amortization)	
depreciation and amortization)	
	\$
	32,572,455
	21.014.121
	31,814,121
Other investment properties	
	<u>6,514,232</u>
	<u> </u>
	-
	<u>676,649</u>
Total property operating expenses	
Total property operating expenses	
	\$
	39,086,687
	22 400 550
	32,490,770
	==========
	=========

Net operating income (rental and additional rental income less property operating expenses):

"Same store" investment properties	
	\$
	72,612,702
	73,062,499
Other investment properties	
	<u>17,171,958</u>
	-
	<u>2,273,013</u>
m . l	
Total net operating income	
	\$
	89,784,660
	75 225 512
	75,335,512

	=========
Other income:	
Other income:	
Lease termination income	
	369,819
	309,619
	(10.001
	618,981
Interest and dividend income	
	1,118,685
	, -,
	2,125,598
	2,123,396
Other income	
	383,657
	357,059
	,
Other expenses:	

Professional services

349,7	70
303,10	00
and administrative expenses	

General and administrative expenses	303,100
	3,912,357
Bad debt expense	3,183,485
	1,401,721
Interest expense	2,025,630

	3,912,357
Bad debt expense	3,183,485
	1,401,721
Interest expense	2,025,630
	29,550,658
Depreciation and amortization	24,236,039
	25,958,820

20,795,248 Acquisition cost expenses 23,232 35,552 Income from operations \$ 30,460,263 27,858,096

On a "same store" basis, (comparing the results of operations of the investment properties owned during the nine months ended September 30, 2003 with the results of the same investment properties owned during the nine months ended September 30, 2002), property net operating income decreased by approximately \$430,000 with total revenues increasing by approximately \$330,000 and total property operating expenses increasing by approximately \$760,000. Total rental and additional rental income for the nine months ended September 30, 2003 was \$128,871,347, as compared to \$107,826,282 for the nine months ended September 30, 2002. The primary reason for this increase was an increase of approximately \$20,700,000 in rental and additional rental income received on the properties purchased during 2002 and 2003. Essentially all of our rental income is derived from fixed rental income charged to each tenant. Less than one-percent of our total rental and additional rental income was derived from the collection of percentage rent. The increase in "same store" income is partially due to the re-tenanting of space during 2002 and 2003. This increase is offset by vacancies in these "same store" investment properties. The increase in vacancies was primarily due to the bankruptcy of certain national tenants, most notably, K-Mart in January 2002, Zany Brainy in January 2003, Eagle Food Centers in April 2003 and Rainbow Foods in April 2003, and their subsequent rejection of certain leases at several sites.

K-Mart, a tenant at three of our investment properties, filed its bankruptcy in January 2002. As of September 30, 2003, two of the stores remained open and one had closed. Of the 109,000 square feet vacated by K-Mart, approximately 45,000 square feet had been re-leased as of September 30, 2003. K-mart completed its bankruptcy reorganization on May 6, 2003. The parent company of Zany Brainy, FAO, Inc. ("Zany Brainy"), a tenant at four of our investment properties, filed its bankruptcy in January 2003. As of the date of this filing, leases at three of these locations have been rejected. As of September 30, 2003, we had re-leased two of the vacant spaces and the third space is being held for sale. Zany Brainy completed its bankruptcy reorganization on April 24, 2003. The parent company of Rainbow Foods, Fleming Companies, Inc., a tenant at five of our investment properties, filed its bankruptcy in April 2003. As of the date of this filing, one store has closed, and the lease has been rejected. The remaining four stores remain open and their lease obligations have been assumed by Roundy's with approval of the bankruptcy court. Eagle Food Centers, Inc., a tenant at three of our investment properties, filed its bankruptcy in April 2003. As of the date of this filing, two of the stores have been auctioned through the bankruptcy court and acquired by Butera Markets. The third store had been sub-leased to Butera Finer Foods prior to Eagle's bankruptcy filing and will remain open. Paper Warehouse, a tenant at two of our investment properties, filed its bankruptcy in June 2003. As of the date of this filing, both stores are expected to remain open. The K-Mart, Zany Brainy, Rainbow Foods, Eagle Food Store and Paper Warehouse locations account for approximately 1% of our total square footage and approximately 1% of our annual rental income for the nine months ended September 30, 2003, net of spaces that have been re-leased or assumed by new tenants. In conjunction with these bankruptcy filings we have recorded a cumulative amount of approximately \$750,000 as provision for doubtful accounts on the accompanying Consolidated Balance Sheets. We do not believe that these bankruptcy filings will cause any of our investment properties to be considered impaired under the requirements of SFAS 144, "Accounting for the Impairment or Disposal of Long-Lived Assets."

We earn interest income on the investment of cash and cash equivalents in short-term instruments pending investment in real estate, as well as, on our mortgage receivable. Interest income decreased for the three and nine months ended September 30, 2003, as compared to the three and nine months ended September 30, 2002 for the mortgage receivable for Thatcher Woods Shopping Center. This receivable was paid during the second quarter of 2002 when we exercised our option to purchase Thatcher Woods Shopping Center on April 25, 2002. This decrease is also due to a decrease in the cash and cash equivalents held in short term investments.

General and administrative expenses increased approximately \$740,000 for the nine months ended September 30, 2003 as compared to the nine months ended September 30, 2002. This increase is due primarily to an increase of approximately \$350,000 in salary and health insurance expenses as a result of additional staff, as well as annual salary increases. An increase in staff was necessary to manage the existing growth of our portfolio due to several new acquisitions during 2002 and the nine months ended September 30, 2003. Additional staffing may be required to manage future acquisitions. We expanded our office space to accommodate the growth of our staff and as a result, office rents and supplies increased approximately \$70,000 and \$40,000, respectively. Additionally, we paid approximately \$110,000 to implement a telephonic proxy voting system.

Bad debt expense decreased for the three and nine months ended September 30, 2003 as compared to the three and nine months ended September 30, 2002. During the nine months ended September 30, 2002, we adjusted our provision for doubtful accounts to allow for specifically identified tenants, mainly those who had filed bankruptcy, whose balances were determined to be potentially uncollectible. Management has analyzed the provision for doubtful accounts at September 30, 2003 and had determined that the amount provided for in the previous period is still appropriate for the current period and therefore did not need significant adjustment.

Total property operating expenses for the three and nine months ended September 30, 2003 increased compared to the three and nine months ended September 30, 2002. The primary reason for this increase was an increase of approximately \$5,800,000 in property operating expenses incurred on the "other investment properties," purchased during 2002 and 2003. This increase is also due to an increase of approximately \$760,000 in property operating expenses incurred on the "same store" investment properties. The primary reasons for the increase in property operating expenses on the "same store" properties was increases in insurance expense and property related legal fees. Insurance expense increased approximately \$400,000 for the nine months ended September 30, 2003, as compared to the nine months ended September 30, 2002. Property related legal fees increased approximately \$200,000 due to legal fees required as a result of the bankruptcy of certain national tenants, most notable, K-Mart and Zany Brainy and their subsequent rejection of certain leases at several sites. Additionally, real estate tax expense increased approximately \$600,000 for the nine months ended September 30, 2003 as compared to the nine months ended September 30, 2002 due to an increase in taxes assessed by the various taxing authorities where our investment properties are located. Partially offsetting the increase in property operating expenses is a decrease in certain common area maintenance expenses of approximately \$250,000 for the nine

months ended September 30, 2003 as compared to the nine months ended September 30, 2002.

Interest expense increased for the three and nine months ended September 30, 2003 compared to the three and nine months ended September 30, 2002. Interest expense for the nine months ended September 30, 2003 includes approximately \$3,100,000 of interest expense on amounts drawn on the line of credit with KeyBank N.A. and the fees paid on the unused portion of this line, as compared to \$400,000 for the nine months ended September 30, 2002. The increase is also due to an increase in the mortgages payable from approximately \$540,000,000 at September 30, 2002 to approximately \$590,000,000, net of discontinued operations at September 30, 2003, due to new acquisitions.

Related Party Transactions

The Inland Group, Inc., through affiliates, owns approximately 10% of our outstanding common stock. For accounting purposes however, we are not directly affiliated with The Inland Group, Inc., or its affiliates, therefore, the expenses paid to these affiliates of The Inland Group, Inc. are classified as expenses to non-affiliates on our Consolidated Statements of Operations. During the three and six months ended June 30, 2003 and 2002, we purchased various administrative services, such as payroll preparation and management, data processing, insurance consultation and placement, investor relations, property tax reduction services and mail processing from or through affiliates of The Inland Group, Inc. We pay for these services on an hourly basis. The hourly rate is based on the salary of the individual rendering the services, plus a pro rata allocation of overhead including, but not limited to, employee benefits, rent, materials, fees, taxes and operating expenses incurred by each entity in operating their respective businesses. Computer services were purchased at a contract rate of \$50 per hour. We continue to purchase these services from The Inland Group, Inc. affiliates and for the nine months ended September 30, 2003 and 2002, these expenses, totaling \$502,375 and \$418,360, respectively, are included in general and administrative expenses and property operating expenses. The increase in these expenses is due primarily to the development of a new telephonic proxy voting system, lease payments for the Company's new telephone system and additional computer programming services required by the Company. Additionally we lease our corporate office space from an affiliate of The Inland Group, Inc. Payments under this lease for the nine months ended September 30, 2003 and 2002 were \$177,249 and \$112,724, respectively, and are also included in general and administrative expenses.

During the nine months ended September 30, 2003, we purchased legal services from attorneys employed by The Inland Real Estate Group, Inc., a wholly-owned subsidiary of The Inland Group, Inc. The fees for these services are based on costs incurred by The Inland Real Estate Group, Inc. and are currently purchased at \$220 per hour. For the nine months ended September 30, 2003 and 2002, we paid \$94,510 and \$166,221, respectively, for these legal services.

An affiliate of The Inland Group, Inc. is the mortgagee on the Walgreens property, located in Decatur, Illinois. As of September 30, 2003, the remaining balance of the mortgage is \$636,971. The loan secured by this mortgage bears interest at a rate equal to 7.65% per annum and matures on May 31, 2004. For the nine months ended September 30, 2003 and 2002, we paid principal and interest payments totaling \$51,199 each period on this mortgage.

On February 1, 2001, a wholly-owned subsidiary of ours entered into an LLC agreement with a wholly-owned subsidiary of Tri-Land Properties, Inc. for the acquisition and redevelopment of the Century Consumer Mall in Merrillville, Indiana. Richard Dube, the brother-in-law of Mr. Daniel Goodwin, one of our directors, is the president and a principal owner of Tri-Land. Each partner's initial equity contribution was \$500,000. A wholly-owned subsidiary of ours has the right of first refusal to acquire the property after it is redeveloped. As of September 30, 2003, our net investment was (\$602,146). In addition, we have committed to lend the LLC up to \$17,800,000. The loan bears interest at an initial rate of 9% per annum, paid monthly on average outstanding balances. The loan matures in five years. As of September 30, 2003, the principal balance of this mortgage receivable was \$8,773,638.

In May 2003, we completed financing transactions which resulted in incurring additional indebtedness of \$12,380,000. In connection with obtaining these financings, which are secured by certain of our investment properties, we paid a commission for mortgage brokerage services to Cohen Financial in an amount equal to \$61,900 (equivalent to one-half of one percent of the principal amount of the indebtedness). We

anticipate utilizing the services of Cohen Financial in future financing activities. In each case, we anticipate paying Cohen Financial a brokerage fee equal to one-half of one percent. Joel D. Simmons, one of our independent directors, is a limited partner of Cohen Financial.

In September 2003, we completed a financing transaction which resulted in incurring additional indebtedness of \$7,500,000. In connection with obtaining this financing, we paid a commission for mortgage brokerage services to Inland Mortgage Corporation, an affiliate of The Inland Group, Inc., in an amount equal to \$15,000 (equivalent to one-fifth of one percent of the principal amount of the indebtedness).

On September 4, 2003, we entered into a Put Agreement with Inland Real Estate Investment Corporation, Partnership Ownership Corporation (a wholly owned subsidiary of Inland Real Estate Investment Corporation) and Fleet National Bank. Inland Real Estate Investment Corporation and Partnership Ownership Corporation are both owned or controlled by The Inland Group, Inc. Three of our directors, Messrs. Goodwin, Cosenza and Parks are directors and shareholders of The Inland Group, Inc. Mr. Goodwin owns a controlling interest in The Inland Group, Inc. Inland Real Estate Investment Corporation and Partnership Ownership Corporation collectively own 6,166,358 shares of our common stock which they have pledged to secure draws under a \$35,000,000 line of credit obtained from Fleet National Bank. This credit arrangement has a one year term with a six month extension available to Inland Real Estate Investment Corporation provided certain conditions are met. Under the Put Agreement, Inland Real Estate Investment Corporation paid us a premium of \$100,000 in return for our agreement to repurchase a portion of these pledged shares, at a price of \$8.90 per share, from Fleet National Bank if Inland Real Estate Investment Corporation defaults on the line of credit agreement and Fleet National Bank exercises its right under the pledge agreement to obtain ownership of the shares. Although Inland Real Estate Investment Corporation and Partnership Ownership Corporation have pledged all of their shares, we are only required to repurchase that number of shares multiplied by \$8.90 needed to satisfy any of Inland Real Estate Corporation's or Partnership Ownership Corporation's obligations, including principal, accrued interest and other costs and expenses under the line of credit agreement. Further, we are not required to repurchase more than \$15,000,000 worth of shares during any six month period. The maximum amount we are required to repurchase is approximately 4,000,000 shares or \$35,000,000 of stock based on a price of \$8.90 per share. In accordance with FIN 45, we have recorded this premium of \$100,000 paid by Inland Real Estate Investment Corporation as a liability related to our obligation to stand ready to perform over our guarantee to acquire shares to satisfy Inland Real Estate Investment Corporation's obligations. We will recognize the premium received as income upon the termination date of this agreement. In addition, we have classified the potential amount to be redeemed under this agreement as temporary equity in the accompanying Consolidated Balance Sheets. This agreement was approved by our independent directors who, among other things, determined the fairness of the fee paid us by Inland Real Estate Investment Corporation. In determining that the fee was fair, the independent directors obtained a fairness opinion, the cost of which was paid for by Inland Real Estate Investment Corporation.

Joint Ventures

Our accompanying consolidated financial statements include, in addition to the accounts of the wholly-owned subsidiaries, the accounts of Inland Ryan, LLC and Inland Ryan Cliff Lake, LLC (Inland Ryan and Inland Ryan Cliff Lake are collectively referred to as the "LLCs"). Due to our ability as managing member to directly control these LLCs, they are consolidated for financial reporting purposes. The third parties' interests in the LLCs are reflected as minority interest in the accompanying consolidated financial statements. As of June 30, 2003, we have entered into four amendments to the LLC agreement with the non-managing members to reflect various transactions with individual members of Inland Ryan, LLC. In aggregate, these amendments had no effect on our interest or on the non-managing members' interest in Inland Ryan, LLC which remains at approximately 78% and 22%, respectively.

On February 1, 2001, a wholly-owned subsidiary of ours entered into an LLC agreement with a wholly-owned subsidiary of Tri-Land Properties, Inc. for the acquisition and redevelopment of the Century Consumer Mall in Merrillville, Indiana. The property is located at the southeast corner of the intersection of U.S. Route 30 and Broadway in Merrillville, west of Interstate 65. The property currently has one anchor tenant, a 139,451

square foot Burlington Coat Factory store on the south end of the property. On the north end of the property, there is a vacant 148,420 square foot store, previously occupied by Montgomery Wards, which is currently being marketed to new users. In between was 105,000 square feet of enclosed mall space, which has been demolished, as part of the phased redevelopment of the property. The phased redevelopment also calls for construction of 26,000 square feet of new retail space along Route 30, construction of 30,000 square feet of new retail space on the western portion of the property, and construction of up to 104,700 square feet of new open-air retail space between the existing anchors. The first phase of new construction commenced in January 2003 for an 18,000 square foot retail building fronting U.S. Route 30. This building will be anchored by a 4,800 square foot Panera Bread store pursuant to an executed ten year lease. It is anticipated that completion of construction and lease up of this building will occur by the fourth quarter of 2003. Each partner's initial equity contribution was \$500,000. We are a non-managing member of the LLC and do not exercise control therefore, our investment in this joint venture is accounted for using the equity method. Under the equity method, the operations of a joint venture are not consolidated with our operations but instead are reflected as income or loss from the operations of unconsolidated ventures on our Consolidated Statement of Operations. Additionally, our net investment in the joint venture is reflected as an asset on the Consolidated Balance Sheets. A wholly-owned subsidiary of ours has the right of first refusal to acquire the property after it is redeveloped. As of September 30, 2003, our allocable share of the income and losses of this venture was netted against our initial investment of \$500,000 to net to (\$602,146) on the accompanying Consolidated Balance Sheets. In addition, we have committed to lend the LLC up to \$17,800,000. The loan bears interest at an initial rate of 9% per annum, paid monthly on average outstanding balances. The loan matures in five years. As of September 30, 2003, the principal balance of this mortgage receivable was \$8,773,638.

In January 2003, the FASB issued Interpretation No. 46, "Consolidation of Variable Interest Entities," an interpretation of ARB No. 51. This interpretation addresses the consolidation by business enterprises of variable interest entities as defined in the interpretation. The interpretation applies immediately to variable interests in variable interest entities created or obtained after January 31, 2003. The interpretation is to be applied to the enterprise no later than the end of the first period ending after December 15, 2003. The interpretation requires certain disclosures in financial statements issued after January 21, 2003 if it is reasonably possible that we will consolidate or disclose information about variable interest entities when the interpretation becomes effective.

As described above, we have historically accounted for our investments in joint ventures, where we are not the managing member and do not have control, using the equity method of accounting. Management is in the process of analyzing FIN 46 to determine the impact, if any, on our financial statements. Our current maximum exposure to loss as a result of our involvement with the Tri-Land joint venture is approximately \$8,200,000, potentially reduced by \$2,500,000, which is guaranteed by Tri-Land Properties, Inc.

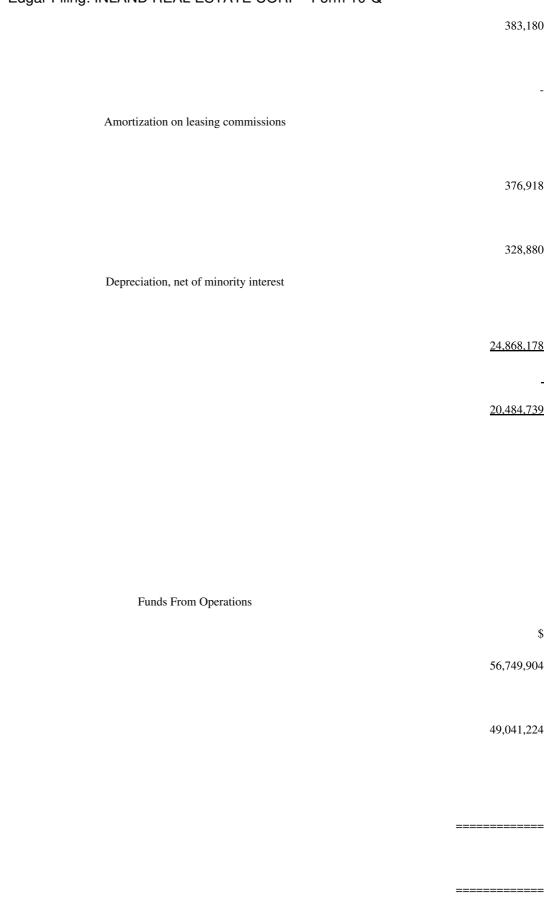
Funds From Operations

We consider "Funds From Operations" or "FFO" for short, a widely accepted and appropriate measure of performance for a REIT that provides a relevant basis for comparison among REITs. Due to certain unique operating characteristics of real estate companies, the National Association of Real Estate Investment Trusts ("NAREIT"), an industry trade group, has promulgated a standard known as FFO, which it believes more accurately reflects the operating performance of a REIT such as us. As defined by NAREIT, FFO means net income computed in accordance with GAAP, excluding gains (or losses) from sales of property, plus depreciation and amortization and after adjustments for unconsolidated partnership and joint ventures in which the REIT holds an interest. We have adopted the NAREIT definition for computing FFO because management believes that FFO provides a better basis than net income for comparing our performance and operations to those of other REITs. We believe that FFO is a better measure of our operating performance because FFO excludes certain non-cash items from GAAP net income. This allows us to compare our relative property performance to determine our return on capital. Management uses the calculation of FFO for several reasons. FFO is used in certain employment agreements to determine incentives received based on our performance. We also use FFO to compare our performance to that of other REITs in our peer group. Additionally, we use FFO in conjunction with our acquisition policy to determine investment capitalization strategy. The calculation of FFO may vary from entity to entity since capitalization and expense policies tend to vary from entity to entity. Items, which are capitalized, do not impact FFO, whereas items that are expensed reduce FFO. Consequently, our presentation of FFO may not be comparable to other similarly titled measures presented by other REITs. FFO does not represent cash flows from operations as defined by GAAP, it is not indicative of cash available to fund all cash flow needs and liquidity, including our ability to pay distributions and should not be considered as an alternative to net income, as determined in accordance with GAAP, for purposes of evaluating our operating performance. FFO is calculated as follows:

Amortization on in place leases

Nine months ended Sept 30, 2003 Nine months ended Sept 30, 2002 Net income \$ 31,017,062 29,748,490 Gain on sale of investment property (2,529)(1,582,421) Equity in depreciation of unconsolidated ventures 107,095

61,536



Net income per commons share, basic and diluted

	\$
	.48
	.47
Funds From Operations per common share, basic and diluted	\$
	.87
	.77
	=========
Weighted average common shares outstanding, basic	
	64,919,871
	63,739,999
	=========

	=========
Weighted average common shares outstanding, diluted	
	64,925,324
	63,745,543
	========
The following table lists the approximate physical occupancy levels for the Company's properties as of the end of ea 2003. N/A indicates the property was not owned by the Company at the end of the quarter.	ach quarter during 2002 and
Gross	

Area 03/31/02 06/30/02 09/30/02 12/31/02 03/31/03 06/30/03 09/30/03 12/31/03 **Properties** (Sq Ft) <u>(%)</u> <u>(%)</u> <u>(%)</u> <u>(%)</u> <u>(%)</u> <u>(%)</u>

<u>(%)</u>

<u>(%)</u>

Ameritech, Joliet, IL	
	4,504
	100
	100
	100
	100
	100
	100
	100
Aurora Commons, Aurora, IL	
	126,908

Bakers Shoes, Chicago, IL	
	20,000
	100
	100
	100
	100
	100
	100
	100
Bally's Total Fitness, St Paul, MN	
	43,000
	43,000 100
	100
	100 100
	100 100 100
	100 100 100 100
	100 100 100 100
	100 100 100 100 100

BaytowneSquare, Champaign, IL

118,842

Bergen Plaza, Oakdale, MN 272,283 Berwyn Plaza, Berwyn, IL 18,138 26(a) BohlFarm Marketplace, Crystal Lake, IL 97,287

Brunswick Market Center, Brunswick, OH 119,540 N/A N/A N/A Burnsville Crossing, Burnsville, MN 91,015 Byerly's Burnsville, Burnsville, MN

72,365

Carmax, Tinley Park, IL

Carmer, Time, Tark, 12	
	94,518
	100
	100
	100
	100
	100
	100
	100
CatonCrossing	
	83,792
	N/A
	96
	96
Chatham Ridge, Chicago, IL	
	175,774
	95
	95
	93
	96
	96
	100

Chestnut Court, Darien, IL	
	170,027
	100
	99
	98
	97
	96
	99
	99
Circuit City, Traverse City, MI	
	21,337
	100
	100
	100
	100
	100
	100
	100
Cliff Lake Centre, Eagan, MN	
	73,582
	95
	95
	99

Edgal Filling. INLAND REAL ESTATE CORF - FOITH 10-Q	
	95
	88
	84(a)
Cobblers Crossing, Elgin, IL	
	102,643
	100
	100
	100
	100
	100
	100
	100
Crestwood Plaza, Crestwood, IL	
	20,044
	100
	100
	100
	100
	32
	32
	32
Cub Foods, Buffalo Grove, IL	
	56,192
	0
	0

0(a) Cub Foods, Hutchinson, MN 60,208 N/A N/A N/A N/A 0(a) Cub Foods, Indianapolis, IN 67,541 0(a) Cub Foods, Plymouth, MN

67,510

0

0

0

0

0

0

0

0

0

0

0

Deer Trace, Kohler, WI 149,881 N/A N/A Disney, Celebration, FL 166,131 N/A N/A

Dominick's, Countryside, IL

	62,344
	100
	100
	100
	100
	100
	100
	100
Dominick's, Glendale Heights, IL	
	68,879
	100
	100
	100
	100
	100
	100
	100
Dominick's, Hammond, IN	
	71,313
	0
	0
	0
	100
	100
	100
	100

Edgar Filing

g: INLAND REAL ESTATE CORP - Form 10-Q	
	100
Dominick's, Highland Park, IL	
	71,442
	100
	100
	100
	100
	100
	100
	100
Dominick's, Schaumburg, IL	
	71,400
	100
	100
	100
	100
	100
	100
	100
Dominick's, West Chicago, IL	
Dominick's, West Chicago, in	70 150
	78,158
	100

0(a)

Downers Grove Mkt, Downers Grove, IL

104,449

Gross

Leasable

Area 03/31/02 06/30/02 09/30/02 12/31/02 03/31/03 06/30/03 09/30/03 12/31/03 **Properties** (Sq Ft) <u>(%)</u> <u>(%)</u> <u>(%)</u> <u>(%)</u> <u>(%)</u> <u>(%)</u> <u>(%)</u>

<u>(%)</u>

Eagle Country Market, Roselle, IL	
	42,283
	100
	100
	100
	100
	100
	100
	100
Eagle Crest, Naperville, IL	
	67,632
	67,632 100
	100
	100 100
	100 100 100
	100 100 100 100
	100 100 100 100 97

Eagle Ridge Center, Lindenhurst, IL

56,142
100
100
100
100
100
100
100
Eastgate Shopping Center, Lombard, IL
132,145
89
85
87
94
95
96
96
Eckerd Drug, Chattanooga, TN
10,908
N/A
100
100
100
100
100

Edgar Filing: INLAND REAL ESTATE CORP - Form 10-Q	
	100
Edinburgh Festival, Brooklyn Park, MN	
	91,536
	100
	100
	100
	100
	100
	100
	100
Elmhurst City Center, Elmhurst, IL	
	39,350
	66
	84
	84
	84
	97
	97
	97
Fairview Hts. Plaza, Fairview Hts., IL	167.401
	167,491
	89

89 97 97 Fashion Square, Skokie, IL 84,580 78 78 86 86 86 92 95 Forest Lake Marketplace, Forest Lake, MN 93,853 N/A N/A 96 96 92 92 92(b) Four Flaggs, Niles, IL 324,961 N/A

168

N/A

	N/A
	78
	81
	81
	66
Four Flaggs Annex, Niles, IL	
21	,415
	N/A
	N/A
	N/A
	100
	100
	100
	100
Gateway Square, Hinsdale, IL	
40	,170
	96
	97
	97
	93
	97
	100
	100
Goodyear, Montgomery, IL	

12,903

	100
	100
	100
	100
	100
	100
	100
Grand and Hunt Club, Gurnee, IL	
	21,222
	67
	67
	100
	100
	100
	100
	100
Hartford Plaza, Naperville, IL	
	43,762
	100
	100
	100
	100
	100
	95
	95(a)

Hawthorn Village, Vernon Hills, IL

	98,806
	96
	96
	97
	97
	98
	100
	98
Hickory Creek Market, Frankfort, IL	
	55,831
	97
	90
	94
	94
	94
	90
	96
High Point Center, Madison, WI	
	86,004
	94
	87
	87
	91
	94
	85

		91(a)
Holly	ywood Video, Hammond, IN	
		7,488
		100
		100
		100
		100
		100
		100
		100
Home	newood Plaza, Homewood, IL	
		19,000
		47
		47
		47
		47
		47
		47
		47
Iroc	quois Center, Naperville, IL	
		140,981
		87
		87
		87
		72

Edgar Filling. INCAND TIEAE EOTATE OOTH TOTAL TO	
	85
	83
	83(a)
Joliet Commons, Joliet, IL	
	158,922
	100
	100
	100
	100
	100
	100
	100
Joliet Commons Phase II, Joliet, IL	
	40,395
	100
	100
	100
	100
	100
	100
	100
Lake Park Plaza, Michigan City, IN	
	229,639
	69
	69

70(a) Lansing Square, Lansing, IL 233,508 90(a) Mallard Crossing, Elk Grove Village, IL 82,929 Mankato Heights

129,140

N/A N/A N/A N/A N/A 96 94(b) Maple Grove Retail, Maple Grove, MN 79,130 97 97 87 97 87 87 87 Maple Park Place, Bolingbrook, IL 220,095 73 23 23 50 50 50 71

Maple Plaza, Downers Grove, IL

	Mapie I laza, Downers Grove, IL
31,298	
100	
100	
100	
100	
100	
100	
100	
	Marketplace at Six Corners, Chicago, IL
117,000	
100	
100	
100	
100	
100	
98	
98	
	Medina Marketplace, Medina, OH
72,781	
N/A	
N/A	
N/A	
100	
100	
100	

100
24,240
N/A
N/A
100
100
100
100
100
68,056 97 97 97
97 97 97
97 97 97 100
97 97 97 100 100

Michael's, Coon Rapids, MN Mundelein Plaza, Mundelein, IL Nantucket Square, Schaumburg, IL

79 75

94

100

94(a)

Gross

Leasable

Area

03/31/02

06/30/02

09/30/02
12/31/02
03/31/03
06/30/03
09/30/03
12/31/03
Properties
(Sq Ft)
(%)
(%)
(%)
(%)

<u>(%)</u>

<u>(%)</u>

Naper West Ph II, Naperville, IL 50,000 N/A N/A N/A Niles Shopping Center, Niles, IL 26,109

Oak Forest Commons, Oak Forest, IL

	108,330
	99
	99
	100
	100
	100
	99
	99
Oak Forest Commons III, Oak Forest, IL	
	7,424
	50
	72
	100
	62
	62
	100
	100
Oak Lawn Town Center, Oak Lawn, IL	
out Lawn Town Contor, out Lawn, IL	12,506
	100
	100
	100
	100
	80
	100

Orland Greens, Orland Park, IL 45,031 Orland Park Retail, Orland Park, IL 8,500

Park Center Plaza, Tinley Park, IL

194,599

Edgar Filing: INLAND REAL ESTATE CORP - Form 10-Q	
	98
	100
	100
Park Place Plaza, St. Louis Park, MN	
	84,999
	100
	100
	100
	100
	100
	100
	100
Park Square, Brooklyn Park, MN	
	137,116
	N/A
	N/A
	92
	93
	93
	94
	89(a)
Park St. Claire, Schaumburg, IL	
	11,859
	100
	100

Pine Tree Plaza, Janesville, WI

187,413

Prospect Heights, Prospect Heights, IL

28,0	80
	69
	61
	61
	82
	82
	82
•	91
Quarry Outlot, Hodgkins, IL	
9,6	50
	00
	00
	00
	00
	00
	00
10	00
Quarry Retail, Minneapolis, MN	
281,6	48
10	00
10	00
10	00
10	00
10	00
10	00

]	Randall Square, Geneva, IL	
		216,201
		99
		99
		99
		100
		97
		97
		97(a)
F	Regency Point, Lockport, IL	
		54,841
		92
		100
		100
		100
		100
		100
		100
Riverd	dale Commons, Coon Rapids, MN	

Riverdale Commons, Coon Rapids, MN

168,277

Eugai Filling. I	NLAND REAL ESTATE CORF - FUIII 10-Q	
		100
		100
		100
	Riverdale Outlot, Coon Rapids, MN	
		6,566
		100
		100
		100
		100
		100
		100
		100
	Riverplace Center, Noblesville, IN	
	•	74,414
		94
		94
		94
		98
		96
		96
		96
	River Square Center, Naperville, IL	
		58,260
		86
		89

81 92 94 94 91 Rivertree Court, Vernon Hills, IL 298,862 98 98 99 99 93 91 97 Rochester Marketplace, Rochester, MN 69,934 N/A N/A N/A N/A N/A N/A 92(b) Rose Naper Plaza East, Naperville, IL 11,658

Edgal Filling. INLAND NEAL ESTATE CORF - FUITH TO-Q	
	100
	100
	100
	100
	100
	100
	100
Rose Naper Plaza West, Naperville, IL	
	14,335
	100
	100
	100
	100
	100
	100
	100
Rose Plaza, Elmwood Park, IL	
	24,204
	100
	100
	100
	100
	100
	100
	100

Salem Square, Countryside, IL

	112,310
	91
	91
	91
	91
	97
	95
	95
Schaumburg Plaza, Schaumburg, IL	
	61,485
	60
	59
	93
	93
	97
	97
	97
Schaumburg Promenade, Schaumburg, IL	
	91,831
	89
	79
	90
	90
	90
	100
	100

Sears, Montgomery, IL 34,300 Sequoia Shopping Ctr, Milwaukee, WI 35,407 68(a)

Gross

Leasable

03/31/02 06/30/02 09/30/02 12/31/02 03/31/03 06/30/03 12/31/03 Properties (Sq Ft)

<u>(%)</u>

Area

Edgar Filing: INLAND REAL ESTATE CORP - Form 10-Q (%) (%) (%) (%) (%) (%)

<u>(%)</u>

Shakopee Valley, Shakopee, MN

146,430

N/A

N/A

N/A

100

100

100

100

Shingle Creek, Brooklyn Center, MN

39,456

85(a) Shoppes of Mill Creek, Palos Park, IL 102,422 Shops at Coopers Grove, Ctry Club Hills, IL 72,518

Shops at Orchard Place, Skokie, IL

onops at creating theo, one and, in	
164,	510
	N/A
1	N/A
1	N/A
	96
	96
	96
9.	2(b)
Shorecrest Plaza, Racine, WI	
	-
	95
]	N/A
]	N/A
Six Corners, Chicago, IL	
	,650
	86
	86
	91
	88
	88
	86
	00

Spring Hill Fashion Ctr, W. Dundee, IL	
	125,198
	98
	98
	93
	95
	95
	95
	100
Springboro Plaza, Springboro, OH	
	154,034
	154,034 100
	100
	100 100
	100 100 100
	100 100 100 100
	100 100 100 100
	100 100 100 100 100
St. James Crossing, Westmont, IL	100 100 100 100 100

_aga. :g	88
	78
	80
Staples, Freeport, IL	
	24,049
	100
	100
	100
	100
	100
	100
	100
Stuart's Crossing, St. Charles, IL	
	85,529
	93
	93
	95
	95
	95
	95
	95
Summit of Park Ridge, Park Ridge, IL	
	33,252
	91
	94

94(a) Terramere Plaza, Arlington Heights, IL 40,965 Thatcher Woods, River Grove, IL 193,313 N/A Townes Crossing, Oswego, IL

105,989

	N/A
	N/A
	86
	86
	86
	86
	93(b)
Two Rivers Plaza, Bolingbrook, IL	
	57,900
	100
	100
	100
	100
	100
	100
	100
United Audio Center, Schaumburg, IL	
	9,988
	100
	100
	100
	100
	100
	100
	100

V. Richard's Plaza, Brookfield, WI

107,952	
77	
79	
79	
79	
81	
99	
83	
Village Ten Center, Coon Rapids, MN	
211,568	
N/A	
98	
Walgreens, Decatur, IL	
13,500	
100	
100	
100	
100	
100	
100	

100
100
15,120
N/A
N/A
N/A
100
100
100
100
15,856
100
100 100
100
100 100
100 100 100
100 100 100
100 100 100 100
100 100 100 100

Walgreens, Jennings, MO Walgreens, Woodstock, IL Wauconda Shopping Ctr, Wauconda, IL

77

77

100

	100
	100
	100
West River Crossing, Joliet, IL	
	32,452
	96
	96
	91
	91
	91
	84
	84
Western and Howard, Chicago, IL	
	12,784
	78
	78
	78
	78
	78
	78
	100
Wilson Plaza, Batavia, IL	
	11,160
	100
	100

	100
	100
	100
	100
	100
Winnetka Commons, New Hope, MN	
	42,415
	60
	65
	65
	65
	65
	65
	65(a)
Wisner/Milwaukee Plaza, Chicago, IL	
	14,677
	100
	100
	100
	100
	100
	100
	100
Woodfield Comm E/W, Schaumburg, IL	

204

207,583

96(a) Woodfield Plaza, Schaumburg, IL 177,160 72(a) Woodland Commons, Buffalo Grove, IL 170,070 88(a)

Woodland Heights, Streamwood, IL

	120,436
	87
	87
	87
	94
	87
	87
	87
Zany Brainy, Wheaton, IL	
	12,499
	100
	100
	100
	100 100
	100 100 100
	100 100 100 100
	100 100 100 100 0

11,640,622

(a) The Company receives rent from tenants who have vacated but are still obligated under their lease terms which results in economic occupancy ranging from 72% to 100% at September 30, 2003 for each of these centers.
(b)
The Company, from time to time, receives payments under master lease agreements covering spaces vacant at the time of acquisition. The payments range from one to two years from the date of acquisition of the property or until the space is leased and the tenants begin paying rent. GAAP requires the Company to treat these payments as a reduction to the purchase price of the investment properties upon receipt of the payment, rather than as rental income. As of September 30, 2003, the Company had five investment properties, Townes Crossing, located in Oswego, Illinois, Forest Lake Marketplace, located in Forest Lake, Minnesota, Shops at Orchard Place, located in Skokie, Illinois, Mankato Heights, located in Mankato, Minnesota and Rochester Marketplace, located in Rochester, Minnesota, subject to master lease agreements.
Subsequent Events

On October 16, 2003, we purchased a property from an unaffiliated third party for \$16,000,000. The purchase price was funded using cash and cash equivalents. The property is located in Mishawaka, Indiana and contains 136,422 square feet of leasable space. Its major tenants are

On October 17, 2003, we paid a distribution of \$5,043,406 to Stockholders of record as of September 1, 2003.

Marshall's and PetCo.

207

Item 3. Quantitative and Qualitative Disclosures about Market Risk

As of September 30, 2003 and 2002 we had no derivative instruments. We may enter into derivative financial instrument transactions in order to mitigate our interest rate risk on a related financial instrument. We will designate these derivative financial instruments as hedges and apply hedge accounting, as the instrument to be hedged will expose us to interest rate risk, and the derivative financial instrument will reduce that exposure. Gains and losses related to the derivative financial instrument would be deferred and amortized over the terms of the hedged instrument. If a derivative terminates or is sold, the gain or loss is deferred and amortized over the remaining life of the derivative. We will only enter into derivative transactions that satisfy the aforementioned criteria.

We are exposed to interest rate changes primarily as a result of the fact that some of our long-term debt consists of variable interest rate loans. We seek to limit the impact of interest rate changes on earnings and cash flows and to lower our overall borrowing costs by closely monitoring our variable rate debt and converting such debt to fixed rates when we deem such conversion advantageous.

Our interest rate risk is monitored using a variety of techniques, including periodically evaluating fixed interest rate quotes on all variable rate debt and the costs associated with such conversion. Also, existing fixed and variable rate loans which are scheduled to mature in the next year or two are evaluated for possible early refinancing and or extension due to consideration given to current interest rates. The table below presents the principal amount of the debt maturing each year, including monthly annual amortization of principal, through December 31, 2007 and thereafter and weighted average interest rates for the debt maturing in each specified period.

2003

_

2004

-

2005

2006

_

2007

-

Thereafter

Fixed rate debt

\$

3,514,867

111,598,940

88,987,900

56,627,470

35,576,152

210,594,182

Weighted average interest rate

6.66%



6.78%

7.03%

6.22%

6.42%

6.15%

Variable rate debt

6,467,700



The fair value of mortgages payable is the amount at which the instrument could be exchanged in a current transaction between willing parties. The fair value of our mortgages is estimated to be \$94,992,000 for mortgages which bear interest at variable rates and \$508,609,704 for mortgages which bear interest at fixed rates. We estimate the fair value of our mortgages payable by discounting the future cash flows of each

Approximately \$94,992,000, or 16% of our mortgages payable at September 30, 2003, have variable interest rates averaging 2.83%. An increase in the variable interest rates charged on mortgages payable containing variable interest rate terms, constitutes a market risk.

instrument at rates currently offered to us for similar debt instruments of comparable maturities by our lenders.

Item 4. Controls and Procedures

Disclosure Controls and Procedures. Our management, with the participation of our Chief Executive Officer and Chief Financial Officer, has evaluated the effectiveness of our disclosure controls and procedures (as such term is defined in Rules 13a - 15(e) and 15d - 15(e) under the Exchange Act) as of the end of the period covered by this report. Based on such evaluation, our Chief Executive Officer and Chief Financial Officer have concluded that, as of the end of such period, our disclosure controls and procedures are effective in recording, processing, summarizing and reporting, on a timely basis, information required to be disclosed by us in the reports that we file our submit under the Exchange Act.

Internal Control over Financial Reporting. There have not been any changes in our internal control over financial reporting (as such term is defined in Rules 13a - 15(f) and 15d - 15(f) under the Exchange Act) during the fiscal quarter to which this report relates that have materially affected, or are reasonably likely to materially affect, our internal control over financial reporting.

Item 5. Other Information

We electronically file our annual report on Form 10-K, quarterly reports on Form 10-Q, current reports on Form 8-K and all amendments to those reports with the Securities and Exchange Commission (SEC). The public may read and copy any of the reports that are filed with the SEC at the SEC's Public Reference Room at 450 Fifth Street, NW, Washington, DC 20549. The public may obtain information on the operation of the Public Reference Room by calling the SEC at (800)-SEC-0330. The SEC maintains an Internet site at www.sec.gov that contains reports, proxy and information statements and other information regarding issuers that file electronically.

We make available, free of charge, through our website, and by responding to requests addressed to our director of investor relations, the annual report on Form 10-K, quarterly reports on Form 10-Q, current reports on Form 8-K and all amendments to those reports. These reports are available as soon as reasonably practical after such material is electronically filed or furnished to the SEC. Our website address is www.inlandrealestate.com. The information contained on our website, or on other websites linked to our website, is not part of this document.

PART II - Other Information

Items 1 through 5 are omitted because of the absence of conditions under which they are required.

Item 6. Exhibits and Reports on Form 8-K

(a) Exhibits: Required by the Securities and Exchange Commission Regulations S-K. Item 601.

The following exhibits are filed as part of this document or incorporated herein by reference:

Item No. Description

	vestment	ent and Plan of Merger by and among the Registrant, Inland Advisors, Inc., Inland Management Corporation, Inland Real Corporation, Inland Real Estate Advisory Services, Inc., The Inland Property Management Group, Inc., Inland Commercial nent, Inc. and The Inland Group, Inc. dated March 7, 2000 (1)
	3.1	Third Articles of Amendment and Restatement of the Registrant dated July 1, 2000 (2)
	3.2	Amended and Restated Bylaws of the Registrant (2)
	4.1	Specimen Stock Certificate (3)
	istrative a	greement dated as of June 28, 2002 among Inland Real Estate Corporation, as Borrower and KeyBank National Association gent and co-leas arranger and Fleet National Bank as syndication agent and co-lead arranger and the several lenders from timeto, as lenders (4)
10.2 National		d and Restated Credit Agreement dated as of May 2, 2003 among Inland Real Estate Corporation as Borrower and KeyBank on as administrative agent and lead arranger and the several lenders from time to time parties hereto, as lenders (8)
10.3 Partnersl	_	rement dated as of September 4, 2003 among Inland Real Estate Corporation, Inland Real Estate Investment Corporation, ship Corporation and Fleet National Bank (*)
	10.4	Amended and Restated Independent Director Stock Option Plan (5)
	10.5	Employment Agreement between the Registrant and Mark E. Zalatoris dated June 15, 2001 (6)
	10.6	Supplemental Agreement between the Registrant and Mark E. Zalatoris dated June 15, 2001 (6)
	10.7	Consulting Agreement between the Registrant and Robert D. Parks dated July 1, 2000 (2)
	10.8	Employment Agreement between the Registrant and D. Scott Carr dated January 1, 2002 (7)

10.9 Employment Agreement between the Registrant and William W. Anderson dated January 1, 2002 (7)

Certification of Chief Executive Officer Regarding Periodic Report Filed Pursuant to Section 13 (a) of the Securities Exchange Act of 1934 (*)
Certification of Chief Financial Officer Regarding Periodic Report Filed Pursuant to Section 13 (a) of the Securities Exchange Act of 1934 (*)
Certification of CEO and CFO pursuant to 18 U.S.C. Section 1350, as adopted pursuant to Section 906 of the Sarbanes-Oxley Act of 2002 (*)
Included in the Registrant's Current Report on Form 8-K (File number 000-28382) as filed by the Registrant on March 21, 2000.
Included in the Registrant's Current Report on Form 8-K (File number 000-28382) as filed by the Registrant on July 14, 2000.
Included in the Registrant's Registration Statement on Form S-11 as filed by the Registrant on January 30, 1998.
Included in the Registrant's Current Report on Form 10-Q as filed by the Registrant on August 14, 2002
Included in the Registrant's Registration Statement on Form S-11 (file number 333-6459) as filed by the Registrant on June 20, 1996.
Included in the Registrant's Current Report on Form 8-K (File number 000-28382) as filed by the Registrant on June 25, 2001.
Included in the Registrant's Current Report on Form 10-Q as filed by the Registrant on May 15, 2003.

Included in the Registrant's Current Report on Form 10-Q as filed by the Registrant on August 7, 2003

(*)	Filed as part of this document.				
Reports on Form 8-K:					
(1) Report on Form 8-K dated July 16, 2003 and filed July 16, 2003					
	SIGNATURES				
	nt to the requirements of the Securities Exchange Act of 1934, the Registrant has duly caused this report to be signed on its behalf by the igned, thereunto duly authorized.				
	INLAND REAL ESTATE CORPORATION				
	/s/ ROBERT D. PARKS				
By:	Robert D. Parks				
	President, Chief Executive Officer				
	and Chairman of the Board				
Date:	November 5, 2003				
	/s/ MARK E. ZALATORIS				
By:	Mark E. Zalatoris				
	Senior Vice President, Chief				
	Financial Officer and Treasurer				

Date: November 5, 2003