PENNANTPARK INVESTMENT CORP Form 497 February 07, 2011 Table of Contents

> Filed Pursuant to Rule 497 File No. 333-150033

The information in this preliminary prospectus supplement is not complete and may be changed. A registration statement relating to these securities has been filed with and declared effective by the Securities and Exchange Commission. This preliminary prospectus supplement is not an offer to sell these securities and is not soliciting an offer to buy these securities in any jurisdiction where the offer or sale is not permitted.

Subject to Completion, Dated February 7, 2011

Preliminary Prospectus Supplement

To the Prospectus dated

January 28, 2011

7,500,000 Shares

Common Stock

We are offering for sale 7,500,000 shares of our common stock. Our common stock is traded on the NASDAQ Global Select Market under the symbol PNNT . The last reported closing price for our common stock on February 4, 2011 was \$12.96 per share. The net asset value of our common stock on December 31, 2010 (the last date prior to the date of this prospectus supplement on which we determined net asset value) was \$11.14 per share.

PennantPark Investment Corporation, a Maryland corporation, is a closed-end, externally managed, non-diversified investment company that has elected to be treated as a business development company (BDC) under the Investment Company Act of 1940 (the 1940 Act). Our investment objectives are to generate both current income and capital appreciation through debt and equity investments primarily in U.S. middle-market private companies in the form of senior secured loans, mezzanine debt and equity investments. We are externally managed by PennantPark Investment Advisers, LLC. PennantPark Investment Administration, LLC provides the administrative services necessary for us to operate.

This prospectus supplement and the accompanying prospectus contain important information you should know before investing in our securities. Please read them before you invest and keep them for future reference. We file annual, quarterly and current reports, proxy statements and other information about us with the Securities and Exchange Commission (the SEC). This information is available free of charge by contacting us at 590 Madison Avenue, New York, NY 10022 or by telephone at (212) 905-1000 or on our website at www.pennantpark.com. The SEC also maintains a website at www.sec.gov that contains such information free of charge. Information contained on our website is not incorporated by reference into this prospectus supplement or the accompanying prospectus, and you should not consider information contained on our website to be part of this prospectus supplement.

Investing in our securities involves a high degree of risk, including the risk of the use of leverage. Before buying any shares of our common stock, you should read the discussion of the material risks of investing in us in Risk Factors beginning on page 9 and Sales of Common Stock Below Net Asset Value on page 51 of the accompanying prospectus.

Neither the SEC nor any state securities commission, nor any other regulatory body, has approved or disapproved of these securities or determined if this prospectus supplement or the accompanying prospectus is truthful or complete. Any representation to the contrary is a criminal offense.

	Per Share	Total
Public offering price	\$	\$
Underwriting discounts and commissions (sales load)	\$	\$

Proceeds to PennantPark Investment Corporation (before estimated expenses of \$325,000) \$

The underwriters may also purchase up to an additional 1,125,000 shares from us at the public offering price, less the underwriting discounts, within 30 days from the date of this prospectus supplement to cover overallotments. If the underwriters exercise this option in full, the total public offering price will be \$, the total underwriting discount and commissions (sales load) paid by us will be \$, and total proceeds, before expenses, will be \$.

The underwriters expect to deliver the shares on or about February , 2011.

Morgan Stanley

J.P. Morgan

Stifel Nicolaus Weisel

FBR Capital Markets

Keefe, Bruyette & Woods Ladenburg Thalmann & Co. Inc.

The date of this prospectus supplement is February , 2011.

RBC Capital Markets

You should rely only on the information contained in this prospectus supplement and the accompanying prospectus when considering whether to purchase any securities offered by this prospectus. We have not authorized anyone to provide you with additional information, or information different from that contained in this prospectus supplement and the accompanying prospectus. If anyone provides you with different or additional information, you should not rely on it. We are offering to sell and seeking offers to buy, securities only in jurisdictions where offers are permitted. The information contained in this prospectus supplement and the accompanying prospectus is accurate only as of the date of this prospectus supplement and the accompanying prospectus. Our business, financial condition, results of operations and prospects may have changed since then. We will update these documents to reflect material changes only as required by law.

TABLE OF CONTENTS

PROSPECTUS SUPPLEMENT

SUPPLEMENTAL PROSPECTUS SUMMARY	S-1
FEES AND EXPENSES	S-7
FORWARD-LOOKING STATEMENTS	S-9
USE OF PROCEEDS	S-10
<u>CAPITALIZATION</u>	S-11
PRICE RANGE OF COMMON STOCK	S-12
SELECTED FINANCIAL DATA	S-13
MANAGEMENT S DISCUSSION AND ANALYSIS OF FINANCIAL CONDITION AND RESULTS OF OPERATIONS	S-15
<u>UNDERWRITING</u>	S-27
MANAGEMENT	S-30
LEGAL MATTERS	S-31
INDEX TO INTERIM FINANCIAL STATEMENTS	S-32
AWARENESS LETTER OF INDEPENDENT REGISTERED PUBLIC ACCOUNTING FIRM	S-62
CONSENT OF INDEPENDENT REGISTERED PUBLIC ACCOUNTING FIRM	S-63
PROSPECTUS	

	Page
PROSPECTUS SUMMARY	1
FEES AND EXPENSES	7
RISK FACTORS	9
FORWARD-LOOKING STATEMENTS	32
USE OF PROCEEDS	33
SELECTED FINANCIAL DATA	34
MANAGEMENT S DISCUSSION AND ANALYSIS OF FINANCIAL CONDITION AND RESULTS OF OPERATIONS	34
SENIOR SECURITIES	49
PRICE RANGE OF COMMON STOCK	50
SALES OF COMMON STOCK BELOW NET ASSET VALUE	51
DISTRIBUTIONS	57
BUSINESS	59
INVESTMENT OBJECTIVES AND POLICIES	63
PORTFOLIO COMPANIES	71
MANAGEMENT	75
CONTROL PERSONS AND PRINCIPAL STOCKHOLDERS	81
CERTAIN RELATIONSHIPS AND TRANSACTIONS	83
DETERMINATION OF NET ASSET VALUE	89
DIVIDEND REINVESTMENT PLAN	92
DESCRIPTION OF OUR CAPITAL STOCK	93

Table of Contents	
DESCRIPTION OF OUR PREFERRED STOCK	99
DESCRIPTION OF OUR WARRANTS	100
DESCRIPTION OF OUR SUBSCRIPTION RIGHTS	102
DESCRIPTION OF OUR DEBT SECURITIES	103
REGULATION	116
BROKERAGE ALLOCATIONS AND OTHER PRACTICES	122
MATERIAL U.S. FEDERAL INCOME TAX CONSIDERATIONS	123
PLAN OF DISTRIBUTION	129
CUSTODIAN, TRANSFER AGENT AND TRUSTEE	131
LEGAL MATTERS	131
INDEPENDENT REGISTERED PUBLIC ACCOUNTING FIRM	131
INDEX TO FINANCIAL STATEMENTS	F-1

SUPPLEMENTAL PROSPECTUS SUMMARY

This summary highlights some of the information in this prospectus supplement and the accompanying prospectus. It is not complete and may not contain all of the information that you may want to consider in making an investment decision. You should read carefully the more detailed information set forth under Risk Factors and the other information included in the accompanying prospectus before making an investment decision. The forward-looking statements involve risks and uncertainties for both us and our consolidated Small Business Investment Company (SBIC) subsidiary and actual results could differ materially from those projected in the forward-looking statements for many reasons, including those factors discussed in Risk Factors and elsewhere in the accompanying prospectus and this prospectus supplement. In this prospectus supplement and the accompanying prospectus, except where the context suggests otherwise, the terms we, us, Company, our and PennantPark Investment refer to PennantPark Investment Corporation; SBIC LP and our SBIC refer to our wholly owned, consolidated SBIC subsidiary, PennantPark SBIC LP; PennantPark Investment Advisers or the Investment Adviser refers to PennantPark Investment Administration, LLC.

General Business of PennantPark Investment Corporation

PennantPark Investment Corporation is a business development company whose objectives are to generate both current income and capital appreciation through debt and equity investments primarily in U.S. middle-market companies in the form of senior secured loans, mezzanine debt and equity investments.

We believe the middle-market offers attractive risk-reward to investors due to the limited amount of capital available for such companies. PennantPark Investment seeks to create a diversified portfolio that includes senior secured loans, mezzanine debt and equity investments by investing approximately \$10 to \$50 million of capital, on average, in the securities of middle-market companies. We use the term middle-market to refer to companies with annual revenues between \$50 million and \$1 billion. We expect this investment size to vary proportionately with the size of our capital base. The companies in which we invest are typically highly leveraged, and, in most cases, are not rated by national rating agencies. If such companies were rated, we believe that they would typically receive a rating below investment grade (between BB and CCC under the Standard & Poor s system) from the national rating agencies. In addition, we expect our debt investments to generally range in maturity from three to ten years.

Our investment activity depends on many factors, including the amount of debt and equity capital available to middle-market companies, the level of merger and acquisition activity for such companies, the general economic environment and the competitive environment for the types of investments we make. The turmoil in the credit markets has adversely affected each of these factors and has resulted in a broad-based reduction in the demand for, and valuation of, middle-market debt instruments. These conditions may present us with attractive investment opportunities, as we believe that there are many middle-market companies that need senior secured and mezzanine debt financing. We have used, and expect to continue to use, our credit facility, the Small Business Administration (SBA) debentures, proceeds from the rotation of our portfolio and proceeds from public and private offerings of securities to finance our investment objectives.

Organization and Structure of PennantPark Investment Corporation

PennantPark Investment Corporation, a Maryland corporation organized on January 11, 2007, is a closed-end, externally managed, non-diversified investment company that has elected to be treated as a business development company under the 1940 Act. In addition, for tax purposes we have elected to be treated as a regulated investment company (RIC), under the Internal Revenue Code of 1986, as amended (the Code).

Our wholly owned SBIC subsidiary, PennantPark SBIC LP, was organized as a Delaware limited partnership on May 7, 2010 and received a license from the SBA to operate as an SBIC under Section 301(c) of

the Small Business Investment Act of 1958 (the 1958 Act) on July 30, 2010. Our SBIC s objective is to generate both current income and capital appreciation through debt and equity investments. SBIC LP, generally, invests with us in SBA eligible businesses that meet the investment criteria used by PennantPark Investment.

Our Investment Adviser and Administrator

We utilize the investing experience and contacts of PennantPark Investment Advisers to develop what we believe to be an attractive and diversified portfolio. The senior investment professionals of the Investment Adviser have worked together for many years, and average over 20 years of experience in the mezzanine lending, leveraged finance, distressed debt and private equity businesses. In addition, our senior investment professionals have been involved in originating, structuring, negotiating, managing and monitoring investments in each of these businesses across economic and market cycles. We believe this experience and history has resulted in a strong reputation with financial sponsors, management teams, investment bankers, attorneys and accountants, which provides us with access to substantial investment opportunities across the capital markets. Our Investment Adviser has a rigorous investment approach, which is based upon intensive financial analysis with a focus on capital preservation, diversification and active management. Since our inception in 2007, we have raised nearly \$900 million in debt and equity capital, and have invested over \$1 billion in over 100 companies and 54 different financial sponsors.

Our Administrator has experienced professionals with substantial backgrounds in finance and administration of registered investment companies. In addition to furnishing us with clerical, bookkeeping and record keeping services, the Administrator also oversees our financial records as well as the preparation of our reports to stockholders and reports filed with the SEC and the SBA. The Administrator oversees the determination and publication of our net asset value, oversees the preparation and filing of our tax returns, monitors the payment of our expenses as well as the performance of administrative and professional services rendered to us by others. Furthermore, our Administrator provides, on our behalf, managerial assistance to those portfolio companies to which we are required to offer such assistance. See Management, Certain Relationships and Transactions Investment Management Agreement, and Risk Factors Risks Related to our Business and Structure in the accompanying prospectus for more information.

Market Opportunity

We believe that the limited amount of capital available to the middle-market companies, coupled with the desire of these companies for flexible sources of capital, creates an attractive investment environment for PennantPark Investment.

We believe middle-market companies have faced increasing difficulty in raising debt through the capital markets. While many middle-market companies were formerly able to raise funds by issuing high-yield bonds, we believe this approach to financing has become more difficult as institutional investors have sought to invest in larger, more liquid offerings. We believe this has made it harder for middle-market companies to raise funds by issuing high-yield debt securities.

We believe middle-market companies have faced difficulty raising debt in private markets. Banks, finance companies, hedge funds and collateralized loan obligation (CLO) funds have withdrawn capital from the middle-market resulting in opportunities for alternative funding sources.

We believe that the current credit market dislocation for middle-market companies improves the risk-adjusted returns of our investments. In the current credit environment, market participants have reduced lending to middle-market and non-investment grade borrowers. As a result, there is less competition in our market, more conservative capital structures, higher yields and stronger covenants.

We believe there is a large pool of uninvested private equity capital likely to seek to combine their capital with sources of debt capital to complete private investments. We expect that private equity firms will continue to be active investors in middle-market companies. These private equity

Table of Contents

funds generally seek to leverage their investments by combining their capital with senior secured loans and/or mezzanine debt provided by other sources, and we believe that our capital is well-positioned to partner with such equity investors. We expect such activity to be funded by the substantial amounts of private equity capital that have been raised in recent years.

We believe there is substantial supply of opportunities resulting from refinancing. A high volume of financings were completed between the years 2004 and 2007, which will come due in the next few years. This supply of opportunities coupled with a lack of demand offers attractive risk-adjusted returns to investors.

Competitive Advantages

We believe that we have the following competitive advantages over other capital providers in middle-market companies:

a) Experienced Management Team

The senior professionals of the Investment Adviser have worked together for many years and average over 20 years of experience in mezzanine lending, leveraged finance, distressed debt and private equity businesses. The senior professionals have been involved in originating, structuring, negotiating, managing and monitoring investments in each of these businesses across economic and market cycles. We believe this extensive experience and history has resulted in a strong reputation across the capital markets.

b) Disciplined Investment Approach with Strong Value Orientation

We employ a disciplined approach in selecting investments that meet the long-standing, consistent, value-oriented investment criteria employed by the Investment Adviser. Our value-oriented investment philosophy focuses on preserving capital and ensuring that our investments have an appropriate return profile in relation to risk. When market conditions make it difficult for us to invest according to our criteria, we are highly selective in deploying our capital. We believe our approach has and will continue to enable us to build an attractive investment portfolio that meets our return and value criteria over the long-term.

We believe it is critical to conduct extensive due diligence on investment targets. In evaluating new investments we, through our Investment Adviser, conduct a rigorous due diligence process that draws from our Investment Adviser s experience, industry expertise and network of contacts. Among other things, our due diligence is designed to ensure that each prospective portfolio company will be able to meet its debt service obligations. See Business Investment Selection Criteria in the accompanying prospectus for more information.

In addition to engaging in extensive due diligence, our Investment Adviser seeks to reduce risk by focusing on businesses with:

strong competitive positions;

positive cash flow that is steady and stable;

experienced management teams with strong track records;

potential for growth and viable exit strategies; and

capital structures offering appropriate risk-adjusted terms and covenants.

S-3

Table of Contents

c) Ability to Source and Evaluate Transactions through our Investment Adviser s Research Capability and Established Network

The management team of the Investment Adviser has long-term relationships with financial sponsors, management consultants and other management teams that we believe enable us to evaluate investment opportunities effectively in numerous industries, as well as provide us access to substantial information concerning those industries. We identify potential investments both through active origination and through dialogue with numerous financial sponsors, management teams, members of the financial community and corporate partners with whom the professionals of our Investment Adviser have long-term relationships.

d) Flexible Transaction Structuring

We are flexible in structuring investments and tailor investments to meet the financial needs of a company while also generating attractive risk-adjusted returns. We can invest in any part of a capital structure and our Investment Adviser has extensive experience in making investments in a wide variety of securities for leveraged companies throughout economic and market cycles.

Our Investment Adviser seeks to minimize the risk of capital loss without foregoing potential for capital appreciation. In making investment decisions, we seek to invest in companies that we believe can generate positive risk-adjusted returns.

We believe that the in-depth coverage and experience of our Investment Adviser will enable us to invest throughout various stages of the economic and market cycles and to provide us with ongoing market insights in addition to a significant investment sourcing engine.

e) Longer Investment Horizon with Attractive Publicly Traded Model

Unlike private equity and venture capital funds, we are not subject to standard periodic capital return requirements. Such requirements typically stipulate that funds raised by a private equity or venture capital fund, together with any capital gains on such invested funds, can only be invested once and must be returned to investors after a pre-agreed time period. We believe that our flexibility to make investments with a long-term view and without the capital return requirements of traditional private investment vehicles enables us to generate attractive returns on invested capital and to be a better long-term partner for our portfolio companies.

Competition

Our primary competitors provide financing to middle-market companies and include other business development companies, commercial and investment banks, commercial finance companies and, to the extent they provide an alternative form of financing, private equity funds. Additionally, alternative investment vehicles, such as hedge funds, frequently invest in middle-market companies. As a result, competition for investment opportunities at middle-market companies can be intense. However, we believe that there has been a reduction in the amount of debt capital available since the downturn in the credit markets, which began in mid-2007. We believe this has resulted in a less competitive environment for making new investments.

Many of our competitors are substantially larger and have considerably greater financial, technical and marketing resources than we do. For example, we believe some competitors have a lower cost of funds and access to funding sources that are not available to us. In addition, some of our competitors have higher risk tolerances or different risk assessments, which could allow them to consider a wider variety of investments and establish more relationships than us. Furthermore, many of our competitors are not subject to the regulatory restrictions that the 1940 Act imposes on us as a business development company. See Risk Factors Risks Relating to our Business and Structure We operate in a highly competitive market for investment opportunities in the accompanying prospectus for more information.

Leverage

We maintain a five-year, multi-currency \$300.0 million senior secured credit facility (the credit facility), which matures on June 25, 2012, and is secured by substantially all of our investment portfolio assets (excluding the assets of SBIC LP) with a group of lenders, under which we had \$255.8 million outstanding with a weighted average interest rate at the time of 1.28% and had \$44.2 million of unused borrowing capacity, which is subject to maintenance of the applicable total assets to debt ratio of 200%, as of December 31, 2010. Pricing of borrowings under our credit facility is set at 100 basis points over the London Interbank Offering Rate (LIBOR). We believe that our capital resources will provide us with the flexibility to take advantage of market opportunities when they arise. In addition, any future additional debt capital we incur, to the extent it is available under current credit market conditions, may be issued at a higher cost and on less favorable terms and conditions than our current credit facility. See Recent Developments in this prospectus supplement for more information.

As of December 31, 2010, SBIC LP had a debenture commitment from the SBA in the amount of \$100.0 million, had \$30.0 million outstanding (including \$29.5 million of temporary draws) with a weighted average interest rate of 0.96%, exclusive of the 3.43% of upfront fees, and had \$70 million remaining unused borrowing capacity subject to customary regulatory requirements. SBA debentures offer competitive terms such as being non-recourse to us, having a 10-year maturity, requiring semi-annual interest payments, not requiring principal payments prior to maturity and may be prepaid at any time without penalty. The SBA debentures are secured by all the investment portfolio assets of SBIC LP and have a superior claim over such assets. See Regulation in the accompanying prospectus for more information.

Operating and Regulatory Structure

Our investment activities are managed by PennantPark Investment Advisers and supervised by our board of directors, a majority of whom are independent of PennantPark Investment. Under our investment management agreement (the Investment Management Agreement), we have agreed to pay our Investment Adviser an annual base management fee based on our average adjusted gross assets as well as an incentive fee based on our investment performance. See Business Investment Management Agreement in the accompanying prospectus for more information.

We have also entered into an administration agreement (the Administration Agreement) with the Administrator. Under our Administration Agreement, we have agreed to reimburse the Administrator for our allocable portion of overhead and other expenses incurred by the Administrator in performing its obligations under our Administration Agreement, including rent and our allocable portion of the costs of compensation and related expenses of our chief compliance officer, chief financial officer and their respective staffs. See Business Administration Agreement in the accompanying prospectus for more information.

As a business development company, we are required to comply with certain regulatory requirements. Also, while we are permitted to finance investments using debt, our ability to use debt is limited in certain significant respects. See Regulation for more information. We have elected to be treated for federal income tax purposes under the Code as a RIC. See Material U.S. Federal Income Tax Considerations in the accompanying prospectus for more information.

Our wholly owned subsidiary, SBIC LP, received a license from the SBA to operate as an SBIC under Section 301(c) of the 1958 Act and is regulated by the SBA. We serve as the investment adviser and administrator to SBIC LP. As an SBIC, the SBA regulates, among other matters, SBIC LP is investing activities. See Regulation in the accompanying prospectus for more information.

Use of Proceeds

We may use the net proceeds from selling securities pursuant to this prospectus supplement to reduce our then-outstanding obligations under our credit facility, to invest in new or existing portfolio companies or for

Table of Contents

other general corporate purposes. See Use of Proceeds in this prospectus supplement for information regarding our outstanding borrowings as of December 31, 2010, the corresponding interest rate charged on such borrowings as of that date and the length of time that it may take us to invest any proceeds in new or existing portfolio companies.

Dividends on Common Stock

We intend to continue to distribute quarterly dividends to our common stockholders. Our quarterly dividends, if any, are determined by our board of directors. See Distributions in the accompanying prospectus for more information.

Dividend Reinvestment Plan

We have adopted an opt-out dividend reinvestment plan that provides for reinvestment of our dividend distributions on behalf of our stockholders unless a stockholder elects to receive cash. As a result, if our board of directors authorizes, and we declare, a cash dividend, then our stockholders who have not opted out of our dividend reinvestment plan will have their cash dividends automatically reinvested in additional shares of our common stock rather than receiving the cash dividends. Registered stockholders must notify our transfer agent in writing if they wish to opt-out of the dividend reinvestment plan. See Dividend Reinvestment Plan in the accompanying prospectus for more information.

Recent Developments

On February 1, 2011, we utilized the accordion feature of our credit facility and expanded the credit facility by \$15.0 million, bringing our total credit facility availability to \$315.0 million. On February 2, 2011, we announced that we increased our quarterly dividend to \$0.27 per share, with a record date of March 15, 2011 and a payable date of April 1, 2011. Individuals who hold shares as of this record date and purchased shares in this offering will be eligible to receive such dividends.

Our Corporate Information

Our administrative and principal executive offices are located at 590 Madison Avenue, 15th Floor, New York, NY 10022. Our common stock is quoted on NASDAQ Global Select Market under the symbol PNNT . Our Internet website address is *www.pennantpark.com*. Information contained on our website is not incorporated by reference into this prospectus supplement or the accompanying prospectus, and you should not consider information contained on our website to be part of this prospectus supplement or the accompanying prospectus.

S-6

FEES AND EXPENSES

The following table will assist you in understanding the various costs and expenses that an investor in shares of our common stock will bear directly or indirectly. However, we caution you that some of the percentages indicated in the table below are estimates and may vary. The following table should not be considered a representation of our future expenses. Actual expenses may be greater or less than shown. Except where the context suggests otherwise, whenever this prospectus supplement or the accompanying prospectus contains a reference to fees or expenses paid by you or us or that we will pay fees or expenses, stockholders will indirectly bear such fees or expenses as investors in us.

Stockholder transaction expenses (as a percentage of the offering price)	
Sales load	4.75%(1)
Offering expenses	$0.33\%^{(2)}$
Total stockholder transaction expenses	5.08%
Estimated annual expenses (as a percentage of average net assets attributable to common shares)(3)	
Management fees	3.67%(4)
Incentive fees payable under the Investment Management Agreement	2.53%(5)
Interest payments on borrowed funds	1.03%(6)
Other expenses	1.14% ⁽⁷⁾
Total estimated annual expenses	8.37%

- (1) The underwriting discounts and commissions with respect to the shares sold in this offering, which is a one-time fee, is the only sales load paid in connection with this offering.
- (2) Amount reflects estimated offering expenses of approximately \$325,000 and based on the 7,500,000 shares offered in this offering at the last reported closing price of \$12.96 per share of our common stock on February 4, 2011.
- (3) Net assets attributable to common shares equals average net assets at December 31, 2010 plus the anticipated net proceeds from this offering.
- (4) The contractual management fee is calculated at an annual rate of 2.00% of our average adjusted gross total assets. See Certain Relationships and Transactions Investment Management Agreement in the accompanying prospectus.
- (5) The portion of incentive fees paid with respect to net investment income is based on actual amounts incurred during the three months ended December 31, 2010, annualized for a full year. Such incentive fees are based on performance, vary from year to year and are not paid unless our performance exceeds specified thresholds. Incentive fees in respect of net investment income do not include incentive fees in respect of net capital gains. The portion of our incentive fee paid in respect of net capital gains is determined and payable in arrears as of the end of each calendar year (or upon termination of the Investment Management Agreement, as of the termination date) and equals 20.0% of our realized capital gains, if any, on a cumulative basis from inception through the end of each calendar year, computed net of all realized capital losses and unrealized capital depreciation on a cumulative basis, less the aggregate amount of any previously paid capital gain incentive fees. As we cannot predict our future net investment income or capital gains, the incentive fee paid in future years, if any, may be substantially different than the fee earned during the three months ended December 31, 2010. For more detailed information about the incentive fee, please see Certain Relationships and Transactions Investment Management Agreement in the accompanying prospectus.
- (6) As of December 31, 2010, we had \$44.2 million unused borrowing capacity, subject to maintenance of the applicable total assets to debt ratio of 200%, and \$255.8 million in borrowings outstanding under our \$300.0 million credit facility. We may use proceeds of this offering to repay outstanding obligations under our credit facility. After completing this offering, we intend to continue to borrow under our credit facility to finance portfolio investments and are permitted to do so under the terms of our credit facility. We have estimated the interest payments on borrowed funds to take this into account; however, we caution you that

Table of Contents

- our actual interest expense will depend on prevailing interest rates and our rate of borrowing and may be substantially higher than the estimate provided in this table. For more information, see Risk Factors We currently use borrowed funds to make investments and are exposed to the typical risks associated with leverage in the accompanying prospectus.
- (7) Other expenses includes our general and administrative expenses, professional fees, directors fees, insurance costs, expenses of our dividend reinvestment plan, and the expenses of the Investment Adviser reimbursable under our Investment Management Agreement and of the Administrator reimbursable under our Administration Agreement. Such expenses are based on actual other expenses for the three months ended December 31, 2010, annualized for a full year. See our Consolidated Statement of Operations in our consolidated financial statements in this prospectus supplement.

Example

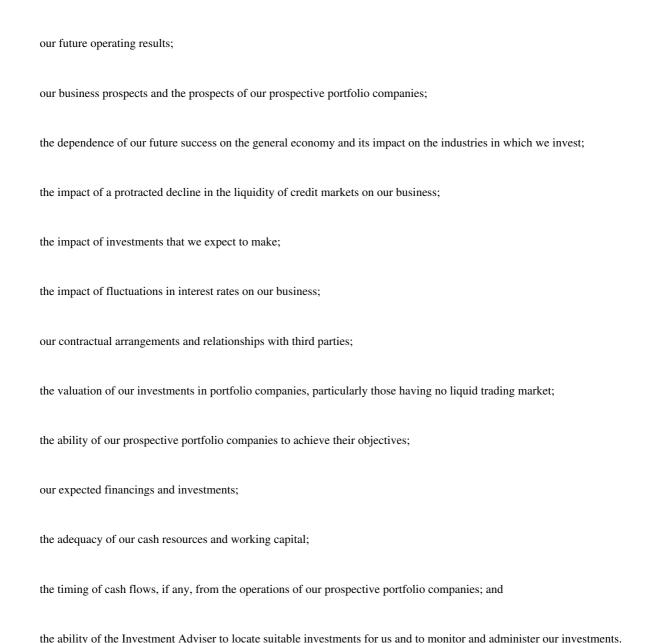
The following example illustrates the projected dollar amount of total cumulative expenses that you would pay on a \$1,000 hypothetical investment in common shares, assuming (1) a 4.75% sales load (underwriting discounts and commissions) and offering expenses totaling 0.33%, (2) total net annual expenses of 5.84% of average net assets attributable to common shares for the three months ended December 31, 2010 as set forth in the table above (other than performance-based incentive fees) and (3) a 5% annual return:

	1 Year	3 Years	5 Years	10 Years
Total expenses incurred	\$ 106	\$ 215	\$ 322	\$ 582

This example and the expenses in the table above should not be considered a representation of our future expenses. Actual expenses may be greater or less than those assumed. The table above is to assist you in understanding the various costs and expenses that an investor in our common stock will bear directly or indirectly. While the example assumes, as required by the SEC, a 5% annual return, our performance will vary and may result in a return greater or less than 5%. Assuming a 5% annual return, the incentive fee under our Investment Management Agreement would not be earned or payable and is not included in the example. If we achieve sufficient returns on our investments, including through the realization of capital gains, to trigger an incentive fee of a material amount, our expenses, and returns to our investors, would be higher. The example assumes that all dividends and distributions are reinvested at net asset value. Depending upon the market value of our common stock, reinvestment of dividends and distributions under our dividend reinvestment plan may occur at a price per share that differs from, and which could be lower than, net asset value. See Distributions and additional information regarding our dividend reinvestment plan in the accompanying prospectus.

FORWARD-LOOKING STATEMENTS

This prospectus supplement and the accompanying prospectus, including the Management s Discussion and Analysis of Financial Condition and Results of Operations, contains statements that constitute forward-looking statements, which relate to both us and our consolidated SBIC subsidiary regarding future events or our future performance or financial condition. These forward-looking statements are not historical facts, but rather are based on current expectations, estimates and projections about our industry, our beliefs and our assumptions. The forward-looking statements contained in this prospectus supplement and the accompanying prospectus involve risks and uncertainties for both us and our consolidated SBIC subsidiary, including statements as to:



We use words such as anticipates, believes, expects, intends, seeks and similar expressions to identify forward-looking statements. Undue influence should not be placed on the forward looking statements as our actual results could differ materially from those projected in the forward-looking statements for any reason, including the factors in Risk Factors and elsewhere in this prospectus supplement and the accompanying prospectus.

We have based the forward-looking statements included in this prospectus supplement and accompanying prospectus on information available to us on the date of this prospectus supplement, and we assume no obligation to update any such forward-looking statements. Although we undertake no obligation to revise or update any forward-looking statements in this prospectus supplement and accompanying prospectus, whether as a result of new information, future events or otherwise, you are advised to consult any additional disclosures that we may make directly to you or through reports that we in the future may file with the SEC, including annual reports on Form 10-K, quarterly reports on Form 10-Q and current reports on Form 8-K.

You should understand that, under Section 27A(b)(2)(B) of the Securities Act and Section 21E(b)(2)(B) of the Exchange Act, the safe harbor provisions of the Private Securities Litigation Reform Act of 1995 do not apply to statements made in connection with any offering of securities pursuant to this prospectus supplement or the accompanying prospectus or in the periodic reports we file under the Exchange Act.

S-9

USE OF PROCEEDS

We estimate that net proceeds we will receive from the sale of 7,500,000 shares of our common stock in this offering will be approximately \$92.3 million (or approximately \$106.1 million if the underwriters fully exercise their overallotment option), in each case based on a public offering price of \$12.96 per share, which was the last reported closing price of our common stock on February 4, 2011, after deducting the underwriting discounts and commissions of \$4.6 million (or approximately \$5.3 million if the underwriters fully exercise their overallotment option) payable by us and estimated offering expenses of approximately \$325,000 payable by us. The amount of net proceeds may be more or less than the amount described in this prospectus supplement depending on the public offering price of the common stock and the actual number of shares of common stock we sell in the offering, both of which will be determined at pricing.

We may use the net proceeds from selling securities pursuant to this prospectus supplement to reduce outstanding obligations under our credit facility, to invest in new or existing portfolio companies or for other general corporate purposes. Affiliates of certain of the underwriters serve as lenders under our credit facility and thereby may receive proceeds from this offering that are used to reduce our outstanding obligations under our credit facility.

As of December 31, 2010, we had \$44.2 million unused borrowing capacity, subject to maintenance of the applicable total assets to debt ratio of 200%, and \$255.8 million in borrowings outstanding under our \$300.0 million credit facility. Borrowings under our credit facility bear interest at an annual rate equal to LIBOR plus 100 basis points per annum. At December 31, 2010, the interest rate at that time was 1.28%. The credit facility is a five-year revolving facility with a stated maturity date of June 25, 2012 and is secured by substantially all of the assets in our investment portfolio, excluding assets of SBIC LP. Amounts repaid under our credit facility will remain available for future borrowings. See Recent Developments for more information.

As of December 31, 2010, SBIC LP had a debenture commitment from the SBA in the amount of \$100.0 million, had \$30.0 million outstanding (including \$29.5 million of temporary draws) with a weighted average interest rate of 0.96%, exclusive of the 3.43% of upfront fees, and had \$70 million remaining unused borrowing capacity subject to customary regulatory requirements. SBA debentures offer competitive terms such as being non-recourse to us, having a 10-year maturity, requiring semi-annual interest payments, not requiring principal payments prior to maturity and may be prepaid at any time without penalty. The SBA debentures are secured by all the investment portfolio assets of SBIC LP and have a superior claim over such assets.

We may invest the proceeds from an offering of securities in new or existing portfolio companies, and such investments may take up to a year from the closing of such offering, in part because privately negotiated investments in illiquid securities or private middle-market companies require substantial due diligence and structuring. During this period, we may use the net proceeds from our offering to reduce then-outstanding obligations under our credit facility, which may dilute our net asset value per share, or to invest such proceeds in cash equivalents, U.S. government securities and other high-quality debt investments that mature in one year or less. We expect to earn yields on such investments, if any, that are lower than the interest income that we anticipate receiving in respect of investments in non-temporary investments. As a result, any distributions we make during this investment period may be lower than the distributions that we would expect to pay when such proceeds are fully invested in non-temporary investments. The management fee payable by us will not be reduced while our assets are invested in any such securities. See Regulation Temporary Investments in the accompanying prospectus for more information.

S-10

CAPITALIZATION

The following table sets forth our cash and capitalization on December 31, 2010 (1) on an actual basis and (2) on an as-adjusted basis to reflect the effects of the sale of 7,500,000 shares of our common stock in this offering at an offering price of \$12.96 per share, which was the last reported closing price of our common stock on February 4, 2011, (\$12.30 per share net). The as-adjusted information is illustrative only; our capitalization following the completion of this offering is subject to further adjustments. You should read this table together with Use of Proceeds set forth in this prospectus supplement and in the accompanying prospectus. You should also read this table with our consolidated financial statements and notes thereto, in conjunction with Management s Discussion and Analysis of Financial Condition and Results of Operations included in this prospectus supplement and the accompanying prospectus.

	As of December 31, 2010 (unaudited) As adjusted f	
	Actual	the offering (1)
Cash and cash equivalents	\$ 3,022,137	\$ 95,280,137
Total assets	717,319,253	809,577,253
Borrowings under senior secured credit facility (cost \$255,800,000)	248,445,750	248,445,750
Borrowings under SBA debentures (cost \$30,000,000)	30,000,000	30,000,000
Stockholders Equity		
Common stock, par value \$0.001 per share; 100,000,000 shares authorized, 36,223,950 shares issued		
and outstanding, 43,723,950 shares issued and outstanding, as-adjusted, respectively.	36,224	43,724
Paid in capital in excess of par	429,267,895	521,518,395
Undistributed net investment income	3,672,171	3,672,171
Accumulated net realized loss on investments	(63,618,182)	(63,618,182)
Net unrealized appreciation on investments	26,678,604	26,678,604
Net unrealized depreciation on credit facility	7,354,250	7,354,250
Total stockholders equity	403,390,962	495,648,962
Total capitalization	\$ 681,836,712	\$ 774,094,712

⁽¹⁾ Does not include the underwriters over-allotment option.

S-11

PRICE RANGE OF COMMON STOCK

Our common stock is traded on the NASDAQ Global Select Market under the symbol PNNT. The following table lists the high and low closing sale price for our common stock, the closing sale price as a percentage of net asset value, or NAV, and quarterly dividends per share since shares of our common stock began being regularly quoted on the NASDAQ Global Select Market. On February 4, 2011, the last reported closing price of our common stock was \$12.96 per share.

		Closing Sales Price		High Sales	Low Sales	
Period	NAV ⁽¹⁾	High	Low	Price to NAV ⁽²⁾	Price to NAV ⁽²⁾	Dividends Declared
Fiscal year ending September 30, 2011						
Second quarter (through February 4, 2011)	\$ N/A	\$ 12.96	\$ 12.07	N/A%	N/A%	\$ 0.27(3)
First quarter	11.14	12.75	10.60	114	95	0.26
Fiscal year ending September 30, 2010						
Fourth quarter	10.69	10.69	9.17	100	86	0.26
Third quarter	10.94	11.84	9.02	108	82	0.26
Second quarter	11.07	10.77	8.88	97	80	0.26
First quarter	11.86	9.15	7.63	77	64	0.25
Fiscal year ended September 30, 2009						
Fourth quarter	11.85	9.06	6.28	76	53	0.24
Third quarter	11.72	7.65	3.85	65	33	0.24
Second quarter	12.00	4.05	2.64	34	22	0.24
First quarter	10.24	7.81	2.35	76	23	0.24
Fiscal year ended September 30, 2008						
Fourth quarter	10.00	8.50	5.92	85	59	0.24
Third quarter	10.77	8.60	7.05	80	65	0.22
Second quarter	10.26	11.31	8.38	110	82	0.22
First quarter	12.07	14.49	9.08	120	75	0.22
Fiscal year ended September 30, 2007						
Fourth quarter	12.83	14.76	12.61	115	98	0.22
Third quarter*	13.74	15.03	14.04	109	102	0.14

⁽¹⁾ NAV per share is determined as of the last day in the relevant quarter and therefore may not reflect the NAV per share on the date of the high and low sales prices. The NAVs shown are based on outstanding shares at the end of each period. See Certain Relationships and Transactions in the accompanying prospectus for more information.

Shares of business development companies may trade at a market price that is less than the net asset value that is attributable to those shares. Our shares have traded above and below our NAV. Our shares traded on NASDAQ Global Select Market at \$12.25 and \$10.61 as of December 31, 2010 and September 30, 2010, respectively. Our NAV was \$11.14 and \$10.69, as of December 31, 2010 and September 30, 2010, respectively. The possibility that our shares of common stock will trade at a discount from NAV or at a premium that is unsustainable over the long term is separate and distinct from the risk that our NAV will decrease. It is not possible to predict whether our shares will trade at, above or below NAV in the future.

⁽²⁾ Calculated as of the respective high or low closing sales price divided by the quarter end NAV.

⁽³⁾ Payable April 1, 2011.

^{*} From April 24, 2007 (initial public offering) to June 30, 2007.

SELECTED FINANCIAL DATA

We have derived the financial information below from our audited and unaudited financial data and, in the opinion of management, such information reflects all adjustments (consisting of normal recurring adjustments) that are necessary to present fairly the results of such periods. The Statement of operations data, Per share data and Balance sheet data for the years ended September 30, 2010, 2009 and 2008, and for the period from January 11, 2007 (inception) through September 30, 2007 are derived from our financial statements which have been audited by KPMG LLP, our independent registered public accounting firm. This selected financial data for the periods ended September 30, 2010, 2009, 2008 and 2007 should be read in conjunction with our financial statements and related notes thereto and Management s Discussion and Analysis of Financial Condition and Results of Operations and Regulation Senior Securities in the accompanying prospectus. Interim results as of and for the three months ended December 31, 2010, are not necessarily indicative of the results that may be expected for the year ending September 30, 2011. This selected financial data for the three months ended December 31, 2010 should be read in conjunction with our consolidated financial statements and related notes thereto and Management s Discussion and Analysis of Financial Condition and Results of Operations in this prospectus supplement.

(Dollar amounts in thousands, except per	Three months ended December 31, 2010	Year ended September 30, 2010	Year ended September 30, 2009	Year ended September 30, 2008	For the period from January 11, 2007 (inception) through September 30, 2007
share data)	Unaudited	Audited	Audited	Audited	Audited
Statement of operations data:		1144104	1100100	7744764	11444
Total investment income	19,979	\$ 60,140	\$ 45,119	\$ 39,811	\$ 13,107
Net expenses before base management	,	,	,	,	·
fee waiver	8,808	28,065	22,400	21,676	6,444
Net expenses after base management fee					
waiver ⁽¹⁾	8,808	28,065	22,400	21,255	5,803
Net investment income	11,171	32,075	22,719	18,556	7,304
Net realized and unrealized gain (loss)	14,351	(15,539)	13,083	(59,259)	(24,004)
Net increase (decrease) in net assets					
resulting from operations	25,522	16,535	35,802	(40,703)	(16,699)
Per share data:					
Net asset value (at period end)	11.14	10.69	11.85	10.00	12.83
Net investment income ⁽²⁾	0.31	1.09	1.08	0.88	0.35
Net realized and unrealized gain (loss) ⁽²⁾	0.40	(0.53)	0.62	(2.81)	(1.15)
Net increase (decrease) in net assets					
resulting from operations(2)	0.71	0.56	1.70	(1.93)	(0.80)
Distributions declared ^{(2),(6)}	(0.26)	(1.09)	(0.96)	(0.90)	(0.36)
Balance sheet data (at period end):					
Total assets	717,319	711,494	512,381	419,811	555,008
Total investment portfolio	704,268	664,724	469,760	372,148	291,017
Borrowings outstanding	278,446 ⁽⁵⁾	233,641(5)	175,475(5)	202,000	10,000
Payable for investments and unfunded					
investments	18,580	74,988	25,821		273,339
Total net asset value	403,391	386,575	300,580	210,728	270,393
Other data:					
Total return ⁽³⁾	17.91%	44.79%	30.39%	(38.58)%	(8.29)%
Number of portfolio companies (at				(= = = >) / =	(3.13)
period end) ⁽⁴⁾	45	43	42	37	38
Yield on debt portfolio (at period end) ⁽⁴⁾	13.4%	12.7%	11.4%	11.1%	10.1%
• • • • • • • • • • • • • • • • • • • •					

- (1) The base management fee waiver was in effect from inception through March 31, 2008. See Certain Relationships and Transaction in the accompanying prospectus for more information.
- (2) Based on the weighted average shares outstanding for the respective periods.
- (3) Based on the change in market price per share during the periods and taking into account dividends and distributions, if any, reinvested in accordance with our dividend reinvestment plan. Total return is not annualized for a period less than one year.
- (4) Unaudited.
- (5) At fair value in the case of our credit facility.
- (6) Determined based on taxable income calculated in accordance with income tax regulations which may differ from amounts determined under U.S. generally accepted accounting principles.

S-13

Selected Quarterly Data (Unaudited)

(dollar amounts in thousands, except per share data)

				2011
Total investment income				Q1 \$ 19,979
Net investment income				\$ 19,979
Net realized and unrealized gain				\$ 14,351
Net increase in net assets resulting from operations				\$ 25.522
Earnings per common share				\$ 0.31
Net asset value per share at the end of the quarter				\$ 11.14
Market value per share at the end of the quarter				\$ 12.25
ivializer value per share at the end of the quarter				Ψ 12.23
		20	10	
	Q4	Q3	Q2	Q1
Total investment income	\$ 16,681	\$ 16,335	\$ 13,525	\$ 13,599
Net investment income	\$ 8,957	\$ 8,821	\$ 7,059	\$ 7,238
Net realized and unrealized (loss) gain	\$ (2,326)	\$ (4,561)	\$ (10,090)	\$ 1,438
Net increase (decrease) in net assets resulting from operations	\$ 6,630	\$ 4,260	\$ (3,031)	\$ 8,676
Earnings per common share	\$ 0.20	\$ 0.13	\$ (0.11)	\$ 0.34
Net asset value per share at the end of the quarter	\$ 10.69	\$ 10.94	\$ 11.07	\$ 11.86
Market value per share at the end of the quarter	\$ 10.61	\$ 9.55	\$ 10.37	\$ 8.92
Trainer value per share at the end of the quarter	Ψ 10.01	φ ,	Ψ 10.07	ψ 0.5 2
		200	09	
	Q4	Q3	Q2	Q1
Total investment income	\$ 11,847	\$ 10,770	\$ 10,425	\$ 12,077
Net investment income	\$ 6,018	\$ 5,666	\$ 5,267	\$ 5,768
Net realized and unrealized gain (loss)	\$ 20,162	\$ (6,486)	\$ 36,932	\$ (37,525)
Net increase (decrease) in net assets resulting from operations	\$ 26,180	\$ (820)	\$ 42,199	\$ (31,757)
Earnings per common share	\$ 1.23	\$ (0.04)	\$ 2.00	\$ (1.51)
Net asset value per share at the end of the quarter	\$ 11.85	\$ 11.72	\$ 12.00	\$ 10.24
Market value per share at the end of the quarter	\$ 8.11	\$ 7.10	\$ 3.75	\$ 3.61
•				
	0.4	200		01
T-4-1 in	Q4	Q3	Q2	Q1
Total investment income	\$ 11,431	\$ 9,662	\$ 9,714	\$ 9,004
Net investment income	\$ 5,434	\$ 3,941	\$ 4,449	\$ 4,732
Net realized and unrealized gain (loss)	\$ (16,475)	\$ 11,263	\$ (37,778)	\$ (16,269)
Net increase (decrease) in net assets resulting from operations	\$ (11,041)	\$ 15,204	\$ (33,329)	\$ (11,537)
Earnings per common share	\$ (0.53)	\$ 0.72	\$ (1.58)	\$ (0.54)
Net asset value per share at the end of the quarter	\$ 10.00 \$ 7.41	\$ 10.77 \$ 7.21	\$ 10.26 \$ 8.51	\$ 12.07 \$ 10.02
Market value per share at the end of the quarter	Ф /. 4 1	Φ 7.21	ф 6.51	\$ 10.02
			2007	
		Q4	Q3	Q2*
Total investment income		\$ 6,909	\$ 5,425	\$ 773
Net investment income		\$ 4,348	\$ 3,208	\$ (251)
Net realized and unrealized gain (loss)		\$ (18,870)	\$ (5,152)	\$ 18
Net (decrease) in net assets resulting from operations		\$ (14,522)	\$ (1,944)	\$ (234)
Earnings per common share		\$ (0.70)	\$ (0.09)	\$ (0.01)
Net asset value per share at the end of the quarter		\$ 12.83	\$ 13.74	\$ 12.08
Market value per share at the end of the quarter		\$ 13.40	\$ 14.04	ψ 12.00
		Ψ 15.10	Ψ 11.01	(1)

- * From January 11, 2007 (inception of operations) through March 31, 2007.
- (1) Our common shares began trading on April 19, 2007.

S-14

MANAGEMENT S DISCUSSION AND ANALYSIS OF FINANCIAL CONDITION AND RESULTS OF OPERATIONS

Overview

PennantPark Investment Corporation is a business development company whose objectives are to generate both current income and capital appreciation through debt and equity investments primarily in U.S. middle-market companies in the form of senior secured loans, mezzanine debt and equity investments.

We believe the middle-market offers attractive risk-reward to investors due to the limited amount of capital available for such companies. PennantPark Investment seeks to create a diversified portfolio that includes senior secured loans, mezzanine debt and equity investments by investing approximately \$10 to \$50 million of capital, on average, in the securities of middle-market companies. We use the term middle-market to refer to companies with annual revenues between \$50 million and \$1 billion. We expect this investment size to vary proportionately with the size of our capital base. The companies in which we invest are typically highly leveraged, and, in most cases, are not rated by national rating agencies. If such companies were rated, we believe that they would typically receive a rating below investment grade (between BB and CCC under the Standard & Poor s system) from the national rating agencies. In addition, we expect our debt investments to generally range in maturity from three to ten years.

Our investment activity depends on many factors, including the amount of debt and equity capital available to middle-market companies, the level of merger and acquisition activity for such companies, the general economic environment and the competitive environment for the types of investments we make. Turmoil in the credit markets has adversely affected each of these factors and has resulted in a broad-based reduction in the demand for, and valuation of, middle-market debt instruments. These conditions have presented us with and may continue to offer attractive investment opportunities, as we believe that there are many middle-market companies that need senior secured and mezzanine debt financing. We have used, and expect to continue to use, our credit facility, the SBA debentures, proceeds from the rotation of our portfolio, proceeds from public and private offerings of securities to finance our investment objectives. In the future, we may also securitize a portion of our investments to raise investment capital.

Organization and Structure of PennantPark Investment Corporation

PennantPark Investment Corporation was organized under the Maryland General Corporation Law in January 2007. We are a closed-end, externally managed, non-diversified investment company that has elected to be treated as a BDC under the 1940 Act. As such, we are required to comply with certain regulatory requirements. For instance, we generally have to invest at least 70% of our total assets in qualifying assets, including securities of U.S. private companies or thinly traded public companies, public companies with a market capitalization of less than \$250 million, cash, cash equivalents, U.S. government securities and high quality debt investments that mature in one year or less.

Our wholly owned SBIC subsidiary, PennantPark SBIC LP, was organized as a Delaware limited partnership on May 7, 2010 and received a license from the SBA to operate as an SBIC under Section 301(c) of the 1958 Act on July 30, 2010. Our SBIC s objective is to generate both current income and capital appreciation through debt and equity investments. SBIC LP, generally, invests with us in SBA eligible businesses that meet the investment criteria used by PennantPark Investment.

Our investment activities are managed by PennantPark Investment Advisers. Under our Investment Management Agreement, we have agreed to pay our Investment Adviser an annual base management fee based on our average adjusted gross total assets as well as an incentive fee based on our investment performance.

PennantPark Investment, through the Investment Adviser, provides similar services to SBIC LP under its investment management agreement with us. The SBIC LP investment management agreement does not affect the management and incentive fees that we pay to the Investment Adviser on a consolidated basis. We have also

S-15

entered into an Administration Agreement with PennantPark Investment Administration. Under our Administration Agreement, we have agreed to reimburse the Administrator for our allocable portion of overhead and other expenses incurred by the Administrator in performing its obligations under our Administration Agreement, including rent and our allocable portion of the costs of compensation and related expenses of our chief compliance officer, chief financial officer and their respective staffs. PennantPark Investment, through the Administrator, provides similar services to SBIC LP under its administration agreement with us. Our board of directors, a majority of whom are independent of us and PennantPark Investment Advisers, supervises our activities.

Revenues

We generate revenue in the form of interest income on the debt securities we hold and capital gains and distributions, if any, on investment securities that we may acquire in portfolio companies. Our debt investments, whether in the form of senior secured loans or mezzanine debt, typically have a term of three to ten years and bear interest at a fixed or floating rate. Interest on debt securities is generally payable quarterly or semiannually. In some cases, some of our investments provide for deferred interest payments or payments-in-kind (PIK). The principal amount of the debt securities and any accrued but unpaid interest generally becomes due at the maturity date. In addition, we may generate revenue in the form of commitment, origination, structuring or diligence fees, fees for providing managerial assistance and possibly consulting fees. Loan origination fees, original issue discount and market discount or premium are capitalized, and we accrete or amortize such amounts as income. We record contractual prepayment premiums on loans and debt securities as income. Dividend income, if any, is recognized on an accrual basis on the ex-dividend date to the extent that we expect to collect such amounts.

Expenses

Our primary operating expenses include the payment of management fees to our Investment Adviser, our allocable portion of overhead under our Administration Agreement and other operating costs as detailed below. Our management fee compensates our Investment Adviser for its work in identifying, evaluating, negotiating, consummating and monitoring our investments. Additionally, we pay interest expense on the outstanding debt we accrue under our credit facility and SBA debentures. We bear all other direct or indirect costs and expenses of our operations and transactions, including:

the cost of calculating our net asset value, including the cost of any third-party valuation services;

the cost of effecting sales and repurchases of shares of our common stock and other securities;

fees payable to third parties relating to, or associated with, making investments, including fees and expenses associated with performing due diligence and reviews of prospective investments or complimentary businesses;

expenses incurred by the Investment Adviser in performing due diligence and reviews of investments;

transfer agent and custodial fees;

fees and expenses associated with marketing efforts;

federal and state registration fees and any stock exchange listing fees;

federal, state and local taxes;

S-16

independent directors fees and expenses;
brokerage commissions;
fidelity bond, directors and officers/errors and omissions liability insurance and other insurance premiums;
direct costs such as printing, mailing, long distance telephone and staff;

Table of Contents

fees and expenses associated with independent audits and outside legal costs;

costs associated with our reporting and compliance obligations under the 1940 Act, the 1958 Act and applicable federal and state securities laws; and

all other expenses incurred by either the Administrator or us in connection with administering our business, including payments under our Administration Agreement that will be based upon our allocable portion of overhead, and other expenses incurred by the Administrator in performing its obligations under our Administration Agreement, including rent and our allocable portion of the costs of compensation and related expenses of our chief compliance officer, chief financial officer and their respective staffs.

PORTFOLIO AND INVESTMENT ACTIVITY

As of December 31, 2010, our portfolio totaled \$704.3 million and consisted of \$277.6 million of senior secured loans, \$101.5 million of second lien secured debt, \$266.8 million of subordinated debt and \$58.4 million of preferred and common equity investments. Our portfolio consisted of 52% fixed rate investments, 34% variable rate investments with a LIBOR or prime floor and 14% variable rate investments. Overall, the portfolio had an unrealized appreciation of \$26.7 million. Our overall portfolio consisted of 45 companies with an average investment size of \$15.7 million, a weighted average yield on debt investments of 13.4%, and was invested 40% in senior secured loans, 14% in second lien secured debt, 38% in subordinated debt and 8% in preferred and common equity investments.

As of September 30, 2010, our portfolio totaled \$664.7 million and consisted of \$234.6 million of senior secured loans, \$156.7 million of second lien secured debt, \$223.9 million of subordinated debt and \$49.5 million of preferred and common equity investments. Our portfolio consisted of 49% fixed-rate investments, 26% variable rate investments with a LIBOR or prime floor and 25% variable rate investments. Overall, the portfolio had an unrealized appreciation of \$8.0 million. Our overall portfolio consisted of 43 companies with an average investment size of \$15.5 million, a weighted average yield on debt investments of 12.7%, and was invested 35% in senior secured loans, 24% in second lien secured debt, 34% in subordinated debt and 7% in preferred and common equity investments.

For the three months ended December 31, 2010, we invested \$99.9 million in six new portfolio companies and one existing portfolio company with a weighted average yield on debt investments of 15.0% (yield on debt investments, excluding value of attached equity, was 14.0%). Sales and repayments of long-term investments for the three months ended December 31, 2010 totaled \$85.5 million.

For the three months ended December 31, 2009, we invested \$50.5 million in six new and two existing portfolio companies with a weighted average yield on debt investments of 12.8%. Sales and repayments of long term investments for the three months ended December 31, 2009 totaled \$16.8 million.

CRITICAL ACCOUNTING POLICIES

The discussion of our financial condition and results of operation is based upon our consolidated financial statements, which have been prepared in accordance with generally accepted accounting principles (GAAP). The preparation of these consolidated financial statements requires management to make estimates and assumptions that affect the reported amounts of assets, liabilities, revenues and expenses. Changes in the economic environment, financial markets and any other parameters used in determining such estimates could cause actual results to differ. In addition to the discussion below, we describe our critical accounting policies in the notes to our consolidated financial statements.

Valuation of Portfolio Investments

Our board of directors generally uses market quotations to assess the value of our investments for which market quotations are readily available. We obtain these market values from independent pricing services or at

S-17

Table of Contents

the bid prices obtained from at least two broker/dealers if available, otherwise by a principal market maker or a primary market dealer. If the board of directors has a bona fide reason to believe any such market quote does not reflect the fair value of an investment, it may independently value such investments by using the valuation procedure that it uses with respect to assets for which market quotations are not readily available. First lien secured debt, subordinated debt and other debt investments with maturities greater than 60 days generally are valued by an independent pricing service or at the bid prices from at least two broker/dealers (if available, otherwise by a principal market maker or a primary market dealer). Investments, of sufficient credit quality, purchased within 60 days of maturity are valued at cost plus accreted discount, or minus amortized premium, which approximates value.

We expect that there will not be readily available market values for most, if not all, of the investments which are or will be in our portfolio, and we value such investments at fair value as determined in good faith by or under the direction of our board of directors using a documented valuation policy, described herein, and a consistently applied valuation process. With respect to investments for which there is no readily available market value, the factors that the board of directors may take into account in pricing our investments at fair value include, as relevant, the nature and realizable value of any collateral, the portfolio company s ability to make payments and its earnings and discounted cash flow, the markets in which the portfolio company does business, comparison to publicly traded securities and other relevant factors. When an external event such as a purchase transaction, public offering or subsequent equity sale occurs, we consider the pricing indicated by the external event to corroborate or revise our valuation. Due to the inherent uncertainty of determining the fair value of investments that do not have a readily available market value, the fair value of our investments may differ significantly from the values that would have been used had a readily available market value existed for such investments, and the differences could be material. See Note 5 to the consolidated financial statements in this prospectus supplement.

With respect to investments for which market quotations are not readily available, or for which market quotations are deemed not reflective of the fair value, our board of directors undertakes a multi-step valuation process each quarter, as described below:

- (1) Our quarterly valuation process begins with each portfolio company or investment being initially valued by the investment professionals of the Investment Adviser responsible for the portfolio investment;
- (2) Preliminary valuation conclusions are then documented and discussed with the management of our Investment Adviser;
- (3) Our board of directors also engages independent valuation firms to conduct independent appraisals of our investments for which market quotations are not readily available or are readily available but deemed not reflective of the fair value of an investment. The independent valuation firm review management s preliminary valuations in light of its own independent assessment and also in light of any market quotations obtained from an independent pricing service, broker, dealer or market maker;
- (4) The audit committee of our board of directors reviews the preliminary valuations of the Investment Adviser and that of the independent valuation firms and responds and supplements the valuation recommendations of the independent valuation firms to reflect any comments; and
- (5) The board of directors discusses the valuations and determines the fair value of each investment in our portfolio in good faith, based on the input of our Investment Adviser, the independent valuation firms and the audit committee.

Fair Value Measurements, as defined under Accounting Standards Codification (ASC) 820, is the price that we would receive upon selling an investment or pay to transfer a liability in an orderly transaction to a market participant in the principal or most advantageous market for the investment or liability. ASC 820 emphasizes that valuation techniques maximize the use of observable market inputs and minimize the use of unobservable inputs. Inputs refer broadly to the assumptions that market participants would use in pricing an

S-18

Table of Contents

asset or liability, including assumptions about risk. Inputs may be observable or unobservable. Observable inputs are inputs that reflect the assumptions market participants would use in pricing an asset or liability developed based on market data obtained from sources independent of PennantPark Investment. Unobservable inputs are inputs that reflect the assumptions market participants would use in pricing an asset or liability developed based on the best information available at the time.

ASC 820 classifies the inputs used to measure these fair values into the following hierarchies:

Level 1: Inputs that are quoted prices (unadjusted) in active markets for identical assets or liabilities, accessible by us at the measurement date.

Level 2: Inputs that are quoted prices for similar assets or liabilities in active markets, or that are quoted prices for identical or similar assets or liabilities in markets that are not active and inputs that are observable for the asset or liability, either directly or indirectly, for substantially the full term, if applicable, of the financial instrument.

Level 3: Inputs that are unobservable for an asset or liability because they are based on our own assumptions about how market participants would price the asset or liability.

A financial instrument s categorization within the valuation hierarchy is based upon the lowest level of input that is significant to the fair value measurement. Generally, most of our investments and long-term credit facility are classified as Level 3.

The inputs into the determination of fair value may require significant management judgment or estimation. Even if observable market data are available, such information may be the result of consensus pricing information or broker quotes which include a disclaimer that the broker would not be held to such a price in an actual transaction. The non-binding nature of consensus pricing and/or quotes accompanied by disclaimer would result in classification as Level 3 information, assuming no additional corroborating evidence was available.

A review of fair value hierarchy classifications is conducted on a quarterly basis. Changes in the observability of valuation inputs may result in a reclassification for certain financial assets or liabilities. Reclassifications impacting Level 3 of the fair value hierarchy are reported as transfers in or out of the Level 3 category as of the end of the quarter in which the reclassifications occur.

In addition to using the above inputs in cash and cash equivalents, investments and long-term credit facility valuations, PennantPark Investment employs the valuation policy approved by its board of directors that is consistent with ASC 820 (See Note 2 to our consolidated financial statements in this prospectus supplement). Consistent with our valuation policy, PennantPark Investment evaluates the source of inputs, including any markets in which its investments are trading, in determining fair value.

Our investments are generally structured as debt and equity investments in the form of senior secured loans, mezzanine debt and equity co-investments. The transaction price, excluding transaction costs, is typically the best estimate of fair value at inception. When evidence supports a subsequent change to the carrying value of an investment from the original transaction price, adjustments are made to reflect the expected exit values. Ongoing reviews by our Investment Adviser and independent valuation firms are based on an assessment of each underlying investment, incorporating valuations that consider the evaluation of financing and sale transactions with third parties, expected cash flows and market-based information, including comparable transactions and performance multiples, among other factors. These non-public investments are included in Level 3 of the fair value hierarchy.

Revenue Recognition

We record interest income on an accrual basis to the extent that we expect to collect such amounts. For loans and debt investments with contractual PIK interest which represents contractual interest accrued and added to the loan balance that generally becomes due at maturity, we will generally not accrue PIK interest if the

S-19

Table of Contents

portfolio company valuation indicates that such PIK interest is not collectible. We do not accrue as a receivable interest on loans and debt investments if we determine that it is probable that we will not be able to collect such interest. Loan origination fees, original issue discount, market discount or premium and deferred financing costs on our debt are capitalized, and we then amortize such amounts as interest income or expense as applicable. We record contractual prepayment premiums on loans and debt investments as income. Dividend income, if any, is recognized on an accrual basis on the ex-dividend date to the extent that we expect to collect such amounts.

Net Realized Gains or Losses and Net Change in Unrealized Appreciation or Depreciation

We measure realized gains or losses by the difference between the net proceeds from the repayment or sale and the amortized cost basis of the investment, using the specific identification method, without regard to unrealized appreciation or depreciation previously recognized, but considering unamortized upfront fees and prepayment penalties. Net change in unrealized appreciation or depreciation reflects the change in portfolio investment values during the reporting period, including any reversal of previously recorded unrealized appreciation or depreciation, when gains or losses are realized.

Payment-in-Kind Interest or PIK

We have investments in our portfolio which contain a PIK interest provision. PIK interest is added to the principal balance of the investment and is recorded as income. For us to maintain our status as a RIC, substantially all of this income must be paid out to stockholders in the form of dividends, even though we have not collected any cash with respect to PIK securities.

Federal Income Taxes

We operate so as to qualify to maintain our election to be taxed as a RIC under Subchapter M of the Code and intend to continue to do so. In order to qualify as a RIC and to not be subject to corporate-level tax on income, we are required, under Subchapter M of the Code, to distribute at least 90% of the sum of our ordinary income and realized net short-term capital gains, if any to our stockholders on an annual basis. Although not required for us to maintain our RIC tax status, we must also distribute an amount at least equal to the sum of 98% of our ordinary income (during each calendar year) plus 98.2% of our net capital gains (during each 12 month period ending on October 31) to avoid a 4% excise tax.

Because federal income tax regulations differ from GAAP, distributions in accordance with tax regulations may differ from net investment income and realized gains recognized for financial reporting purposes. Differences may be permanent or temporary. Permanent differences are reclassified among capital accounts in the financial statements to reflect their tax character. Temporary differences arise when certain items of income, expense, gain or loss are recognized at some time in the future. Differences in classification may also result from the treatment of short-term gains as ordinary income for tax purposes.

RESULTS OF OPERATIONS

Set forth below are the results of operations for the three months ended December 31, 2010 and 2009.

Investment Income

Investment income for the three months ended December 31, 2010 was \$20.0 million and was primarily attributable to \$7.3 million from senior secured loans, \$3.2 million from second lien secured debt investments and \$7.4 million from subordinated debt investments. This compares to investment income for the three months ended December 31, 2009, which was \$13.6 million, and was primarily attributable to \$3.5 million from senior secured loans, \$3.2 million from second lien secured debt investments and \$5.4 million from subordinated debt

S-20

Table of Contents

investments. The remaining investment income for the three months ended December 31, 2010 and 2009 was primarily attributed to interest income from net accretion of discount and amortization of premium. The increase in investment income compared with the same period in the prior year is due to the growth of our portfolio and by rotation out of lower yielding investments.

Expenses

Expenses for the three months ended December 31, 2010, totaled \$8.8 million. Base management fee for the same period totaled \$3.5 million, performance-based incentive fee totaled \$2.8 million, credit facility and SBA debentures related expenses totaled \$1.1 million, general and administrative expenses totaled \$1.3 million, and excise taxes totaled \$0.1 million. This compares to expenses for the three months ended December 31, 2009, which totaled \$6.4 million. Base management fee for the same period totaled \$2.5 million, performance-based incentive fee totaled \$1.8 million, credit facility related expenses totaled \$0.8 million, general and administrative expenses totaled \$1.1 million and excise taxes totaled \$0.1 million. The increase in expenses is due to the growth of the portfolio and net investment income.

Net Investment Income

Net investment income totaled \$11.2 million, or \$0.31 per share, for the three months ended December 31, 2010, and \$7.2 million, or \$0.28 per share, for the three months ended December 31, 2009.

Net Realized Gains or Losses

Sales and repayments of long-term investments for the three months ended December 31, 2010 totaled \$85.5 million and realized gains totaled \$2.3 million due to sales and repayments of our debt investments. Sales and repayments of long-term investments totaled \$16.8 million and net realized losses totaled \$16.6 million for the three months ended December 31, 2009.

Net Change in Unrealized Appreciation or Depreciation on Investments and Credit Facility

For the three months ended December 31, 2010 and 2009, our investments had a net change in unrealized appreciation of \$18.7 million and \$23.9 million, respectively. The decrease in the net change in unrealized appreciation compared to the prior year is the result of the changes in the leveraged credit markets over the comparable period. On December 31, 2010 and September 30, 2010, net unrealized appreciation on investments totaled \$26.7 million and \$8.0 million, respectively.

For the three months ended December 31, 2010 and 2009, our long-term credit facility had a net change in unrealized appreciation of \$6.6 million and \$5.8 million, respectively. Net change in unrealized appreciation on our credit facility over the prior year is the result of it approaching maturity. On December 31, 2010 and September 30, 2010, net unrealized depreciation on our long-term credit facility totaled \$7.4 million and \$14.0 million, respectively.

Net Increase in Net Assets Resulting from Operations

Net increase in net assets resulting from operations totaled \$25.5 million, or \$0.71 per share, for the three months ended December 31, 2010. This compares to a net increase in net assets resulting from operations which totaled \$8.7 million, or \$0.34 per share, for the three months ended December 31, 2009. This increase in net assets from operations is due to the continued growth in net investment income as a result of growing our portfolio offset by the appreciation in the value of our credit facility as it approaches maturity.

S-21

LIQUIDITY AND CAPITAL RESOURCES

Our liquidity and capital resources are derived from our credit facility, SBA debentures and cash flows from operations, including investment sales and repayments, and income earned. Our primary use of funds from operations includes investments in portfolio companies and other operating expenses we incur. We used, and expect to continue to use, these capital resources as well as proceeds from rotation out of our portfolio and from public and private offerings of securities to finance our investment objectives.

As of December 31, 2010 and September 30, 2010, we had \$44.2 million and \$66.9 million, respectively, of unused borrowing capacity under our credit facility, subject to maintenance of the applicable total assets to debt ratio of 200%, maintenance of a blended percentage of the values of our portfolio companies and restrictions on certain payments and issuance of debt.

On June 25, 2007, PennantPark Investment entered into its credit facility, among us, various lenders and SunTrust Bank, as administrative agent for the lenders. SunTrust Robinson Humphrey Capital Markets acted as the joint lead arranger and JPMorgan Chase (Chase Lincoln First Commercial as successor in interest of Bear Stearns Corporate Lending Inc.) acted as joint lead arranger and syndication agent. As of December 31, 2010 and September 30, 2010, there were \$255.8 million and \$233.1 million (including a \$5.2 million temporary draw) in outstanding borrowings under the credit facility, with a weighted average interest rate at the time of 1.28% and 1.34%, exclusive of the fee on undrawn commitment of 0.20%, respectively.

Under the credit facility, the lenders agreed to extend us credit in an initial aggregate principal or face amount not exceeding \$300.0 million at any one time outstanding. The credit facility is a five-year revolving facility (with a stated maturity date of June 25, 2012) and is secured by substantially all of our investment portfolio assets, except for those assets of SBIC LP. Pricing of borrowings under our credit facility is set at 100 basis points over LIBOR.

The credit facility contains affirmative and restrictive covenants, including but not limited to maintenance of a minimum shareholders equity of the greater of (i) 40% of the total assets of PennantPark Investment and its subsidiaries as of the last day of any fiscal quarter and (ii) the sum of (A) \$120,000,000 plus (B) 25% of the net proceeds from the sale of equity interests in PennantPark Investment and its subsidiaries after the closing date of the credit facility and maintenance of a ratio of total assets (less total liabilities other than indebtedness) to total indebtedness, in each case of PennantPark Investment, of not less than 2.0:1.0 (excluding any exemptive relief granted by the SEC with respect to the indebtedness of any SBIC subsidiary). In addition to the asset coverage ratio described in the preceding sentence, borrowings under our credit facility (and the incurrence of certain other permitted debt) are subject to compliance with a borrowing base that applies different advance rates to different types of assets in PennantPark Investment s portfolio. As of December 31, 2010, we were in compliance with the terms of our credit facility.

We may raise additional equity or debt capital through both registered offerings off a shelf registration and private offerings of securities, by securitizing a portion of our investments or borrowing from the SBA through our SBIC subsidiary, among other considerations. Any future additional debt capital we incur, to the extent it is available under current credit market conditions, may be issued at a higher cost and on less favorable terms and conditions than our current credit facility. We continuously monitor conditions in the credit markets and seek opportunities to enhance our debt structure as our credit facility matures in June 2012. Furthermore, our availability under the credit facility depends on various covenants and restrictions discussed in the preceding paragraph. The primary uses of existing funds and any funds raised in the future is expected to be for repayment of indebtedness, investments in portfolio companies, cash distributions to our shareholders and other general corporate purposes. See Recent Developments for more information.

For the three months ended December 31, 2010, we did not sell shares of our common stock. This compares to selling 0.4 million shares for \$3.3 million for the same period in the prior year. Any sale or other issuance of

S-22

Table of Contents

shares of our common stock at a price below net asset value per share has resulted and will continue to result in an immediate dilution to our stockholder s interest in our common stock and a reduction of our net asset value per share.

As of December 31, 2010, we had committed \$50.0 million to SBIC LP, funded SBIC LP with equity capital of \$50.0 million, had SBA debentures outstanding of \$30.0 million with a weighted average interest rate at the time of 0.96%, exclusive of 3.43% of upfront fees and had \$70 million remaining unused borrowing capacity subject to customary regulatory requirements. As of September 30, 2010, we had committed \$50.0 million to SBIC LP, funded SBIC LP with equity capital of \$14.5 million, had SBA debentures outstanding of \$14.5 million with a weighted average interest rate at the time of 0.84%, exclusive of 3.43% of upfront fees, and had \$19 million remaining unused borrowing capacity. SBA debentures are non-recourse to us, have a 10-year maturity, and may be prepaid at any time without penalty. The interest rate of SBA debentures is fixed at the time of issuance, often referred to as pooling, at a market-driven spread over 10-year U.S. Treasury Notes. SBA current regulations limit the amount that SBIC LP may borrow to a maximum of \$150 million, which is up to twice its potential regulatory capital. This means that SBIC LP may access the maximum borrowing if it has \$75 million in regulatory capital.

As of December 31, 2010, SBIC LP had a debenture commitment from the SBA in the amount of \$100.0 million with \$30.0 million outstanding. Of the \$30.0 million of SBA debentures outstanding, \$0.5 million is fixed for 10-years with a rate of 3.50% (inclusive of the SBA annual fee) and \$29.5 million is temporary financing currently bearing a weighted average rate of 0.92% that will reset to a market-driven rate in March 2011 and will remain fixed thereafter for 10 years.

The SBIC program is designed to stimulate the flow of capital into eligible businesses. Under SBA regulations, SBIC LP is subject to regulatory requirements including making investments in SBA eligible businesses, investing at least 25% of regulatory capital in eligible smaller businesses, as defined under the 1958 Act, placing certain limitations on the financing terms of investments, prohibiting investment in certain industries, requiring capitalization thresholds that limit distributions to us, and is subject to periodic audits and examinations. As of December 31, 2010, SBIC LP was in compliance with its regulatory requirements.

In connection with the filing of its SBA license application, PennantPark Investment has applied for exemptive relief from the SEC to permit us to exclude the debt of SBIC LP from our consolidated asset coverage ratio. There can be no assurance that we will be able to capitalize SBIC LP with sufficient regulatory capital to borrow the maximum amount available or that we will receive an exemptive relief from the SEC with respect to the SBA-guaranteed debentures.

If we are granted exemptive relief, our ratio of total assets on a consolidated basis to outstanding to indebtedness may be greater than 200% which, while providing increased investment flexibility, would also increase our exposure to risks associated with leverage.

As of December 31, 2010, we had approximately \$60 million of assets bearing a coupon of 9% or lower. We will seek to rotate these assets into new higher yielding investments over time.

Our operating activities used cash of \$27.3 million for the three months ended December 31, 2010, and our financing activities provided cash of \$28.5 million for the same period, primarily from net borrowings under the credit facility and SBA debentures.

Our operating activities used cash of \$45.1 million for the three months ended December 31, 2009, and our financing activities provided cash of \$18.9 million for the same period, primarily from proceeds on issuance of common stock and net borrowings on our credit facility.

S-23

Contractual Obligations

A summary of our significant contractual payment obligations as of December 31, 2010 including, but not limited to, borrowings under our multi-currency \$300.0 million, five-year, revolving credit facility maturing in June 2012 and other contractual obligations are as follows:

	Payments due by period (in millions)					
	T-4-1	Less than	1-3	3-5		e than
	Total	1 year	years	years		ears
Senior secured revolving credit facility ⁽¹⁾	\$ 255.8	\$	\$ 255.8	\$	\$	
SBA debentures ⁽²⁾	30.0					30.0
Subtotal debt outstanding ⁽³⁾	285.8		255.8			30.0
Unfunded investments ⁽⁴⁾	18.6		18.6			
Total contractual obligations	\$ 304.4	\$	\$ 274.4	\$	\$	30.0

- (1) As of December 31, 2010, we had \$44.2 million of unused borrowing capacity under our credit facility, subject to maintenance of the applicable total assets to debt ratio of 200%, maintenance of a blended percentage of the values of our portfolio companies and restrictions on certain payments and issuance of debt.
- (2) As of December 31, 2010, SBIC LP had \$70.0 million of unused borrowing capacity under SBIC LP s commitment from the SBA and \$29.5 million of SBA debentures that will have a rate reset in March 2011.
- (3) The weighted average interest rate on the total debt outstanding as of December 31, 2010 is 1.25% exclusive of the fee on the undrawn commitment of 0.20% on the credit facility and 3.43% of upfront fees on SBIC LP s SBA debentures.
- (4) Unfunded debt investments described in the Consolidated Statement of Assets and Liabilities represent unfunded delayed draws on investments in first lien secured debt and subordinated debt investments.

We have entered into certain contracts under which we have material future commitments. Under our Investment Management Agreement, which was renewed in February 2011, PennantPark Investment Advisers serves as our investment adviser in accordance with the terms of that Investment Management Agreement. PennantPark Investment, through the Investment Adviser, provides similar services to SBIC LP under its investment management agreement with us. The SBIC LP investment management agreement does not affect the management or incentive fees that we pay to the Investment Adviser on a consolidated basis. Payments under our Investment Management Agreement in each reporting period is equal to (1) a management fee equal to a percentage of the value of our gross assets and (2) an incentive fee based on our performance. See Note 3 to the consolidated financial statements in this prospectus supplement.

Under our Administration Agreement, which was renewed in February 2011, PennantPark Investment Administration furnishes us with office facilities and administrative services necessary to conduct our day-to-day operations. PennantPark Investment, through the Administrator, provides similar services to SBIC LP under its administration agreement, which is intended to have no effect on the consolidated administration fee. If requested to provide managerial assistance to our portfolio companies, we or PennantPark Investment Administration will be paid an additional amount based on the services provided, which amount will not in any case exceed the amount we receive from the portfolio companies for such services. Payment under our Administration Agreement is based upon our allocable portion of the Administrator s overhead in performing its obligations under our Administration Agreement, including rent, technology systems, insurance and our allocable portion of the costs of our chief compliance officer, chief financial officer and their respective staffs. See Note 3 to the consolidated financial statements in this prospectus supplement.

If any of our contractual obligations discussed above are terminated, our costs under new agreements that we enter into may increase. In addition, we will likely incur significant time and expense in locating alternative parties to provide the services we expect to receive under our Investment Management Agreement and our Administration Agreement. Any new Investment Management Agreement would also be subject to approval by our stockholders.

S-24

Table of Contents

Off-Balance Sheet Arrangements

We currently engage in no off-balance sheet arrangements, including any risk management of commodity pricing or other hedging practices.

Distributions

In order to qualify as a RIC and to not be subject to corporate-level tax on income, we are required, under Subchapter M of the Code, to distribute at least 90% of the sum of our ordinary income and realized net short-term capital gains, if any, to our stockholders on an annual basis. Although not required for us to maintain our RIC tax status, we must also distribute an amount at least equal to the sum of 98% of our ordinary income (during each calendar year) plus 98.2% of our net capital gains (during each 12 month period ending on October 31) to avoid a 4% excise tax. For the three months ended December 31, 2010 and 2009, we have elected to retain a portion of our calendar year income and record an excise tax of \$0.1 million and \$0.1 million, respectively.

During the three months ended December 31, 2010 and 2009, we declared distributions of \$0.26 and \$0.25 per share, respectively, for total distributions of \$9.4 million and \$6.5 million, respectively. We monitor available net investment income to determine if a tax return of capital may occur for the fiscal year. To the extent our taxable earnings fall below the total amount of our distributions for any given fiscal year, a portion of those distributions may be deemed to be a tax return of capital to our common stockholders. Tax characteristics of all distributions will be reported to stockholders on Form 1099-DIV after the end of the calendar year.

We intend to continue to distribute quarterly dividends to our stockholders. Our quarterly dividends, if any, are determined by our board of directors

We can offer no assurance that we will achieve results that will permit the payment of any cash distributions and, if we issue senior securities, we will be prohibited from making distributions if doing so causes us to fail to maintain the asset coverage ratios stipulated by the 1940 Act or if distributions are limited by the terms of any of our borrowings.

We maintain an opt out dividend reinvestment plan for our common stockholders. As a result, if we declare a dividend, then stockholders cash dividends will be automatically reinvested in additional shares of our common stock, unless they specifically opt out of the dividend reinvestment plan so as to receive cash dividends.

In January 2010, the Internal Revenue Service issued a revenue procedure that temporarily allows a RIC to distribute its own stock as a dividend for the purpose of fulfilling its distribution requirements. Pursuant to this revenue procedure, a RIC may treat a distribution of its own stock as a dividend if (1) the stock is publicly traded on an established securities market, (2) the distribution is declared with respect to a taxable year ending on or before December 31, 2011 and (3) each shareholder may elect to receive his or her entire distribution in either cash or stock of the RIC subject to a limitation on the aggregate amount of cash to be distributed to all shareholders, which must be at least 10% of the aggregate declared distribution. If too many shareholders elect to receive cash, each shareholder electing to receive cash will receive a pro rata amount of cash (with the balance of the distribution paid in stock). In no event will any shareholder electing to receive cash receive less than 10% of his or her entire distribution in cash. We have not elected to distribute stock as a dividend but reserve the right to do so.

We may not be able to achieve operating results that will allow us to make dividends and distributions at a specific level or to increase the amount of these dividends and distributions from time to time. In addition, we may be limited in our ability to make dividends and distributions due to the asset coverage test for borrowings applicable to us as a business development company under the 1940 Act and/or due to provisions in future credit

S-25

Table of Contents

facilities. If we do not distribute a certain percentage of our income annually, we will suffer adverse tax consequences, including possible loss of RIC status. We cannot assure stockholders that they will receive any dividends and distributions at a particular level.

Quantitative And Qualitative Disclosures About Market Risk

We are subject to financial market risks, including changes in interest rates. During the period covered by this report, many of the loans in our portfolio had floating interest rates. These loans are usually based on a floating LIBOR rate and typically have durations of three months, after which they reset to current market interest rates.

Assuming that the balance sheet as of December 31, 2010 was to remain constant, and no actions were taken to alter the existing interest rate sensitivity, a hypothetical immediate 1% change in interest rates may affect net income by more than 1% over a one-year horizon. Although management believes that this measure is indicative of our sensitivity to interest rate changes, it does not adjust for potential changes in the credit market, credit quality, size and composition of the assets on the balance sheet and other business developments that could affect net increase in net assets resulting from operations, or net income. Accordingly, no assurances can be given that actual results would not differ materially from the statement above.

Because we borrow money to make investments, our net investment income is dependent upon the difference between the rate at which we borrow funds and the rate at which we invest these funds. In periods of declining interest rates, our cost of funds would decrease, which may reduce our net investment income. As a result, there can be no assurance that a significant change in market interest rates will not have a material adverse effect on our net investment income.

We may hedge against interest rate fluctuations by using standard hedging instruments such as futures, options and forward contracts subject to the requirements of the 1940 Act. While hedging activities may insulate us against adverse changes in interest rates, they may also limit our ability to participate in benefits of lower interest rates with respect to our portfolio of investments with fixed interest rates. During the periods covered by this Report, we did not engage in interest rate hedging activities.

S-26

UNDERWRITING

We intend to offer the shares through the underwriters named in the table below. Morgan Stanley & Co. Incorporated, J.P. Morgan Securities LLC and Stifel, Nicolaus & Company, Incorporated are acting as joint bookrunners and representatives of the several underwriters. Subject to the terms and conditions described in an underwriting agreement among us and the underwriters, we have agreed to sell to the underwriters, and each underwriter has severally agreed to purchase from us, the number of shares set forth opposite the underwriter s name.

Underwriter Names	Number of Shares
Morgan Stanley & Co. Incorporated	
J.P. Morgan Securities LLC	
Stifel, Nicolaus & Company, Incorporated	
FBR Capital Markets & Co.	
Keefe, Bruyette & Woods, Inc.	
Ladenburg Thalmann & Co. Inc.	
RBC Capital Markets, LLC	
Total	7,500,000

The underwriting agreement provides that the obligations of the underwriters to purchase the shares included in this offering are subject to certain conditions precedent, including the absence of any material adverse change in our business and the receipt of certain certificates, opinions and letters from us, our counsel and our independent registered public accounting firm. The underwriters are committed to purchase all shares included in this offering, other than those shares covered by the over-allotment option described below, if they purchase any of the shares. The underwriters reserve the right to withdraw, cancel or modify offers to the public and to reject orders in whole or in part.

We have agreed to indemnify the underwriters against certain liabilities, including liabilities under the Securities Act, or to contribute to payments the underwriters may be required to make in respect of those liabilities.

Commissions and Discounts

The underwriters have advised us that they propose initially to offer the shares to the public at the public offering price on the cover page of this prospectus supplement and to dealers at that price less a concession not in excess of \$ per share. The underwriters may allow, and the dealers may reallow, a discount not in excess of \$ per share to other dealers. After the public offering, the public offering price, concession and discount may be changed.

The following table shows the per share and total underwriting discounts and commissions we will pay to the underwriters assuming both no exercise and full exercise of the underwriters overallotment option to purchase up to an additional 1,125,000 shares.

	Per Share	Without Option	With Option
Public offering price	\$	\$	\$
Underwriting discount	\$	\$	\$
Proceeds to PennantPark Investment Corporation (before offering expenses of			
\$325,000)	\$	\$	\$

Overallotment Option

We have granted an option to the underwriters to purchase up to 1,125,000 additional shares at the public offering price less the underwriting discount. The underwriters may exercise this option for 30 days from the date of this prospectus supplement solely to cover any overallotments. If the underwriters exercise this option, they will be obligated, subject to conditions contained in the underwriting agreement, to purchase the additional shares approximately proportionate to that underwriter s initial purchase commitment.

No Sales of Similar Securities

We have agreed, with exceptions, not to sell or transfer any common stock for 90 days after the date of this prospectus without first obtaining the written consent of Morgan Stanley & Co. Incorporated, J.P. Morgan Securities LLC and Stifel, Nicolaus & Company, Incorporated.

Our executive officers and directors, PennantPark Investment Advisers, LLC, and Pennant Park Investment Administration, LLC have agreed, with exceptions, not to sell or transfer any common stock for 90 days after the date of this prospectus supplement without first obtaining the written consent of Morgan Stanley & Co. Incorporated, J.P. Morgan Securities LLC and Stifel, Nicolaus & Company, Incorporated. Specifically, we and these other individuals and entities have agreed not to directly or indirectly:

offer, pledge, sell or contract to sell any common stock;

sell any option or contract to purchase any common stock;

purchase any option or contract to sell any common stock;

grant any option, right or warrant for the sale of any common stock;

lend or otherwise dispose of or transfer any common stock;

request or demand that we file a registration statement related to the common stock; or

enter into any swap or other agreement that transfers, in whole or in part, the economic consequence of ownership of any common stock whether any such swap or transaction is to be settled by delivery of shares or other securities, in cash or otherwise.

This lockup provision applies to common stock and to securities convertible into or exchangeable or exercisable for or repayable with common stock. It also applies to common stock owned now or acquired later by the person executing the agreement or for which the person executing the agreement later acquires the power of disposition.

Quotation on the NASDAQ Global Select Market

Our common stock is quoted on The NASDAQ Global Select Market under the symbol PNNT .

Price Stabilization and Short Positions

Until the distribution of the shares is completed, SEC rules may limit the underwriters from bidding for and purchasing our common stock. However, the underwriters may engage in transactions that stabilize the price of the common stock, such as bids or purchases to peg, fix or maintain that price.

If the underwriters create a short position in the common stock in connection with the offering, (i.e., if they sell more shares than are listed on the cover of this prospectus supplement), the underwriters may reduce that short position by purchasing shares in the open market. The underwriters may also elect to reduce any short position by exercising all or part of the overallotment option described above. In making this determination, the underwriters will consider, among other things, the price of shares available for purchase in the open market

S-28

Table of Contents

compared to the price at which the underwriters may purchase shares through the overallotment option. Purchases of the common stock to stabilize its price or to reduce a short position may cause the price of the common stock to be higher than it might be in the absence of such purchases.

Neither we nor the underwriters make any representation or prediction as to the magnitude of any effect that the transactions described above may have on the price of the common stock. In addition, neither we nor the underwriters make any representation that the underwriters will engage in these transactions or that these transactions, once commenced, will not be discontinued without notice.

Electronic Delivery

The underwriters may make prospectuses available in electronic (PDF) format. A prospectus in electronic (PDF) format may be made available on a web site maintained by the underwriters, and the underwriters may distribute such prospectuses electronically. The underwriters may allocate a limited number of shares for sale to their online brokerage customers.

Other Relationships

The underwriters and their affiliates have provided in the past to PennantPark Investment and may provide from time to time in the future in the ordinary course of their business certain commercial banking, financial advisory, investment banking and other services to PennantPark Investment for which they will be entitled to receive separate fees. In particular, the underwriters or their affiliates may execute transactions with or on behalf of PennantPark Investment. In addition, the underwriters or their affiliates may act as arrangers, underwriters or placement agents for companies whose securities are sold to PennantPark Investment.

The underwriters or their affiliates may also trade in our securities, securities of our portfolio companies or other financial instruments related thereto for their own accounts or for the account of others and may extend loans or financing directly or through derivative transactions to PennantPark Investment or any of the portfolio companies.

We may purchase securities of third parties from the underwriters or their affiliates after the offering. However, we have not entered into any agreement or arrangement regarding the acquisition of any such securities, and we may not purchase any such securities. We would only purchase any such securities if, among other things, we identified securities that satisfied our investment needs and completed our due diligence review of such securities.

After the date of this prospectus supplement, the underwriters and their affiliates may from time to time obtain information regarding specific portfolio companies or us that may not be available to the general public. Any such information is obtained by the underwriters and their affiliates in the ordinary course of its business and not in connection with the offering of the common stock. In addition, after the offering period for the sale of our common stock, the underwriters or their affiliates may develop analyses or opinions related to PennantPark Investment or our portfolio companies and buy or sell interests in one or more of our portfolio companies on behalf of their proprietary or client accounts and may engage in competitive activities. There is no obligation on behalf of these parties to disclose their respective analyses, opinions or purchase and sale activities regarding any portfolio company or regarding PennantPark Investment to our stockholders.

Affiliates of certain of the underwriters serve as lenders under our credit facility. Some of the underwriters and their affiliates were underwriters in connection with our initial public offering and follow-on public offerings for which they received customary fees. Affiliates of the underwriters may receive part of the proceeds of the offering by reason of the repayment of certain amounts outstanding under our credit facility.

The principal business address of the underwriters are: Morgan Stanley & Co. Incorporated is 1585 Broadway, New York, NY 10036; J.P. Morgan Securities LLC is 383 Madison Ave., New York, NY 10179; and Stifel, Nicolaus & Company, Incorporated is One Financial Plaza, 501 N. Broadway, St. Louis, MO 63102.

S-29

MANAGEMENT

Our business and affairs are managed under the direction of our board of directors. The board of directors currently consists of five members, four of whom are not interested persons of PennantPark Investment as defined in Section 2(a) (19) of the 1940 Act. We refer to these individuals as our independent directors. Our board of directors elects our officers, who serve at the discretion of the board of directors. Below is a summary of our board Composition and Leadership Structure. See Management in the accompanying prospectus for more information.

Board of Directors Composition and Leadership Structure.

The 1940 Act requires that at least a majority of the Company's directors not be interested persons (as defined in the 1940 Act) of the Company. Currently, four of the Company's five directors are Independent Directors; however the Chairman of the Board of Directors is an interested person of the Company. The Independent Directors believe that the combined position of Chief Executive Officer of the Company and Chairman of the Board of Directors of the Company results in greater efficiencies in managing the Company by eliminating the need to transfer substantial information quickly and repeatedly between the Chief Executive Officer and the Chairman, and the ability to capitalize on the specialized knowledge acquired from the duties of the roles. The Board of Directors has not identified a lead Independent Director; however, it has determined that its leadership structure, in which 80% of the directors are Independent Directors and, as such are not affiliated with the Adviser or PennantPark Investment Administration, LLC (the Administrator), is appropriate in light of the services that the Adviser and the Administrator provides to the Company and the potential conflicts of interest that could arise from these relationships.

Portfolio Managers Biographical Information.

Our Investment Adviser has experienced investment professionals who are partners of the firm. These senior investment professionals of the Investment Adviser have worked together for many years, and average over 20 years of experience in the mezzanine lending, leveraged finance, distressed debt and private equity businesses. In addition, our senior investment professionals have been involved in originating, structuring, negotiating, managing and monitoring investments in each of these businesses across economic and market cycles. We believe this experience and history has resulted in a strong reputation with financial sponsors, management teams, investment bankers, attorneys and accountants, which provides us with access to substantial investment opportunities across the capital markets. Below is a summary of their biographical information.

See Management, Certain Relationships and Transactions Investment Management Agreement, and Risk Factors-Risks Relating to our Business and Structure in the accompanying prospectus for more information.

Arthur H. Penn, Founder, Chief Executive Officer and Chairman of the board of directors. Mr. Penn became the Chief Executive Officer and a Director of PennantPark Investment at its inception in January 2007. He also founded and became Managing Member of PennantPark Investment Advisers in January 2007. Mr. Penn co-founded Apollo Investment Management in 2004, where he was a Managing Partner from 2004 to 2006. He also served as Chief Operating Officer of Apollo Investment Corporation from its inception in 2004 to 2006 and served as President and Chief Operating Officer of that company in 2006. Mr. Penn was formerly a Managing Partner of Apollo Value Fund L.P. (formerly Apollo Distressed Investment Fund, L.P.) from 2003 to 2006. From 2002 to 2003, prior to joining Apollo, Mr. Penn was a Managing Director of CDC-IXIS Capital Markets. Mr. Penn previously served as Global Head of Leveraged Finance at UBS Warburg LLC (now UBS Investment Bank) from 1999 through 2001. Prior to joining UBS Warburg, Mr. Penn was Global Head of Fixed Income Capital markets for BT Securities and BT Alex. Brown Incorporated from 1994 to 1999. From 1992 to 1994, Mr. Penn served as Head of High-Yield Capital Markets at Lehman Brothers.

Salvatore Giannetti III became Partner of PennantPark Investment Advisers in February 2007. Mr. Giannetti was most recently Partner in the private equity firm Wilton Ivy Partners since 2004. He was a Managing Director at UBS Securities LLC in its Financial Sponsors and Leveraged Finance Group from 2000 to 2001. From 1997 to 2000, Mr. Giannetti was a Managing Director in the Investment Banking Division at Deutsche Bank (joining BT

S-30

Table of Contents

Securities and BT Alex Brown Inc.). From 1986 to 1997, Mr. Giannetti worked in the Investment Banking, Syndicated Loan & Private Equity groups at Chase Securities Inc. and its predecessor firms, Chemical Securities and Manufacturers Hanover.

P. Whitridge Williams, Jr. became Partner of PennantPark Investment Advisers in March 2007. Mr. Williams was most recently a Managing Director in the Financial Sponsors and Leveraged Finance Group at UBS Securities LLC. Mr. Williams worked at UBS and predecessor firms, including Dillon Read and Co. Inc. from 1996 to 2007. During Mr. Williams tenure at UBS, he spent four years as a senior member of the Telecom, Media and Technology Group.

Jose A. Briones became Partner of PennantPark Investment Advisers in December 2009. Mr. Briones was most recently a Partner of Apollo Investment Management, L.P. and a member of its investment committee since 2006. He was a Managing Director with UBS Securities LLC in the Financial Sponsors and Leveraged Finance Group from 2001 to 2006. Prior to joining UBS he was a Vice President with JP Morgan in the Global Leveraged Finance Group from 1999 to 2001. From 1992 to 1999, Mr. Briones was a Vice President at BT Securities and BT Alex Brown Inc. in the Corporate Finance Department.

LEGAL MATTERS

Certain legal matters regarding the securities offered by this prospectus supplement will be passed upon for PennantPark Investment Corporation by Dechert LLP, Washington, D.C., and Venable LLP, Baltimore, Maryland. Dechert LLP has from time to time represented the underwriters, PennantPark Investment Corporation and the Investment Adviser on unrelated matters. Certain legal matters in connection with the offering will be passed upon for the underwriters by Sutherland Asbill & Brennan LLP, Washington, D.C.

S-31

Table of Contents

Interim Financial Statements

Report of Independent Registered Public Accounting Firm	Page S-33
Consolidated Statements of Assets and Liabilities as of December 31, 2010 (unaudited) and September 30, 2010	S-34
Consolidated Statements of Operations for the three months ended December 31, 2010 and 2009 (unaudited)	S-35
Consolidated Statements of Changes in Net Assets for the three months ended December 31, 2010 and 2009 (unaudited)	S-36
Consolidated Statements of Cash Flows for the three months ended December 31, 2010 and 2009 (unaudited)	S-37
Consolidated Schedules of Investments as of December 31, 2010 (unaudited) and September 30, 2010	S-38
Notes to Consolidated Financial Statements (unaudited)	S-47

S-32

Table of Contents

Report of Independent Registered Public Accounting Firm

To the Board of Directors and Stockholders

PennantPark Investment Corporation and subsidiaries

We have reviewed the accompanying consolidated statement of assets and liabilities of PennantPark Investment Corporation and subsidiaries (the Company), including the consolidated schedules of investments, as of December 31, 2010, and the consolidated statements of operations, changes in net assets, and cash flows for the three month periods ended December 31, 2010 and 2009. These interim consolidated financial statements are the responsibility of the Company s management.

We conducted our review in accordance with standards of the Public Company Accounting Oversight Board (United States). A review of interim financial information consists principally of applying analytical procedures and making inquires of persons responsible for financial and accounting matters. It is substantially less in scope than an audit conducted in accordance with standards of the Public Company Accounting Oversight Board (United States), the objective of which is the expression of an opinion regarding the consolidated financial statements taken as a whole. Accordingly, we do not express such an opinion.

Based on our review, we are not aware of any material modifications that should be made to the consolidated financial statements referred to above for them to be in conformity with U.S. generally accepted accounting principles.

We have previously audited, in accordance with standards of the Public Company Accounting Oversight Board (United States), the consolidated statement of assets and liabilities of PennantPark Investment Corporation and subsidiaries, including the consolidated schedule of investments, as of September 30, 2010; and in our report dated November 17, 2010, we expressed an unqualified opinion on that financial statement and schedule.

New York, New York

February 2, 2011

S-33

PENNANTPARK INVESTMENT CORPORATION AND SUBSIDIARIES

CONSOLIDATED STATEMENTS OF ASSETS AND LIABILITIES

	Dec	cember 31, 2010 (unaudited)	Sep	tember 30, 2010
Assets				
Investments at fair value				
Non-controlled, non-affiliated investments, at fair value (cost \$651,948,035 and				
\$631,280,755, respectively)	\$	680,710,779	\$	641,290,626
Non-controlled, affiliated investments, at fair value (cost \$17,641,671 and \$17,427,648,				
respectively)		15,557,531		15,433,680
Controlled, affiliated investments, at fair value (cost \$8,000,100 and \$8,000,100,				
respectively)		8,000,100		8,000,100
Total Investments, at fair value (cost \$677,589,806 and \$656,708,503, respectively)		704,268,410		664,724,406
Cash and cash equivalents (See Note 8)		3,022,137		1,814,451
Interest receivable		7,357,002		12,814,096
Receivables for investments sold				30,254,774
Prepaid expenses and other assets		2,671,704		1,886,119
		, ,		, ,
Total assets		717,319,253		711,493,846
TOTAL MISSELS		717,517,255		711, 193,010
Liabilities				
Distributions payable		9,418,227		9,401,281
Payable for investments purchased), 110,227		52,785,000
Unfunded investments		18,580,431		22,203,434
Credit facility payable (cost \$255,800,000 and \$233,100,000, respectively) (See Notes 5		10,500,151		22,203,131
and 10)		248,445,750		219,141,125
SBA debentures payable (cost \$30,000,000 and \$14,500,000, respectively) (See Note 10)		30,000,000		14,500,000
Interest payable on credit facility and SBA debentures		267,310		215,135
Management fee payable (See Note 3)		3,498,594		3,286,816
Performance-based incentive fee payable (See Note 3)		2,792,994		2,239,011
Accrued other expenses		924,985		1,146,821
Accided office expenses		724,763		1,140,021
W. 4. 1 P. J. 992		212 020 201		224 010 622
Total liabilities		313,928,291		324,918,623
Net Assets				
Common stock, par value \$0.001 per share, 100,000,000 shares authorized, 36,223,950				
and 36,158,772 shares issued and outstanding, respectively		36,224		36,159
Paid-in capital in excess of par		429,267,895		428,675,184
Undistributed net investment income		3,672,171		1,800,646
Accumulated net realized loss on investments		(63,618,182)		(65,911,544)
Net unrealized appreciation on investments		26,678,604		8,015,903
Net unrealized depreciation on credit facility		7,354,250		13,958,875
Total net assets	\$	403,390,962	\$	386,575,223
Total liabilities and net assets	\$	717,319,253	\$	711,493,846
Net asset value per share	\$	11.14	\$	10.69

SEE NOTES TO CONSOLIDATED FINANCIAL STATEMENTS

S-34

PENNANTPARK INVESTMENT CORPORATION AND SUBSIDIARIES

CONSOLIDATED STATEMENTS OF OPERATIONS

(Unaudited)

	Three Months En	nded December 31, 2009	,
Investment income:			
From non-controlled, non-affiliated investments:			
Interest	\$ 18,559,165	\$ 12,951,233	3
Other	846,584	319,603	
From non-controlled, affiliated investments:			
Interest	363,432	327,649)
From controlled, affiliated investments:			
Interest	210,000		
Total investment income	19,979,181	13,598,485	5
Expenses:	2 400 50 1	0.504.55	
Base management fee (See Note 3)	3,498,594	2,524,653	
Performance-based incentive fee (See Note 3)	2,792,994	1,809,380	
Interest and expenses on the credit facility and SBA debentures (See Note 10)	1,135,427	818,683	
Administrative services expenses (See Note 3)	579,055	557,504	
Other general and administrative expenses	683,359	543,415	5
Expenses before taxes	8,689,429	6,253,635	5
Excise tax (See Note 2)	118,967	106,962	2
Total expenses	8,808,396	6,360,597	7
Net investment income	11,170,785	7,237,888	3
Realized and unrealized gain (loss) on investments and credit facility: Net realized gain (loss) on non-controlled, non-affiliated investments	2 202 262	(16 602 965	5)
Net change in unrealized appreciation (depreciation) on:	2,293,362	(16,603,865))
Non-controlled, non-affiliated investments	18,752,873	24,093,662)
Non-controlled, affiliated investments	(90,172)	(212,524	
	(6,604,625)	(5,838,914	
Credit facility unrealized (appreciation) (See Note 5)	(0,004,023)	(3,030,914	+)
Net change in unrealized appreciation	12,058,076	18,042,224	1
Net realized and unrealized gain from investments and credit facility	14,351,438	1,438,359)
Net increase in net assets resulting from operations	\$ 25,522,223	\$ 8,676,247	7
Net increase in net assets resulting from operations per common share (See Note 7)	\$ 0.71	\$ 0.34	4
Net investment income per common share SEE NOTES TO CONSOLIDATED FINANCIAL STATEMENTS	\$ 0.31	\$ 0.28	

S-35

PENNANTPARK INVESTMENT CORPORATION AND SUBSIDIARIES

CONSOLIDATED STATEMENTS OF CHANGES IN NET ASSETS

(Unaudited)

	Three Months En	ded December 31,
	2010	2009
Increase in net assets from operations:		
Net investment income	\$ 11,170,785	\$ 7,237,888
Net realized gain (loss) on investments	2,293,362	(16,603,865)
Net change in unrealized appreciation on investments	18,662,701	23,881,138
Net change in unrealized (appreciation) on credit facility	(6,604,625)	(5,838,914)
Net increase in net assets resulting from operations	25,522,223	8,676,247
Distributions to stockholders:		
Distributions from net investment income	(9,418,227)	(6,452,193)
Capital Share Transactions:		
Issuance of shares of common stock, net of offering costs		3,344,000
Reinvestment of dividends	711,743	
Total increase in net assets	16,815,739	5,568,054
Net Assets:		
Beginning of period	386,575,223	300,580,268
End of period	\$ 403,390,962	\$ 306,148,322
Undistributed net investment income, at period end	3,672,171	2,675,930
Capital Share Activity:		
Public offering		440,000
Reinvestment of dividends	65,178	

SEE NOTES TO CONSOLIDATED FINANCIAL STATEMENTS

PENNANTPARK INVESTMENT CORPORATION AND SUBSIDIARIES

CONSOLIDATED STATEMENTS OF CASH FLOWS

(Unaudited)

	Three Months Ended December 3			ember 31,
		2010		2009
Cash flows from operating activities:				
Net increase in net assets resulting from operations	\$	25,522,223	\$	8,676,247
Adjustments to reconcile net increase in net assets resulting from operations to net cash used for				
operating activities:				
Net change in unrealized appreciation on investments	((18,662,701)	(23,881,138)
Net change in unrealized appreciation on credit facility		6,604,625		5,838,914
Net realized (gain) loss on investments		(2,293,362)		16,603,865
Net accretion of discount and amortization of premium		(1,214,474)		(1,271,930)
Purchase of investments	((99,940,829)	(50,481,259)
Payment-in-kind interest		(2,968,067)		(1,159,733)
Proceeds from dispositions of investments		85,535,428		16,808,942
Decrease (Increase) in interest receivable		5,457,094		(175,073)
Decrease in receivables for investments sold		30,254,774		2,680,116
Decrease in prepaid expenses and other assets		255,290		163,284
Decrease in payables for investments purchased	((52,785,000)	(19,489,525)
(Decrease) Increase in unfunded investments		(3,623,003)		123,633
Increase (Decrease) in interest payable on credit facility and/or SBA debentures		52,175		(10,954)
Increase in management fee payable		211,778		304,543
Increase in performance-based incentive fee payable		553,983		301,289
(Decrease) in accrued expenses		(221,836)		(115,217)
Net cash used for operating activities	((27,261,902)	(45,083,996)
Cash flows from financing activities:				
Issuance of shares of common stock, net of offering costs				3,344,000
Distributions paid to stockholders, net of dividends reinvested		(8,689,537)		(5,056,505)
Borrowings under SBA debentures (See Note 10)		15,500,000		
Capitalized borrowing costs		(1,040,875)		
Borrowings under credit facility (See Note 10)	1	136,000,000		51,300,000
Repayments under credit facility (See Note 10)	(1	113,300,000)	(30,700,000)
Net cash provided by financing activities		28,469,588		18,887,495
Net increase (decrease) in cash and cash equivalents		1,207,686	(26,196,501)
Cash and cash equivalents, beginning of period		1,814,451		33,247,666
outh and table equitations, arguming or period		1,01 1,101		22,2.7,000
Cash and cash equivalents, end of period	\$	3,022,137	\$	7,051,165
Supplemental disclosure of cash flow information and non-cash financing activity (See Note 5):				
Interest paid	\$	931,687	\$	762,328
Dividends reinvested	\$	711,743	\$	-,
SEE NOTES TO CONSOLIDATED FINANCIAL STATEM		,	Ψ	

S-37

PENNANTPARK INVESTMENT CORPORATION AND SUBSIDIARIES

CONSOLIDATED SCHEDULE OF INVESTMENTS

DECEMBER 31, 2010

(Unaudited)

				Basis Point Spread							
Issuer Name	Maturity	Industry	Current Coupon	Above Index ⁽⁴⁾	Par/Shares	Cost	Fair Value ⁽³⁾				
Investments in Non-Contr	olled, Non-Af	filiated Portfolio Com	panies 168.7	0 /2),(2)							
First Lien Secured Debt 67.4%											
Affinity Group Holdings,											
Inc. ⁽⁵⁾	12/01/2016	Consumer Products	11.50%		\$ 12,000,000	\$ 11,751,046	\$ 11,790,000				
Airvana Networks											
Solution, Inc.	08/27/2014	Communications	11.00%	L+900 ₍₈₎	11,833,333	11,614,917	11,853,060				
Birch Communications,	06/01/0015	m i	15.00%	T 1 200	20,000,000	10 444 202	20.220.000				
Inc.	06/21/2015	Telecommunications	15.00%	$L+1,300_{(8)}$	20,000,000	19,444,282	20,220,000				
CEVA Group PLC ^{(5),(10)}	10/01/2016	Logistics	11.63%		7,500,000	7,310,855	8,231,250				
CEVA Group PLC ^{(5),(10)}	04/01/2018	Logistics	11.50%	I . 000(8)	1,000,000	988,048	1,080,000				
Chester Downs and	07/31/2016	Hotels, Motels, Inns	12.38%	L+988 ⁽⁸⁾	9,062,500	8,603,111	9,141,797				
Marina, LLC Columbus International,		and Gaming									
Inc. (5),(10)	11/20/2014	Communications	11.50%		10,000,000	10,000,000	11,100,000				
Covad Communications	11/20/2014	Communications	11.50 //		10,000,000	10,000,000	11,100,000				
Group, Inc. (5)	11/03/2015	Telecommunications	12.00%	L+1,000 ₍₈₎	7,000,000	6,862,322	7,017,500				
EnviroSolutions, Inc. (9)	07/29/2013	Environmental	12.00%	£11,000(8)	6,666,666	6,666,666	6,666,666				
Environorations, me.	0772972013	Services			0,000,000	0,000,000	0,000,000				
Fairway Group											
Acquisition Company	10/01/2014	Grocery	12.00%	L+950 ⁽⁸⁾	11,875,057	11,633,164	11,875,057				
Hanley-Wood, L.L.C.	03/08/2014	Other Media	2.56%	L+225	8,730,000	8,730,000	3,579,300				
Instant Web, Inc.	08/07/2014	Printing and	14.50%	L+950 ⁽⁸⁾	24,812,500	24,355,557	25,110,250				
		Publishing									
Jacuzzi Brands Corp.	02/07/2014	Home and Office	2.54%	L+225	9,726,351	9,726,351	7,878,345				
		Furnishings,									
		Housewares and									
		Durable Consumer									
	0040404	Products	10.00	D (==(0)	10070 700	1= 0<< =0.1	10.550.150				
K2 Pure Solutions NoCal,	09/10/2015	Chemicals, Plastics	10.00%	P+675 ⁽⁸⁾	18,952,500	17,866,534	18,573,450				
L.P.	04/07/0016	and Rubber	12 000		26.052.622	25 400 156	26 212 150				
Learning Care Group, Inc.	04/27/2016	Education	12.00% 5.00% ⁽⁶⁾	1 . 400(8)	26,052,632	25,498,156	26,313,158				
Penton Media, Inc. Ouestex Media Group	08/01/2014	Other Media	5.00%(0)	L+400 ⁽⁸⁾	9,827,611	8,505,772	7,763,812				
LLC	12/16/2012	Other Media	10.50%	L+650 ⁽⁸⁾	53,441	53,441	52.052				
Questex Media Group	12/10/2012	Other Media	10.50 %	LT030	JJ, 44 1	33,441	32,032				
LLC ⁽⁹⁾	12/16/2012	Other Media			213,764	213,764	208,206				
Sugarhouse HSP Gaming	09/23/2014	Hotels, Motels, Inns	11.25%	L+825(8)	29,500,000	28,776,580	29,930,199				
Prop.	07/23/2011	and Gaming	11.23 %	E1023	27,500,000	20,770,300	27,730,177				
Three Rivers		Healthcare.									
Pharmaceutical, L.L.C.	10/22/2011	Education and	15.00%	L+1,300 ⁽⁸⁾	30,000,000	27,648,145	30,900,000				
,		Childcare		,	-,,-	.,,.	, ,				
VPSI, Inc.	12/22/2015	Personal	12.00%	L+1,000 ⁽⁸⁾	18,333,333	18,029,449	18,027,166				
		Transportation									
		-									

Yonkers Racing Corp. (5) 07/15/2016 Hotels, Motels, Inns 11.38% 4,500,000 4,384,196 4,955,625 and Gaming

Total First Lien Secured Debt268,662,356 272,266,893

SEE NOTES TO CONSOLIDATED FINANCIAL STATEMENTS

S-38

PENNANTPARK INVESTMENT CORPORATION AND SUBSIDIARIES

CONSOLIDATED SCHEDULE OF INVESTMENTS (Continued)

DECEMBER 31, 2010

(Unaudited)

			Current	Basis Point Spread Above			
Issuer Name	Maturity	Industry	Coupon	Index ⁽⁴⁾	Par/Shares	Cost	Fair Value ⁽³⁾
Second Lien Secured Debt 23.	3%						
Brand Energy and	00/05/00/5		< 24.04	7 (00	* 12	* 12.221.600	
Infrastructure Services, Inc.	02/07/2015	Energy/Utilities	6.31%	L+600	\$ 13,600,000	\$ 13,234,699	\$ 12,206,000
Brand Energy and	00/05/00/5		7.24	T 500	12 000 000	44.505.606	40.550.005
Infrastructure Services, Inc.	02/07/2015	Energy/Utilities	7.31%	L+700	12,000,000	11,787,606	10,659,996
EnviroSolutions, Inc.	07/29/2014	Environmental Services	8.00%	L+600(8)	6,237,317	6,237,317	6,087,621
Greatwide Logistics Services,	02/01/2014	G T .	11.00%(6)	1 . 700(8)	2.570.257	0.570.257	2.504.775
L.L.C.	03/01/2014	Cargo Transport		L+700 ⁽⁸⁾	2,570,357	2,570,357	2,594,775
Questex Media Group LLC,	12/15/2014	Oth M- 4:-	0.500/	1.650(8)	2 211 210	2 211 210	2.710.904
Term Loan A	12/15/2014	Other Media	9.50%	L+650 ⁽⁸⁾	3,211,210	3,211,210	2,719,894
Questex Media Group LLC,	12/15/2015	Oth M- 4:-	11 500(6)	1.750(8)	1 927 075	1 027 075	1 450 006
Term Loan B	12/15/2015	Other Media	11.50%(6)	L+750 ⁽⁸⁾	1,827,075	1,827,075	1,458,006
Realogy Corp.	10/15/2017	Buildings and Real Estate Healthcare, Education and	13.50%	I .575	10,000,000	10,000,000	10,893,750
Sheridan Holdings, Inc.	06/15/2015	Childcare	$6.04\%^{(6)}$	L+575	18,500,000	16,414,348	17,482,500
Consisting d Tradematers							
Specialized Technology	12/15/2014	Chemical, Plastics and Rubber	7.26%(6)	L+700	22,500,000	22,490,659	22,500,000
Resources, Inc.		Financial Services	6.31%(6)				
TransFirst Holdings, Inc.	06/15/2015	Financial Services	0.31%(0)	L+600	7,811,488	7,362,858	7,245,155
Total Second Lien Secured Del	ot					95,136,129	93,847,697
Subordinated Debt/Corporate	Notes 64.4%						
Affinion Group Holdings,	110105 011170						
Inc. ⁽⁵⁾	11/15/2015	Consumer Products	11.63%		10.000.000	9.861.938	10.375.000
Aquilex Holdings, LLC ⁽⁵⁾	12/15/2016	Diversified / Conglomerate	11.13%		18,885,000	18,395,462	19,121,063
1		Services			,,	,,	,,
Consolidated Foundries, Inc.	04/17/2015	Aerospace and Defense	14.25%(6)		8,109,468	7,976,881	8,170,289
CT Technologies Intermediate		1			.,,	. , ,	., ,
Holdings, Inc.	03/22/2014	Business Services	14.00%(6)		20,824,496	20,484,443	21,522,117
Da-Lite Screen Company,		Home and Office				,,,,,,,,	
Inc. ⁽⁵⁾	04/01/2015	Furnishings, Housewares	12.50%		25,000,000	24,407,004	27,375,000
	04/01/2013	and Durable Consumer	12.50 //		23,000,000	24,407,004	27,373,000
		Products					
Escort Inc.	06/01/2016	Electronics	14.75%		24,055,000	23,398,381	24,055,000
i2 Holdings Ltd. ⁽¹⁰⁾	06/06/2014	Aerospace and Defense	14.75%(6)		23,444,680	23,147,686	23,608,793
Learning Care Group (US) Inc.	06/30/2016	Education	15.00%(6)		4,248,355	3,513,586	3,908,487
MailSouth, Inc.	05/15/2018	Printing and Publishing	14.50%		15,000,000	14,550,234	15,000,000
MedQuist, Inc.	10/15/2016	Business Services	13.00%(6)		19,000,000	18,442,542	18,620,000
PAS Technologies, Inc.	05/12/2017	Aerospace and Defense	14.02%(6)		16,785,000	16,368,574	16,785,000
Realogy Corp.	04/15/2015	Buildings and Real Estate	12.38%		10,000,000	9,093,958	9,325,000
TRAK Acquisition Corp.	12/29/2015	Business Services	15.00% ⁽⁶⁾		11,795,903	11,444,373	11,913,862
UP Support Services, Inc.							
(formerly UP Acquisition Sub							
Inc.)	02/08/2015	Oil and Gas	17.00%(6)		22,918,640	22,488,701	22,918,640
Veritext Corp.	12/31/2015	Business Services	14.00%(6)		15,000,000	14,648,375	15,000,000
Veritext Corp. ⁽⁹⁾	12/31/2012	Business Services			12,000,000	11,700,000	12,000,000
Total Subordinated Debt/Corporate Notes 249,922,138 259,698,							

SEE NOTES TO CONSOLIDATED FINANCIAL STATEMENTS

S-39

PENNANTPARK INVESTMENT CORPORATION AND SUBSIDIARIES

CONSOLIDATED SCHEDULE OF INVESTMENTS (Continued)

DECEMBER 31, 2010

(Unaudited)

			Current	Basis Point Spread Above			
Issuer Name	Maturity	Industry	Coupon	Index(4)	Par/Shares	Cost	Fair Value(3)
Preferred Equity/Partnership Interests 3	3.2%)						
AHC Mezzanine, LLC (Advanstar Inc.)		Other Media			319	\$ 318,896	\$
CFHC Holdings, Inc., Class A							
(Consolidated Foundries, Inc.)		Aerospace and Defense	12.00%		834	833,997	1,140,554
CT Technologies Holdings, LLC (CT							
Technologies Intermediate Holdings, Inc.)		Business Services	9.00%		144,376	144,376	152,344
i2 Holdings Ltd. ⁽¹⁰⁾		Aerospace and Defense	12.00%		4,137,240	4,137,240	4,886,133
PAS Tech Holdings, Inc. Series A-1		Aerospace and Defense	8.00%		20,000	1,980,000	2,000,000
TZ Holdings, L.P., Series A							
(Trizetto Group, Inc.)		Insurance			686	685,820	685,820
TZ Holdings, L.P., Series B (Trizetto							
Group, Inc.)		Insurance	6.50%		1,312	1,312,006	1,517,380
Universal Pegasus International, Inc.							
(formerly UP Holdings Inc.)		Oil and Gas	8.00%		101,175	2,738,050	578,136
Verde Parent Holdings, Inc. (VPSI, Inc.)		Personal Transportation	8.00%		1,824,167	1,824,167	1,824,167
g.,(,,					,- ,	,- ,	,, , , , ,
TAID COLE TO BE A COLE TAIL	4					12.074.550	10 704 524
Total Preferred Equity/Partnership Inter	ests					13,974,552	12,784,534
Common Equity/Warrants/Partnership I CEA Autumn Management, L.L.C.	nterests 10.4	97) Broadcasting and Entertainment			1,333	3,000,000	3,000,000
CFHC Holdings, Inc.							
(Consolidated Foundries, Inc.)		Aerospace and Defense			1,702	17,020	456,745
CT Technologies Holdings, LLC							
(CT Technologies Intermediate Holdings,							
Inc.)		Business Services			5,556	3,200,000	8,859,057
EnviroSolutions, Inc.		Environmental Services			24,375	1,506,075	1,941,369
EnviroSolutions, Inc. (Warrants)		Environmental Services			49,005	3,027,906	3,902,557
i2 Holdings Ltd.(10)		Aerospace and Defense			457,322	454,030	
Kadmon Holdings, L.L.C., Class A (Three		Healthcare, Education and					
Rivers Pharmaceutical, L.L.C.)		Childcare			10,799	1,236,832	1,492,826
Kadmon Holdings, L.L.C., Class D (Three		Healthcare, Education and					
Rivers Pharmaceutical, L.L.C.)		Childcare			10,799	1,028,807	1,028,807
Learning Care Group (US) Inc. (Warrants)	04/27/2020	Education			1,267	779,920	613,467
Magnum Hunter Resources Corporation		Oil and Gas			1,055,932	2,464,999	7,644,948
PAS Tech Holdings, Inc.		Aerospace and Defense			20,000	20,000	
QMG HoldCo, LLC, Class A		•					
(Questex Media Group, Inc.)		Other Media			4,325	1,306,167	1,487,339
QMG HoldCo, LLC, Class B							
(Questex Media Group, Inc.)		Other Media			531		182,607
TRAK Acquisition Corp. (Warrants)	12/29/2019	Business Services			3,500	29,400	957,408
Transportation 100 Holdco, L.L.C.							
(Greatwide Logistics Services, L.L.C)		Cargo Transport			137,923	2,111,588	4,363,330
TZ Holdings, L.P. (Trizetto Group, Inc.)		Insurance			2	9,843	1,421,292
Universal Pegasus International, Inc.						, , , ,	, , , -
(formerly UP Holdings Inc.)		Oil and Gas			110,742	1,107	
Verde Parent Holdings, Inc. (VPSI, Inc.)		Personal Transportation			9,166	9,166	9,166
VText Holdings, Inc. (Veritext Corp.)		Business Services			35,526	4,050,000	4,752,486
. I more recommendation (remember corp.)		2 40111000 001 11000			33,320	.,020,000	1,752,100

Total Common Equity/Warrants/Partnership Interests

24,252,860

42,113,404

Investments in Non-Controlled, Non-Affiliated Portfolio Companies

\$ 651,948,035 \$ 680,710,779

SEE NOTES TO CONSOLIDATED FINANCIAL STATEMENTS

S-40

PENNANTPARK INVESTMENT CORPORATION AND SUBSIDIARIES

CONSOLIDATED SCHEDULE OF INVESTMENTS (Continued)

DECEMBER 31, 2010

(Unaudited)

			Current	Basis Point Spread Above			
Issuer Name	Maturity	Industry	Coupon	Index ⁽⁴⁾	Par/Shares	Cost	Fair Value ⁽³⁾
Investments in Non-Controlled, Affili	ated Portfolio Cor	npanies 3.9% ^{1),(2)}					
Second Lien Secured Debt 1.9%				(0)			
Performance, Inc.	01/16/2015	Leisure,	7.50%	L+650 ⁽⁸⁾	\$ 8,000,000	\$ 8,000,000	\$ 7,604,000
		Amusement, Motion Pictures and Entertainment					
Subordinated Debt/Corporate Notes			(6)				
Performance Holdings, Inc.	07/16/2015	Leisure, Amusement, Motion Pictures and	15.00% ⁽⁶⁾		6,067,482	5,891,671	5,976,470
		Entertainment					
Common Equity/Partnership Interest	t 0.5%)						
NCP-Performance							
(Performance Holdings, Inc.)		Leisure,			37,500	3,750,000	1,977,061
		Amusement, Motion Pictures and					
Y A A S N C A N 1 A GOOD	1 1 D 46 U G	Entertainment				17 (41 (71	15 555 501
Investments in Non-Controlled, Affili	ated Portiono Cor	npanies				17,641,671	15,557,531
Investments in Controlled, Affiliated	Portfolio Compan	ies 2.0%),(2)					
First Lien Secured Debt 1.3%							
SuttonPark Holdings, Inc.	06/30/2020	Business Services	14.00% ⁽⁶⁾		4,800,000	4,800,000	5,352,000
Subordinated Debt/Corporate Notes	0.3%						
SuttonPark Holdings, Inc.	06/30/2020	Business Services	14.00% ⁽⁶⁾		1,200,000	1,200,000	1,142,398
Preferred Equity 0.4%							
SuttonPark Holdings, Inc.		Business Services	14.00%		2,000	2,000,000	1,505,602
Common Equity 0.0%)							
SuttonPark Holdings, Inc.		Business Services			100	100	100
Investments in Controlled, Affiliated	Portfolio Compan	ies				8,000,100	8,000,100
Total Investments 174.6%						677,589,806	704,268,410
Cash and Cash Equivalents 0.7%					3,022,137	3,022,137	3,022,137
Total Investments and Cash and Cash	h Equivalents 175	.3%				\$ 680,611,943	\$ 707,290,547

Liabilities in Excess of Other Assets (75.3%)

Net Assets 100.0%

(303,899,585)

\$ 403,390,962

- (1) The provisions of the 1940 Act classify investments based on the level of control that we maintain in a particular portfolio company. As defined in the 1940 Act, a company is deemed as non-controlled when we own less than 25% of a portfolio company s voting securities and controlled when we own 25% or more of a portfolio company s voting securities.
- (2) The provisions of the 1940 Act classify investments further based on the level of ownership that we maintain in a particular portfolio company. As defined in the 1940 Act, a company is deemed as non-affiliated when we own less than 5% of a portfolio company s voting securities and affiliated when we own 5% or more of a portfolio company s voting securities.
- (3) Valued based on our accounting policy (see Note 2 to our consolidated financial statements).
- (4) Represents floating rate instruments that accrue interest at a predetermined spread relative to an index, typically the applicable London Interbank Offer Rate (LIBOR or L) or Prime Rate (Prime or P).

S-41

PENNANTPARK INVESTMENT CORPORATION AND SUBSIDIARIES

CONSOLIDATED SCHEDULE OF INVESTMENTS (Continued)

DECEMBER 31, 2010

(Unaudited)

- (5) Security is exempt from registration under Rule 144A promulgated under the Securities Act of 1933. The security may be resold in transactions that are exempt from registration, usually to qualified institutional buyers.
- (6) Coupon is payable in cash and/or payable in-kind (PIK).
- (7) Non-income producing securities.
- (8) Coupon is subject to a LIBOR or Prime rate floor.
- (9) Represents the purchase of a security with delayed settlement (unfunded investment). This security does not have a basis point spread above an index.
- (10) Non-U.S. company or principal place of business outside the United States.

SEE NOTES TO CONSOLIDATED FINANCIAL STATEMENTS

S-42

PENNANTPARK INVESTMENT CORPORATION AND SUBSIDIARIES

CONSOLIDATED SCHEDULE OF INVESTMENTS

SEPTEMBER 30, 2010

			Current	Basis Point Spread Above			
Issuer Name	Maturity	Industry	Coupon	Index ⁽⁴⁾	Par/Shares	Cost	Fair Value ⁽³⁾
Investments in Non-Controlled, No				Index	T ui/Shares	Cost	Tun vuiue
First Lien Secured Debt 59.3%		resolution companies 1000	.5 70				
Airvana Networks Solution, Inc.	08/27/2014	Communications	11.00%	L+900(8)	\$ 13,583,333	\$ 13,316,337	\$ 13,447,500
Birch Communications, Inc.	06/21/2015	Telecommunications	15.00%	L+1,300(8)	16,363,636	15,786,257	16,363,636
Birch Communications, Inc. (9)	01/31/2011	Telecommunications		_:-,===(0)	3,636,364	3,636,364	3,636,364
CEVA Group PLC (5),(10)	10/01/2016	Logistics	11.63%		7,500,000	7,305,603	7,912,500
CEVA Group PLC ^{(5),(10)}	04/01/2018	Logistics	11.50%		1,000,000	987,774	1,045,000
Chester Downs and Marina, LLC	07/31/2016	Hotels, Motels, Inns and Gaming	12.38%	L+988 ⁽⁸⁾	9,250,000	8,765,468	9,296,250
Columbus International,		Ç					
Inc.(5),(10)	11/20/2014	Communications	11.50%		10,000,000	10,000,000	11,048,000
EnviroSolutions, Inc. (9)	07/29/2013	Environmental Services			6,666,666	6,666,666	6,666,666
Fairway Group Acquisition				L+950			
Company	10/01/2014	Grocery	12.00%	P+850 ⁽⁸⁾	11,905,025	11,650,744	11,845,500
Hanley-Wood, L.L.C.	03/08/2014	Other Media	2.62%	L+225	8,752,500	8,752,500	3,894,863
Instant Web, Inc.	08/07/2014	Printing and Publishing	14.50%	L+950 ⁽⁸⁾	24,875,000	24,402,321	24,875,000
Jacuzzi Brands Corp.	02/07/2014	Home and Office Furnishings, Housewares and Durable Consumer Products	2.71%	L+225	9,744,595	9,744,595	7,874,850
K2 Pure Solutions NoCal, L.P.	09/10/2015	Chemicals, Plastics and Rubber	10.00%	L+675 ⁽⁸⁾	19,000,000	17,866,826	18,240,000
Learning Care Group, Inc.	04/27/2016	Education	12.00%		26,052,631	25,481,512	26,052,631
Mattress Holding Corp.	01/18/2014	Home and Office Furnishings, Housewares and Durable Consumer Products	2.54%	L+225	3,844,931	3,844,931	3,345,090
Penton Media, Inc.	08/01/2014	Other Media	$5.00\%^{(6)}$	L+400 ⁽⁸⁾	9,829,738	8,432,037	6,995,500
Questex Media Group LLC	12/16/2012	Other Media	10.50%	L+650 ⁽⁸⁾	66,801	66,801	64,263
Questex Media Group LLC ⁽⁹⁾	12/16/2012	Other Media			200,404	200,404	192,789
Sugarhouse HSP Gaming Prop.	09/23/2014	Hotels, Motels, Inns and Gaming	11.25%	L+825 ⁽⁸⁾	29,500,000	28,756,343	29,702,813
Three Rivers Pharmaceutical, L.L.C.	10/22/2011	Healthcare, Education and Childcare	15.25%	L+1,300 P+1,200 ⁽⁸⁾	25,000,000	21,861,968	21,861,968
Yonkers Racing Corp.(5)	07/15/2016	Hotels, Motels, Inns and Gaming	11.38%		4,500,000	4,381,967	4,882,500

Total First Lien Secured Debt 221,907,418 229,243,683

SEE NOTES TO CONSOLIDATED FINANCIAL STATEMENTS

Total Subordinated Debt/Corporate Notes

PENNANTPARK INVESTMENT CORPORATION AND SUBSIDIARIES

CONSOLIDATED SCHEDULE OF INVESTMENTS (Continued)

SEPTEMBER 30, 2010

				Basis Point Spread			
Issuer Name	Maturity	Industry	Current Coupon	Above Index ⁽⁴⁾	Par/Shares	Cost	Fair Value ⁽³⁾
Second Lien Secured Debt 38.	6%	·	•				
Brand Energy and							
Infrastructure Services, Inc.	02/07/2015	Energy/Utilities	6.43%	L+600	\$ 13,600,000	\$ 13,216,845	\$ 11,696,000
Brand Energy and							
Infrastructure Services, Inc.	02/07/2015	Energy/Utilities	7.39%	L+700	12,000,000	11,776,589	10,410,000
EnviroSolutions, Inc.	07/29/2014	Environmental Services	8.00%	L+600(8)	6,237,317	6,237,317	5,950,400
Generics International		Healthcare, Education and					
(U.S.), Inc.	04/30/2015	Childcare	7.79%	L+750	12,000,000	11,958,469	11,940,000
Greatwide Logistics Services,							
L.L.C.	03/01/2014	Cargo Transport	11.00%(6)	L+700(8)	2,570,357	2,570,357	2,594,775
Mohegan Tribal Gaming		Hotels, Motels, Inns and					
Authority ⁽⁵⁾	11/01/2017	Gaming	11.50%		5,000,000	4,825,762	4,475,000
Questex Media Group LLC,							
Term Loan A	12/15/2014	Other Media	9.50%	L+650 ⁽⁸⁾	3,219,319	3,219,319	2,675,254
Questex Media Group LLC,							
Term Loan B	12/15/2015	Other Media	11.50%(6)	L+850 ⁽⁸⁾	1,773,703	1,773,703	1,349,788
Realogy Corp.	10/15/2017	Buildings and Real Estate	13.50%		10,000,000	10,000,000	10,600,000
Saint Acquisition Corp. (5)	05/15/2015	Transportation	8.13%	L+775	10,000,000	9,950,907	9,325,000
Saint Acquisition Corp.(5)	05/15/2017	Transportation	12.50%		19,000,000	17,039,991	19,118,750
Sheridan Holdings, Inc.	06/15/2015	Healthcare, Education and Childcare	6.05%(6)	L+575	21,500,000	19,211,412	19,887,500
Specialized Technology		Chemical, Plastics and					
Resources, Inc.	12/15/2014	Rubber	7.26%(6)	L+700	22,500,000	22,490,129	22,500,000
TransFirst Holdings, Inc.	06/15/2015	Financial Services	6.29%(6)	L+600	17,811,488	17,341,134	16,564,684
Total Second Lien Secured Deb	ot					151,611,934	149,087,151
Subordinated Debt/Corporate	Notes 56.1%						
Affinion Group Holdings,							
Inc. ⁽⁵⁾	11/15/2015	Consumer Products	11.63%		10,000,000	9,855,000	9,855,000
Aquilex Holdings, LLC ⁽⁵⁾	12/15/2016	Diversified / Conglomerate Services	11.13%		18,885,000	18,380,337	18,696,150
Consolidated Foundries, Inc.	04/17/2015	Aerospace and Defense	14.25%(6)		8,109,468	7,973,429	8,170,289
CT Technologies Intermediate		_					
Holdings, Inc.	03/22/2014	Business Services	14.00%(6)		20,720,892	20,359,932	21,425,401
Da-Lite Screen Company, Inc. ⁽⁵⁾	04/01/2015	Home and Office Furnishings, Housewares	12.50%		25,000,000	24,379,843	25,625,000
nic.		and Durable Consumer Products					
i2 Holdings Ltd.(10)	06/06/2014	Aerospace and Defense	14.75%(6)		23,283,292	22,970,124	23,283,292
Learning Care Group (US) Inc.	06/30/2016	Education	15.00%(6)		3,947,368	3,194,611	3,592,105
MedQuist, Inc.	10/15/2016	Business Services	13.00%(6)		19,000,000	18,430,000	18,430,000
Realogy Corp.	04/15/2015	Buildings and Real Estate	12.38%		10,000,000	9,055,731	7,900,000
TRAK Acquisition Corp.	12/29/2015	Business Services	15.00%(6)		11,721,019	11,361,858	11,838,229
Trizetto Group, Inc.	10/01/2016	Insurance	13.50%(6)		20,501,960	20,331,704	21,117,018
UP Acquisition Sub Inc.	02/08/2015	Oil and Gas	15.50%(6)		21,098,000	20,642,507	20,148,590
Veritext Corp.	12/31/2015	Business Services	14.00%(6)		15,000,000	14,636,487	15,000,000
Veritext Corp. ⁽⁹⁾	12/31/2012	Business Services			12,000,000	11,700,000	12,000,000
-							

Table of Contents 60

213,271,563

217,081,074

SEE NOTES TO CONSOLIDATED FINANCIAL STATEMENTS

S-44

PENNANTPARK INVESTMENT CORPORATION AND SUBSIDIARIES

CONSOLIDATED SCHEDULE OF INVESTMENTS (Continued)

SEPTEMBER 30, 2010

				Basis Point Spread				
Issuer Name	Maturity	Industry	Current Coupon	Above Index ⁽⁴⁾	Par/Shares		Cost	Fair Value ⁽³⁾
Preferred Equity/Partnership Interests		industi y	Coupon	Huex	1 at/Sitates		Cost	ran value
AHC Mezzanine, LLC (Advanstar Inc.)	2.0 /0	Other Media			319	\$	318,896	\$
CFHC Holdings, Inc., Class A		Other Wedia			317	Ψ	310,070	Ψ
(Consolidated Foundries, Inc.)		Aerospace and Defense	12.00%		797		797,288	1,070,352
CT Technologies Holdings, LLC		Acrospace and Defense	12.00 /		191		191,200	1,070,332
(CT Technologies Intermediate								
Holdings, Inc.)		Business Services	9.00%		144,375		144,376	148,909
i2 Holdings Ltd. ⁽¹⁰⁾								- ,
8		Aerospace and Defense	12.00%		4,137,240		4,137,240	3,869,263
TZ Holdings, L.P., Series A					(0)		605.020	(05.000
(Trizetto Group, Inc.)		Insurance			686		685,820	685,820
TZ Holdings, L.P., Series B			6.50%		1 212		1 212 006	1 405 005
(Trizetto Group, Inc.)		Insurance	6.50%		1,312		1,312,006	1,495,885
UP Holdings Inc., Class A-1		011 1 0	0.00~		04.600		• 100 066	105.051
(UP Acquisitions Sub Inc.)		Oil and Gas	8.00%		91,608		2,499,066	495,851
TAID COLE ! // DATE !	4						0.004.602	7.766.000
Total Preferred Equity/Partnership Into	erests						9,894,692	7,766,080
Common Equity/Warrants/Partnership	Interests 9.99	(T)						
CEA Autumn Management, L.L.C.		Broadcasting and			1,333		3,000,000	3,000,000
		Entertainment						
CFHC Holdings, Inc.								
(Consolidated Foundries, Inc.)		Aerospace and Defense			1,627		16,271	387,012
CT Technologies Holdings, LLC								
(CT Technologies Intermediate								
Holdings, Inc.)		Business Services			5,556		3,200,000	7,987,755
EnviroSolutions, Inc.		Environmental Services			24,375		1,506,076	1,998,008
EnviroSolutions, Inc. (Warrants)		Environmental Services			49,005		3,027,906	4,016,429
i2 Holdings Ltd.(10)		Aerospace and Defense			457,322		454,030	
Kadmon Holdings, L.L.C., Class A		Healthcare, Education and						
(Three Rivers Pharmaceutical, L.L.C.)		Childcare			8,999		1,780,693	1,780,693
Kadmon Holdings, L.L.C., Class D		Healthcare, Education and			ĺ		, ,	, ,
(Three Rivers Pharmaceutical, L.L.C.)		Childcare			8,999		857,339	857,339
Learning Care Group (US) Inc.					ĺ			
(Warrants)	04/27/2020	Education			1.267		779,920	633,308
Magnum Hunter Resources Corporation		Oil and Gas			1,055,932		2,464,999	4,350,440
QMG HoldCo, LLC, Class A					-,,		_, ,	1,220,110
(Questex Media Group, Inc.)		Other Media			4.325		1,306,167	1.081.683
QMG HoldCo, LLC, Class B		Cuner media			.,020		1,000,107	1,001,000
(Questex Media Group, Inc.)		Other Media			531			132,803
TRAK Acquisition Corp. (Warrants)	12/29/2019	Business Services			3,500		29,400	973,875
Transportation 100 Holdco, L.L.C.	12/2/12017	Business services			3,500		25,100	713,013
(Greatwide Logistics								
Services, L.L.C)		Cargo Transport			137,923		2,111,588	4,589,906
TZ Holdings, L.P. (Trizetto Group, Inc.)		Insurance			2		9,843	1,688,629
UP Holdings Inc. (UP Acquisitions Sub		msurance					7,043	1,000,029
Inc.)		Oil and Gas			91,608		916	
VText Holdings, Inc.		Business Services			35,526		4,050,000	4,634,758
v Text Holdings, Ilic.		Dusiness Services			33,320		+,050,000	4,054,750

Table of Contents 62

24,595,148

38,112,638

Total Common Equity/Warrants/Partnership Interests

Investments in Non-Controlled, Non-Affiliated Portfolio Companies

\$ 631,280,755 \$ 641,290,626

SEE NOTES TO CONSOLIDATED FINANCIAL STATEMENTS

S-45

PENNANTPARK INVESTMENT CORPORATION AND SUBSIDIARIES

$CONSOLIDATED\ SCHEDULE\ OF\ INVESTMENTS\ \ (Continued)$

SEPTEMBER 30, 2010

			Current	Basis Point Spread Above					
Issuer Name	Maturity	Industry	Coupon	Index ⁽⁴⁾	Par/Shares		Cost	Fa	air Value ⁽³⁾
Investments in Non-Controlled, Affiliated Portfolio Companies 4.0%),(2) Second Lien Secured Debt 2.0%									
Performance, Inc.	01/16/2015	Leisure, Amusement,	7.50%	L+650(8)	\$ 8,000,000	\$	8,000,000	\$	7,584,000
2 crosmance, mer	01,10,2010	Zeisare, rimasement,	7.0070	2.000(0)	φ 0,000,000	Ψ	0,000,000	Ψ	7,001,000
		Motion Pictures and Entertainment							
Subordinated Debt/Corporate Notes 1.5%									
Performance Holdings, Inc.	07/16/2015	Leisure, Amusement,	15.00%(6)		5,848,176		5,677,648		5,745,832
		Motion Pictures and Entertainment							
Common Equity/Partnership Interest 0.5%)									
NCP-Performance									
(Performance Holdings, Inc.)		Leisure, Amusement,			37,500		3,750,000		2,103,848
		Motion Pictures and Entertainment							
Investments in Non-Controlled, Affiliated I	Portfolio Comp	any					17,427,648		15,433,680
Investments in Controlled, Affiliated Portfo	olio Companies	s 2.1%),(2)							
SuttonPark Holdings, Inc.	06/30/2020	Business Services	14.00%(6)		4,800,000		4,800,000		5,352,000
Subordinated Debt/Corporate Notes 0.3%									
SuttonPark Holdings, Inc.	06/30/2020	Business Services	14.00%(6)		1,200,000		1,200,000		1,142,398
Preferred Equity 0.4%)									
SuttonPark Holdings, Inc.		Business Services	14.00%		2,000		2,000,000		1,505,602
Common Equity 0.0%)									
SuttonPark Holdings, Inc.		Business Services			100		100		100
Investments in Controlled, Affiliated Portfo	olio Company						8,000,100		8,000,100
Total Investments 172.0%						6	56,708,503		664,724,406
Cash and Cash Equivalents 0.5%					1,814,451		1,814,451		1,814,451
Total Investments and Cash and Cash Equi	ivalents 172.5	%				\$ 6	58,522,954	\$	666,538,857
Liabilities in Excess of Other Assets (72.5%	%)							(279,963,634)
Net Assets 100.0%	,							,	386,575,223

The provisions of the 1940 Act classify investments based on the level of control that we maintain in a particular portfolio company. As defined in the 1940 Act, a company is deemed as non-controlled when we own less than 25% of a portfolio company s voting securities and controlled when we own 25% or more of a portfolio company s voting securities.

- (2) The provisions of the 1940 Act classify investments further based on the level of ownership that we maintain in a particular portfolio company. As defined in the 1940 Act, a company is deemed as non-affiliated when we own less than 5% of a portfolio company s voting securities and affiliated when we own 5% or more of a portfolio company s voting securities.
- (3) Valued based on our accounting policy (see Note 2 to our consolidated financial statements).
- (4) Represents floating rate instruments that accrue interest at a predetermined spread relative to an index, typically the applicable LIBOR or Prime Rate.
- (5) Security is exempt from registration under Rule 144A promulgated under the Securities Act of 1933. The security may be resold in transactions that are exempt from registration, usually to qualified institutional buyers.
- (6) Coupon is payable in cash and/or PIK.
- (7) Non-income producing securities.
- (8) Coupon is subject to a LIBOR or Prime rate floor.
- (9) Represents the purchase of a security with delayed settlement (unfunded investment). This security does not have a basis point spread above an index.
- (10) Non-U.S. company or principal place of business outside the United States.

SEE NOTES TO CONSOLIDATED FINANCIAL STATEMENTS

S-46

PENNANTPARK INVESTMENT CORPORATION AND SUBSIDIARIES

NOTES TO CONSOLIDATED FINANCIAL STATEMENTS

DECEMBER 31, 2010

(Unaudited)

Except where the context suggests otherwise, the terms we, us, our or PennantPark Investment refer to PennantPark Investment Corporation.

References to our portfolio and investments include investments made through our consolidated SBIC subsidiary.

1. ORGANIZATION

PennantPark Investment Corporation was organized as a Maryland corporation on January 11, 2007. PennantPark Investment is a closed-end, externally managed, non-diversified investment company that has elected to be treated as a business development company under the Investment Company Act of 1940 (the 1940 Act). PennantPark Investment s objective is to generate both current income and capital appreciation through debt and equity investments. PennantPark Investment invests primarily in U.S. middle-market companies in the form of senior secured loans, mezzanine debt and equity investments.

On April 24, 2007, PennantPark Investment closed its initial public offering and its common stock trades on the NASDAQ Global Select Market under the symbol PNNT. We entered into an investment management agreement (the Investment Management Agreement) with PennantPark Investment Advisers, LLC (the Investment Adviser or PennantPark Investment Advisers), an external adviser that manages our day-to-day operations. We also entered into an administration agreement (the Administration Agreement) with PennantPark Investment Administration, LLC (the Administrator or PennantPark Investment Administration) that provides the administrative services necessary for us to operate.

PennantPark Investment, through the Investment Adviser, manages day-to-day operations of and provides investment advisory services to PennantPark SBIC LP (SBIC LP) under a separate investment management agreement with us. PennantPark Investment, through the Administrator, also provides similar services to SBIC LP and our controlled affiliate SuttonPark Holdings, Inc. and its subsidiaries (SPH) under separate administration agreements with us. See Note 3 for more information.

SBIC LP and its general partner, SBIC GP, LLC (collectively our SBIC), were organized in Delaware as a limited partnership and a limited liability company, respectively, on May 7, 2010 and began operations on June 11, 2010. SBIC LP received a license from the Small Business Administration (SBA) to operate as a Small Business Investment Company (SBIC) effective July 30, 2010 under Section 301(c) of the Small Business Investment Act of 1958 (the 1958 Act). Our SBIC subsidiaries are consolidated wholly owned subsidiaries of PennantPark Investment. The SBIC LP is objective is to generate both current income and capital appreciation through debt and equity investments. SBIC LP generally invests with us in SBA eligible businesses that meet the investment criteria used by PennantPark Investment.

PennantPark Investment completed its initial public offering of common stock in 2007 and issued 21.0 million shares raising \$294.1 million in net proceeds. Since our initial public offering, we have sold 15.1 million shares of common stock through follow-on public offerings, resulting in net proceeds of \$134.2 million.

2. SIGNIFICANT ACCOUNTING POLICIES

The preparation of consolidated financial statements in conformity with U.S. generally accepted accounting principles (GAAP) requires management to make estimates and assumptions that affect the reported amount of our consolidated assets and liabilities at the date of the consolidated financial statements and the reported amounts of income and expenses during the reported period. Actual results could differ from these estimates. We

PENNANTPARK INVESTMENT CORPORATION AND SUBSIDIARIES

NOTES TO CONSOLIDATED FINANCIAL STATEMENTS

DECEMBER 31, 2010

(Unaudited)

have reclassified certain prior period amounts to conform to the current period presentation. We have eliminated all intercompany balances and transactions. References to the Accounting Standards Codification (ASC) serve as a single source of accounting literature and are not intended to change accounting literature. Subsequent events are evaluated and disclosed as appropriate for events occurring through the date the consolidated financial statements are issued.

Our consolidated financial statements are prepared in accordance with GAAP and pursuant to the requirements for reporting on Form 10-K and Article 6 or 10 of Regulation S-X, as appropriate. In accordance with Article 6-09 of Regulation S-X under the Exchange Act, we have provided a Consolidated Statement of Changes in Net Assets in lieu of a Consolidated Statement of Changes in Stockholders Equity.

The significant accounting policies consistently followed by PennantPark Investment and our SBIC are:

(a) Investment Valuations

Our board of directors generally uses market quotations to assess the value of our investments for which market quotations are readily available. We obtain these market values from independent pricing services or at the bid prices obtained from at least two broker/dealers if available, otherwise by a principal market maker or a primary market dealer. If the board of directors has a bona fide reason to believe any such market quote does not reflect the fair value of an investment, it may independently value such investments by using the valuation procedure that it uses with respect to assets for which market quotations are not readily available. First lien secured debt, subordinated debt and other debt investments with maturities greater than 60 days generally are valued by an independent pricing service or at the bid prices from at least two broker/dealers (if available, otherwise by a principal market maker or a primary market dealer). Investments, of sufficient credit quality, purchased within 60 days of maturity are valued at cost plus accreted discount, or minus amortized premium, which approximates value.

We expect that there will not be readily available market values for most, if not all, of the investments which are or will be in our portfolio, and we value such investments at fair value as determined in good faith by or under the direction of our board of directors using a documented valuation policy, described herein, and a consistently applied valuation process. With respect to investments for which there is no readily available market value, the factors that the board of directors may take into account in pricing our investments at fair value include, as relevant, the nature and realizable value of any collateral, the portfolio company s ability to make payments and its earnings and discounted cash flow, the markets in which the portfolio company does business, comparison to publicly traded securities and other relevant factors. When an external event such as a purchase transaction, public offering or subsequent equity sale occurs, we consider the pricing indicated by the external event to corroborate or revise our valuation. Due to the inherent uncertainty of determining the fair value of investments that do not have a readily available market value, the fair value of our investments may differ significantly from the values that would have been used had a readily available market value existed for such investments, and the differences could be material. See Note 5 to the consolidated financial statements.

With respect to investments for which market quotations are not readily available, or for which market quotations are deemed not reflective of the fair value, our board of directors undertakes a multi-step valuation process each quarter, as described below:

(1) Our quarterly valuation process begins with each portfolio company or investment being initially valued by the investment professionals of our Investment Adviser responsible for the portfolio investment;

S-48

PENNANTPARK INVESTMENT CORPORATION AND SUBSIDIARIES

NOTES TO CONSOLIDATED FINANCIAL STATEMENTS

DECEMBER 31, 2010

(Unaudited)

- (2) Preliminary valuation conclusions are then documented and discussed with the management of our Investment Adviser;
- (3) Our board of directors also engages independent valuation firms to conduct independent appraisals of our investments for which market quotations are not readily available or are readily available but deemed not reflective of the fair value of the investment. The independent valuation firms review management s preliminary valuations in light of their own independent assessment and also in light of any market quotations obtained from an independent pricing service, broker, dealer or market maker.
- (4) The audit committee of our board of directors reviews the preliminary valuations of the Investment Adviser and that of the independent valuation firms and responds and supplements the valuation recommendations of the independent valuation firms to reflect any comments; and
- (5) The board of directors discusses these valuations and determines the fair value of each investment in our portfolio in good faith based on the input of our Investment Adviser, the respective independent valuation firms and the audit committee.

(b) Security Transactions, Revenue Recognition, and Realized/Unrealized Gains or Losses

Security transactions are recorded on a trade-date basis. We measure realized gains or losses by the difference between the net proceeds from the repayment or sale and the amortized cost basis of the investment, using the specific identification method, without regard to unrealized appreciation or depreciation previously recognized, but considering unamortized upfront fees and prepayment penalties. Net change in unrealized appreciation or depreciation reflects the change in portfolio investment and credit facility values during the reporting period, including any reversal of previously recorded unrealized appreciation or depreciation, when gains or losses are realized.

We record interest income on an accrual basis to the extent that we expect to collect such amounts. For loans and debt investments with contractual PIK interest, which represents interest accrued and added to the loan balance that generally becomes due at maturity, we will generally not accrue PIK interest when the portfolio company valuation indicates that such PIK interest is not collectable. We do not accrue as a receivable interest on loans and debt investments if we have reason to doubt our ability to collect such interest. Loan origination fees, original issue discount, market discount or premium and deferred financing costs are capitalized and we then accreted or amortized such amounts using the effective interest method as interest income or interest expense as it relates to our deferred financing costs. We record prepayment premiums on loans and debt investments as income. Dividend income, if any, is recognized on an accrual basis on the ex-dividend date to the extent that we expect to collect such amounts.

Loans are placed on non-accrual status when principal or interest payments are past due 30 days or more and/or when there is reasonable doubt that principal or interest will be collected. Accrued interest is generally reversed when a loan is placed on non-accrual status. Interest payments received on non-accrual loans may be recognized as income or applied to principal depending upon management s judgment. Non-accrual loans are restored to accrual status when past due principal and interest is paid and, in management s judgment, are likely to remain current.

(c) Income Taxes

Since May 1, 2007, PennantPark Investment has complied with the requirements of Subchapter M of the Internal Revenue Code of 1986, as amended, (the Code), and expects to be subject to tax as a regulated investment company (RIC). As a RIC, PennantPark Investment accounts for income taxes using the asset

S-49

PENNANTPARK INVESTMENT CORPORATION AND SUBSIDIARIES

NOTES TO CONSOLIDATED FINANCIAL STATEMENTS

DECEMBER 31, 2010

(Unaudited)

liability method prescribed by ASC 740, Income Taxes. Under this method, income taxes were provided for amounts currently payable and for amounts deferred as tax assets and liabilities based on differences between the financial statement carrying amounts and the tax basis of existing assets and liabilities. Based upon PennantPark Investment squalification and election to be subject to tax as a RIC, we do not anticipate paying any material level of federal income taxes in the future. Although we are subject to tax as a RIC, we elected to retain a portion of our calendar year income and incurred an excise tax of \$0.1 million and \$0.1 million for the three months ended December 31, 2010 and 2009, respectively. PennantPark Investment recognizes in its consolidated financial statements the effect of a tax position when it is more likely than not, based on the technical merits, that the position will be sustained upon examination. We did not have any uncertain tax positions that met the recognition or measurement criteria of ASC 740-10-25 nor did we have any unrecognized tax benefits as of the periods presented herein. Although we file federal and state tax returns, our major tax jurisdiction is federal. Our tax returns for each of our inception-to-date federal tax years remain subject to examination by the Internal Revenue Service.

Book and tax basis differences relating to permanent book and tax differences are reclassified among PennantPark Investment s capital accounts, as appropriate. Additionally, the character of income and gain distributions are determined in accordance with income tax regulations that may differ from U.S. generally accepted accounting principles.

(d) Dividends, Distributions, and Capital Transactions

Dividends and distributions to common stockholders are recorded on the ex-dividend date. The amount, if any, to be paid as a dividend is determined by the board of directors each quarter and is generally based upon the earnings estimated by management. Net realized capital gains, if any, are distributed at least annually.

Capital transactions, in connection with our dividend reinvestment plan or through offerings of our common stock, are recorded when issued and offering costs are charged as a reduction of capital upon issuance of our common stock.

(e) Consolidation

As permitted under Regulation S-X and the AICPA Audit and Accounting Guide for Investment Companies, PennantPark Investment will generally not consolidate its investment in a company other than an investment company subsidiary or a controlled operating company whose business consists of providing services to us. Accordingly, we have consolidated the results of our SBIC in our consolidated financial statements.

(f) New Accounting Pronouncements and Accounting Standards Updates (ASU)

In January 2010, the FASB issued ASU 2010-06, *Fair Value Measurements and Disclosures* (ASU 2010-06), to clarify and amend ASC 820-10. In particular, it requires that entities disclose on a gross basis purchases, sales, issuances, and settlements within the Level 3 fair value roll-forward. ASU 2010-06 clarifies existing fair value disclosures about the level of disaggregation as well as inputs and valuation techniques for both recurring and nonrecurring fair value measurements that fall into Level 2 or 3. The new disclosures are effective for fiscal years beginning after December 15, 2010, and for interim periods within those fiscal years. We have adopted the disclosures regarding the disaggregation of purchases, sales and settlements in the roll-forward of activity in Level 3 fair value measurements and it did not have a material impact on our consolidated financial statements.

PENNANTPARK INVESTMENT CORPORATION AND SUBSIDIARIES

NOTES TO CONSOLIDATED FINANCIAL STATEMENTS

DECEMBER 31, 2010

(Unaudited)

3. AGREEMENTS

PennantPark Investment s Investment Management Agreement with the Investment Adviser was re-approved by our board of directors, including a majority of our independent directors of PennantPark Investment, in February 2011. Under this agreement the Investment Adviser, subject to the overall supervision of PennantPark Investment s board of directors, manages the day-to-day operations of and provides investment advisory services to PennantPark Investment. The SBIC LP investment management does not affect the management or incentive fees that we pay to the Investment Adviser on a consolidated basis. For providing these services, the Investment Adviser receives a fee from PennantPark Investment, consisting of two components a base management fee and an incentive fee (collectively, Management Fees).

The base management fee is calculated at an annual rate of 2.00% on PennantPark Investment s gross assets (net of U.S. Treasury Bills and/or temporary draws on the credit facility or average adjusted gross assets, if any, see Note 10). The base management fee has been 2.00% since March 31, 2008 and is payable quarterly in arrears. The base management fee is calculated based on the average value of adjusted gross assets at the end of the two most recently completed calendar quarters, and appropriately adjusted for any share issuances or repurchases during the current calendar quarter. For the three months ended December 31, 2010 and 2009, the Investment Adviser earned a net base management fee of \$3.5 million and \$2.5 million, respectively, from us.

The incentive fee has two parts, as follows:

One part is calculated and payable quarterly in arrears based on PennantPark Investment s Pre-Incentive Fee Net Investment Income for the immediately preceding calendar quarter. For this purpose, Pre-Incentive Fee Net Investment Income means interest income, distribution income and any other income, including any other fees other than fees for providing managerial assistance, such as commitment, origination, structuring, diligence and consulting fees or other fees received from portfolio companies accrued during the calendar quarter, minus PennantPark Investment s operating expenses for the quarter (including the base management fee, any expenses payable under the Administration Agreement, and any interest expense and distribution paid on any issued and outstanding preferred stock, but excluding the incentive fee). Pre-Incentive Fee Net Investment Income includes, in the case of investments with deferred interest feature (such as original issue discount, debt instruments with PIK interest and zero coupon securities), accrued income not yet received in cash. Pre-Incentive Fee Net Investment Income does not include any realized capital gains, realized capital losses or unrealized capital appreciation or depreciation. Pre-Incentive Fee Net Investment Income, expressed as a rate of return on the value of PennantPark Investment s net assets at the end of the immediately preceding calendar quarter, is compared to the hurdle rate of 1.75% per quarter (7.00% annualized). PennantPark Investment pays the Investment Adviser an incentive fee with respect to PennantPark Investment s Pre-Incentive Fee Net Investment Income in each calendar quarter as follows: (1) no incentive fee in any calendar quarter in which PennantPark Investment s Pre-Incentive Fee Net Investment Income does not exceed the hurdle rate of 1.75%, (2) 100% of PennantPark Investment s Pre-Incentive Fee Net Investment Income with respect to that portion of such Pre-Incentive Fee Net Investment Income, if any, that exceeds the hurdle rate but is less than 2.1875% in any calendar quarter (8.75% annualized), and (3) 20% of the amount of PennantPark Investment s Pre-Incentive Fee Net Investment Income, if any, that exceeds 2.1875% in any calendar quarter. These calculations are pro rated for any period of less than three months and adjusted for any share issuances or repurchases during the current quarter.

The second part of the incentive fee is determined and payable in arrears as of the end of each calendar year (or upon termination of the Investment Management Agreement, as of the termination date), commencing on December 31, 2007, and equals 20.0% of PennantPark Investment s realized capital gains, if any, on a

S-51

PENNANTPARK INVESTMENT CORPORATION AND SUBSIDIARIES

NOTES TO CONSOLIDATED FINANCIAL STATEMENTS

DECEMBER 31, 2010

(Unaudited)

cumulative basis from inception through the end of each calendar year, computed net of all realized capital losses and unrealized capital depreciation on a cumulative basis, less the aggregate amount of any previously paid capital gain incentive fees. For the three months ended December 31, 2010 and 2009, the Investment Adviser earned an incentive fee of \$2.8 million and \$1.8 million, respectively, from us.

PennantPark Investment s Administration Agreement with the Administrator was reapproved by our board of directors, including a majority of our directors who are not interested persons of PennantPark Investment, in February 2011. Under this agreement PennantPark Investment Administration provides administrative services for PennantPark Investment. PennantPark Investment, through the Administrator, provides similar services to SBIC LP under its administration agreement with us. For providing these services, facilities and personnel, PennantPark Investment reimburses the Administrator for PennantPark Investment s allocable portion of overhead and other expenses incurred by the Administrator in performing its obligations under the Administration Agreement, including rent, technology systems, insurance and PennantPark Investment s allocable portion of the costs of the compensation and related expenses for its chief compliance officer, chief financial officer and their respective staffs. The Administrator also offers, on PennantPark Investment s behalf, managerial assistance to portfolio companies to which PennantPark Investment is required to offer such assistance. Reimbursement for certain of these costs is included in administrative services expenses in the Statement of Operations. For the three months ended December 31, 2010 and 2009, the Investment Adviser and Administrator, collectively, were reimbursed \$0.6 million and \$0.3 million, respectively, from us, including expenses it incurred on behalf of the Administrator, for services described above.

PennantPark Investment entered into an administration agreement with its controlled affiliate SuttonPark Holdings, Inc. and its subsidiaries (SPH). Under the administration agreement with SPH, or the SPH Administration Agreement, PennantPark Investment, through the Administrator, furnishes SPH with office facilities, equipment and clerical, bookkeeping and record keeping services at such facilities. Additionally, the Administrator performs or oversees the performance of SPH is required administrative services, which include, among other things, maintaining financial records, preparing financial reports and filing of tax returns. Payments under the SPH Administration Agreement are equal to an amount based upon SPH is allocable portion of the Administrator is overhead in performing its obligations under the SPH Administration Agreement, including rent and allocable portion of the cost of compensation and related expenses of our chief financial officer and their respective staffs. For the three months ended December 31, 2010, the PennantPark Investment was reimbursed \$0.1 million for the services described above.

4. INVESTMENTS

Purchases of long-term investments including PIK for the three months ended December 31, 2010 and 2009 totaled \$102.9 million and \$51.6 million, respectively. Sales and repayments of long-term investments for the three months ended December 31, 2010 and 2009 totaled \$85.5 million and \$16.8 million, respectively.

S-52

PENNANTPARK INVESTMENT CORPORATION AND SUBSIDIARIES

NOTES TO CONSOLIDATED FINANCIAL STATEMENTS

DECEMBER 31, 2010

(Unaudited)

Investments and cash and cash equivalents consisted of the following:

	Decembe	r 31, 2010	September 30, 2010		
	Cost	Fair Value	Cost	Fair Value	
First lien	\$ 273,462,356	\$ 277,618,893	\$ 236,707,418	\$ 234,595,683	
Second lien	103,136,129	101,451,697	159,611,934	156,671,151	
Subordinated debt / corporate notes	257,013,809	266,817,119	220,149,211	223,969,304	
Preferred equity			11,894,692	9,271,682	
Common equity			44,090,565 28,345,248		
Total Investments	677,589,806	704,268,410	656,708,503	664,724,406	
Cash and cash equivalents	3,022,137	3,022,137	1,814,451	1,814,451	
Total Investments and cash and cash equivalents	\$ 680,611,943	\$ 707,290,547	\$ 658,522,954	\$ 666,538,857	

The table below describes investments by industry classification and enumerates the percentage, by market value, of the total portfolio assets (excluding cash and cash equivalents) in such industries as of December 31, 2010 and September 30, 2010.

Industry Classification	December 31, 2010	September 30, 2010
Business Services	14%	15%
Aerospace and Defense	8	6
Healthcare, Education & Childcare	7	8
Chemicals, Plastic and Rubber	6	6
Hotels, Motels, Inns and Gaming	6	7
Printing and Publishing	6	4
Home and Office Furnishings, Housewares, and Durable Consumer Products	5	6
Education	4	5
Oil and Gas	4	4
Telecommunications	4	3
Buildings and Real Estate	3	3
Communications	3	4
Consumer Products	3	1
Diversified/Conglomerate Services	3	3
Electronics	3	
Energy / Utilities	3	3
Environmental Services	3	3
Transportation	3	4
Grocery	2	2
Leisure, Amusement, Motion Picture, Entertainment	2	2
Logistics	2	1

Other Media	2	2
Insurance	1	4
Other	3	4
Total	100%	100%

PENNANTPARK INVESTMENT CORPORATION AND SUBSIDIARIES

NOTES TO CONSOLIDATED FINANCIAL STATEMENTS

DECEMBER 31, 2010

(Unaudited)

5. FAIR VALUE OF FINANCIAL INSTRUMENTS

Fair Value Measurements, as defined under ASC 820, is the price that we would receive upon selling an investment or pay to transfer a liability in an orderly transaction to a market participant in the principal or most advantageous market for the investment or liability. ASC 820 emphasizes that valuation techniques maximize the use of observable market inputs and minimize the use of unobservable inputs. Inputs refer broadly to the assumptions that market participants would use in pricing an asset or liability, including assumptions about risk. Inputs may be observable or unobservable. Observable inputs are inputs that reflect the assumptions market participants would use in pricing an asset or liability developed based on market data obtained from sources independent of PennantPark Investment. Unobservable inputs are inputs that reflect the assumptions market participants would use in pricing an asset or liability developed based on the best information available at the time.

ASC 820 classifies the inputs used to measure these fair values into the following hierarchies:

Level 1: Inputs that are quoted prices (unadjusted) in active markets for identical assets or liabilities, accessible by us at the measurement date.

Level 2: Inputs that are quoted prices for similar assets or liabilities in active markets, or that are quoted prices for identical or similar assets or liabilities in markets that are not active and inputs that are observable for the asset or liability, either directly or indirectly, for substantially the full term, if applicable, of the financial instrument.

Level 3: Inputs that are unobservable for an asset or liability because they are based on our own assumptions about how market participants would price the asset or liability.

A financial instrument s categorization within the valuation hierarchy is based upon the lowest level of input that is significant to the fair value measurement. Generally, most of our investments and long-term credit facility are classified as Level 3.

The inputs into the determination of fair value may require significant management judgment or estimation. Even if observable market data is available, such information may be the result of consensus pricing information or broker quotes which include a disclaimer that the broker would not be held to such a price in an actual transaction. The non-binding nature of consensus pricing and/or quotes accompanied by disclaimer would result in classification as Level 3 information, assuming no additional corroborating evidence was available.

A review of fair value hierarchy classifications is conducted on a quarterly basis. Changes in the observability of valuation inputs may result in a reclassification for certain financial assets or liabilities. Reclassifications impacting Level 3 of the fair value hierarchy are reported as transfers in or out of the Level 3 category as of the end of the quarter in which the reclassifications occur. As of December 31, 2010, the observability of the valuation inputs has resulted in a reclassification from Level 3 to Level 2 during the period.

In addition to using the above inputs in cash and cash equivalents, investments and long-term credit facility valuations, PennantPark Investment employs the valuation policy approved by its board of directors that is consistent with ASC 820 (See Note 2 to our consolidated financial statements). Consistent with our valuation policy, PennantPark Investment evaluates the source of inputs, including any markets in which its investments are trading, in determining fair value.

PENNANTPARK INVESTMENT CORPORATION AND SUBSIDIARIES

NOTES TO CONSOLIDATED FINANCIAL STATEMENTS

DECEMBER 31, 2010

(Unaudited)

Our investments are generally structured as debt and equity investments in the form of senior secured loans, mezzanine debt and equity co-investments. The transaction price, excluding transaction costs, is typically the best estimate of fair value at inception. When evidence supports a subsequent change to the carrying value from the original transaction price adjustments are made to reflect the expected exit values. Ongoing reviews by our Investment Adviser and independent valuation firms are based on an assessment of each underlying investment, incorporating valuations that consider the evaluation of financing and sale transactions with third parties, expected cash flows and market-based information including comparable transactions and performance multiples, among other factors. These non-public investments are included in Level 3 of the fair value hierarchy.

At December 31, 2010 and September 30, 2010, our cash and cash equivalents, investments and our long-term credit facility were categorized as follows in the fair value hierarchy for ASC 820 purposes.

December 31, 2010

Description	Fair Value	Level 1	Level 2	Level 3
Loan and debt investments	\$ 645,887,709	\$	\$ 39,546,063	\$ 606,341,646
Equity investments	58,380,701	7,644,948		50,735,753
Total Investments	704,268,410	7,644,948	39,546,063	657,077,399
Cash and Cash Equivalents	3,022,137	3,022,137		
Total Investments and cash equivalents	707,290,547	10,667,085	39,546,063	657,077,399
Long-Term Credit Facility	\$ (248,445,750)	\$	\$	\$ (248,445,750)

September 30, 2010

Description	Fair Value	Level 1	Level 2	Level 3
Loan and debt investments	\$ 615,236,138	\$	\$	\$ 615,236,138
Equity investments	49,488,268	4,350,440		45,137,828
Total Investments	664,724,406	4,350,440		660,373,966
Cash and Cash Equivalents	1,814,451	1,814,451		
Total Investments and cash equivalents	666,538,857	6,164,891		660,373,966
Long-Term Credit Facility	\$ (213,941,125)	\$	\$	\$ (213,941,125)

PENNANTPARK INVESTMENT CORPORATION AND SUBSIDIARIES

NOTES TO CONSOLIDATED FINANCIAL STATEMENTS

DECEMBER 31, 2010

(Unaudited)

The following tables show a reconciliation of the beginning and ending balances for fair valued investments measured using significant unobservable inputs (Level 3) for the three months ended December 31, 2010 and 2009:

Period Ended December 31, 2010

Description	Loan and debt investments	Equity investments	Totals
Beginning Balance, September 30, 2010	\$ 615,236,138	\$ 45,137,828	\$ 660,373,966
Realized gains	2,293,343		2,293,343
Unrealized appreciation	13,507,841	1,860,352	15,368,193
Purchases, PIK and net discount accretion	100,385,797	3,737,573	104,123,370
Sales / repayments	(85,535,410)		(85,535,410)
Non-cash exchanges			
Transfers out of Level 3	(39,546,063)		(39,546,063)
Ending Balance, December 31, 2010	\$ 606,341,646	\$ 50,735,753	\$ 657,077,399
Net change in unrealized appreciation for the year reported within the net change in unrealized appreciation on investments in our Statement of Operations attributable to our Level 3 assets still held at the reporting date.	\$ 13,028,376	\$ 1,860,352	\$ 14,888,728

Period Ended December 31, 2009

Description	Loan and debt investments	Equity investments	Totals
Beginning Balance, September 30, 2009	\$ 442,128,049	\$ 27,632,024	\$ 469,760,073
Realized gains (losses)	(13,598,702)	(3,005,163)	(16,603,865)
Unrealized appreciation	21,998,720	1,882,418	23,881,138
Purchases, PIK and net discount accretion	52,229,864	683,058	52,912,922
Sales / repayments	(16,808,942)		(16,808,942)
Non-cash exchanges	(1,306,167)	1,306,167	
Transfers in or out of Level 3			
Ending Balance, December 31, 2009	\$ 484,642,822	\$ 28,498,504	\$ 513,141,326
Net change in unrealized appreciation (depreciation) for the year reported within the net change in unrealized depreciation on investments in our Statement of Operations attributable to our Level 3 assets still held at the reporting date.	\$ 5,856,098	\$ (1,122,745)	\$ 4,733,353

S-56

PENNANTPARK INVESTMENT CORPORATION AND SUBSIDIARIES

NOTES TO CONSOLIDATED FINANCIAL STATEMENTS

DECEMBER 31, 2010

(Unaudited)

The following tables show a reconciliation of the beginning and ending balances for fair valued liabilities measured using significant unobservable inputs (Level 3) for the three months ended December 31, 2010 and 2009, respectively. There were no temporary draws outstanding at December 31, 2010 and 2009, respectively.

Period Ended December 31, 2010

	Carrying/
Long-Term Credit Facility	Fair Value
Beginning balance, September 30, 2010 (Cost \$227,900,000)	\$ 213,941,125
Total unrealized appreciation included in earnings	6,604,625
Borrowings	95,400,000
Repayments	(67,500,000)
Transfers in/out of Level 3	
Ending Balance, December 31, 2010 (Cost \$255,800,000)	248,445,750

Period Ended December 31, 2009

Long-Term Credit Facility	Carrying/ Fair Value
Beginning balance, September 30, 2009 (Cost \$218,100,000)	\$ 168,475,380
Total unrealized appreciation included in earnings	5,838,914
Borrowings	47,300,000
Repayments	(19,700,000)
Transfers in/out of Level 3	

\$201,914,294

Ending Balance, December 31, 2009 (Cost \$245,700,000)

The carrying value of PennantPark Investment s financial liabilities approximates fair value. We adopted ASC 825-10, which provides companies with an option to report selected financial assets and liabilities at fair value, and made an irrevocable election to apply ASC 825-10 to its long-term credit facility. PennantPark Investment elected to use the fair value option for its credit facility to align the measurement attributes of both our assets and liabilities while mitigating volatility in earnings from using different measurement attributes. ASC 825-10 establishes presentation and disclosure requirements designed to facilitate comparisons between companies that choose different measurement attributes for similar types of assets and liabilities and to more easily understand the effect of a company s choice to use fair value on its earnings. ASC 825-10 also requires entities to display the fair value of the selected assets and liabilities on the face of the balance sheet and changes in fair value of the credit facility are recorded in the Statement of Operations. For the three months ended December 31, 2010 and 2009, our credit facility had a net change in unrealized appreciation of \$6.6 million and \$5.8 million, respectively. On December 31, 2010 and September 30, 2010, net unrealized depreciation on our long-term credit facility totaled \$7.4 million and \$14.0 million, respectively. PennantPark Investment uses a nationally recognized independent valuation services to measure the fair value of its credit facility in a manner consistent with the valuation process that the board of directors uses to value investments.

S-57

PENNANTPARK INVESTMENT CORPORATION AND SUBSIDIARIES

NOTES TO CONSOLIDATED FINANCIAL STATEMENTS

DECEMBER 31, 2010

(Unaudited)

6. TRANSACTIONS WITH AFFILIATED COMPANIES

An affiliated company is a company in which the PennantPark Investment has ownership of 5% or more of the portfolio company s voting securities. Advances to and distributions from affiliates are included in the consolidated statements of cash flow purchases and sales. Transactions with affiliates were as follows:

Name of Investment	 air Value at ember 30, 2010	Advances to affiliates	Distributions from affiliates	Income Received	 air Value at ember 31, 2010
Controlled Affiliates					
SuttonPark Holdings, Inc.	\$ 8,000,100	\$	\$	\$ 210,000	\$ 8,000,100
Non-Controlled Affiliates					
Performance Holdings, Inc.	15,433,680			394,306	15,557,531
Total Controlled and Non-Controlled					
Affiliates	\$ 23,433,780	\$	\$	\$ 604,306	\$ 23,557,631

7. CHANGE IN NET ASSETS FROM OPERATIONS PER COMMON SHARE

The following information sets forth the computation of basic and diluted per share net increase in net assets resulting from operations.

	Three Months Ended		Three Months Ended	
	December 31,		De	ecember 31,
Class and Year		2010		2009
Numerator for net increase in net assets resulting from operations	\$	25,522,223	\$	8,676,247
Denominator for basic and diluted weighted average shares		36,218,991		25,751,381
Basic and diluted net increase in net assets per share resulting from operations	\$	0.71	\$	0.34

8. CASH EQUIVALENTS

Cash equivalents represents cash pending investment in longer-term portfolio holdings, PennantPark Investment may invest temporarily in U.S. Treasury Bills (of varying maturities), repurchase agreements, money market funds or repo-like treasury securities. These temporary investments with maturities of 90 days or less are deemed cash equivalents and are included in the Schedule of Investments. At the end of each fiscal quarter, PennantPark Investment could take proactive steps to preserve investment flexibility for the next quarter, which is dependent upon the composition of its total assets at quarter end. PennantPark Investment may accomplish this in several ways, including purchasing U.S. Treasury Bills and closing out its positions on a net cash basis after quarter-end, temporarily drawing down on its credit facility, or utilizing repurchase agreements or other balance sheet transactions as are deemed appropriate for this purpose. These amounts are excluded from adjusted gross assets for purposes of computing management fee. U.S. Treasury Bills with maturities greater than 60 days from the time of purchase are marked-to-market consistent with PennantPark Investment s valuation policy. As of December 31, 2010 and September 30, 2010, cash equivalents consisted of \$3.0 million and \$1.8 million in money market products, respectively.

S-58

PENNANTPARK INVESTMENT CORPORATION AND SUBSIDIARIES

NOTES TO CONSOLIDATED FINANCIAL STATEMENTS

DECEMBER 31, 2010

(Unaudited)

9. FINANCIAL HIGHLIGHTS

PennantPark Investment s net assets and net asset value per share on December 31, 2010 and 2009 were \$403.4 million and \$306.1 million, respectively, and \$11.14 and \$11.86, respectively. Below are the financial highlights for the three months ended December 31, 2010 and 2009.

	Three M	onths Ended	Three M	Months Ended
	December 31, 2010		Dec	ember 31, 2009
Per Share Data:				
Net asset value, beginning of period	\$	10.69	\$	11.85
Net investment income ⁽¹⁾		0.31		0.28
Net change in realized and unrealized gain ⁽¹⁾		0.40		0.06
Net increase in net assets resulting from operations ⁽¹⁾		0.71		0.34
Dividends to stockholders ⁽¹⁾⁽²⁾		(0.26)		(0.25)
Dilutive effect of common stock issuance below net asset value				(0.08)
Net asset value, end of period	\$	11.14	\$	11.86
Per share market value, end of period	\$	12.25	\$	8.92
Total return*(3)		17.91%		12.95%
Shares outstanding at end of period		36,223,950		25,808,772

	 Three Months Ended December 31, 2010		Three Months Ended December 31, 2009	
Ratios** / Supplemental Data:				
Ratio of operating expenses to average net assets	7.67%		7.17%	
Ratio of credit facility related expenses to average net assets	1.14%		1.06%	
Ratio of total expenses to average net assets	8.81%		8.23%	
Ratio of net investment income to average net assets	11.17%		9.37%	
Net assets at end of period	\$ 403,390,962	\$	306,148,322	
Average debt outstanding	\$ 290,552,174	\$	224,010,870	
Average debt per share	\$ 8.02	\$	8.70	
Portfolio turnover ratio	49.80%		13.71%	

^{*} Not annualized for periods less than one year.

^{**} Annualized for periods less than one year.

⁽¹⁾ Per share data are calculated based on the weighted average shares outstanding for the respective periods.

⁽²⁾ Dividends and distributions are determined based on taxable income calculated in accordance with income tax regulations, which may differ from amounts determined under accounting principles generally accepted in the United States of America.

(3) Total return is based on the change in market price per share during the period and takes into account dividends and distributions, if any, reinvested in accordance with our dividend reinvestment plan.

S-59

PENNANTPARK INVESTMENT CORPORATION AND SUBSIDIARIES

NOTES TO CONSOLIDATED FINANCIAL STATEMENTS

DECEMBER 31, 2010

(Unaudited)

10. CREDIT FACILITY AND SBA DEBENTURES

Credit Facility

On June 25, 2007, we entered into a senior secured revolving credit agreement, or our credit facility, among us, various lenders and SunTrust Bank, as administrative agent for the lenders. SunTrust Robinson Humphrey Capital Markets acted as the joint lead arranger and book-runner, and JPMorgan Chase (Chase Lincoln First Commercial successor interest of Bear Stearns Corporate Lending Inc.) acted as joint lead arranger and syndication agent. As of December 31, 2010 and September 30, 2010, there was \$255.8 million and \$233.1 million (including a \$5.2 million temporary draw) in outstanding borrowings under the credit facility, with a weighted average interest rate at the time of 1.28% and 1.34% exclusive of the fee on undrawn commitment of 0.20%, respectively.

As of December 31, 2010 and September 30, 2010, we had \$44.2 million and \$66.9 million, respectively, of unused borrowing capacity under our credit facility subject to maintenance of the applicable total assets to debt ratio of 200%, maintenance of a blended percentage of the values of our portfolio companies and restrictions on certain payments and issuance of debt.

Under the credit facility, the lenders agreed to extend credit to PennantPark Investment in an initial aggregate principal or face amount not exceeding \$300.0 million at any one time outstanding. The credit facility is a five-year revolving facility (with a stated maturity date of June 25, 2012) and pricing is set at 100 basis points over LIBOR. The credit facility contains customary affirmative and negative covenants, including the maintenance of a minimum stockholders—equity, the maintenance of a ratio not less than 200% of total assets (less total liabilities other than indebtedness) to total indebtedness, and restrictions on certain payments and issuance of debt. For a complete list of such covenants, see our report on Form 8-K, filed June 28, 2007 and on Form 10-Q, filed May 5, 2010. As of December 31, 2010, we were in compliance with our covenants relating to our credit facility.

SBA Debentures

SBIC LP is able to borrow funds from the SBA against regulatory capital (which approximates equity capital) that is paid-in and is subject to customary regulatory requirements including, but not limited to, an examination by the SBA. As of December 31, 2010, we had committed to SBIC LP \$50.0 million, funded it with equity capital of \$50.0 million, had SBA debentures outstanding of \$30.0 million and a weighted average interest rate at the time of 0.96%. As of September 30, 2010, we had committed to SBIC LP \$50.0 million, funded it with equity capital of \$14.5 million, had SBA debentures outstanding of \$14.5 million and a weighted average interest rate at the time of 0.84%. SBA debentures are non-recourse to us, have a 10-year maturity, and may be prepaid at any time without penalty. The interest rate of SBA debentures is fixed at the time of issuance, often referred to as pooling, at a market-driven spread over 10-year U.S. Treasury Notes. SBA current regulations limit the amount that SBIC LP may borrow to a maximum of \$150 million, which is up to twice its potential regulatory capital. This means that SBIC LP may access the maximum borrowing if it has \$75 million in regulatory capital.

As of December 31, 2010, SBIC LP had a debenture commitment from the SBA in the amount of \$100.0 million with \$30.0 million outstanding. Of the \$30.0 million of SBA debentures outstanding, \$0.5 million is fixed for 10-years with a rate of 3.50% (inclusive of the SBA annual fee) and \$29.5 million is temporary financing currently bearing a weighted average rate of 0.92% that will reset to a market-driven rate in March 2011 and remains fixed thereafter for 10 years. As of December 31, 2010, we had \$70.0 million of unused borrowing capacity under the SBA debenture commitment.

S-60

PENNANTPARK INVESTMENT CORPORATION AND SUBSIDIARIES

NOTES TO CONSOLIDATED FINANCIAL STATEMENTS

DECEMBER 31, 2010

(Unaudited)

Under SBA regulations, SBIC LP is subject to regulatory requirements including making investments in SBA eligible businesses, investing at least 25% of regulatory capital in eligible smaller businesses, as defined under the 1958 Act, placing certain limitations on the financing terms of investments, prohibiting investing in certain industries, requiring capitalization thresholds and being subject to periodic audits and examinations. If our SBIC subsidiary fails to comply with applicable SBA regulations the SBA could, depending on the severity of the violation, limit or prohibit its use of debentures, declare outstanding debentures immediately due and payable and/or limit it from making new investments. These actions by the SBA would, in turn, negatively affect us because our SBIC subsidiary is wholly owned by us. As of December 31, 2010, SBIC LP was in compliance with all terms relating to our SBA debentures.

In connection with the filing of its SBA license application, PennantPark Investment applied for exemptive relief from the SEC to permit us to exclude the debt of SBIC LP from our consolidated asset coverage ratio. There can be no assurance that we will be able to capitalize SBIC LP with sufficient regulatory capital to access the maximum borrowing amount available or that we will receive an exemptive relief from the SEC with respect to the SBA-guaranteed debentures.

If we are granted exemptive relief, our ratio of total assets on a consolidated basis to outstanding to indebtedness may be greater than 200% which, while providing increased investment flexibility, would also increase our exposure to risks associated with leverage.

Our net asset value may decline as a result of economic conditions in the United States. Our continued compliance with the covenants under our credit facility and SBA debentures depend on many factors, some of which are beyond our control. Material net asset devaluation could have a material adverse effect on our operations and could require us to reduce our borrowings under our credit facility and SBA debentures in order to comply with certain of the covenants we made when we entered into, including the ratio of total assets to total indebtedness.

11. COMMITMENTS AND CONTINGENCIES

From time to time, PennantPark Investment, the Investment Adviser or the Administrator may be a party to legal proceedings in the ordinary course of business, including proceedings relating to the enforcement of our rights under contracts with our portfolio companies. While the outcome of these legal proceedings cannot be predicted with certainty, we do not expect that these proceedings will have a material effect upon our financial condition or results of operations. Unfunded debt investments described in the statement of assets and liabilities represent unfunded delayed draws on investments in first lien secured debt and subordinated debt investments.

12. SUBSEQUENT EVENTS

On February 1, 2011, we utilized the accordion feature of our credit facility and expanded the credit facility by \$15.0 million, bringing our total credit facility availability to \$315.0 million. On February 2, 2011, we announced that we increased our quarterly dividend to \$0.27 per share, with a record date of March 15, 2011 and a payable date of April 1, 2011.

S-61

Awareness Letter of Independent Registered Public Accounting Firm

The Board of Directors and Shareholders

PennantPark Investment Corporation and Subsidiaries

Re: Securities Act Registration No. 333-150033 and Investment Company Act of 1940 File No. 814-00736.

With respect to the amendment to the subject registration statement, we acknowledge our awareness of the use therein of our report dated February 2, 2011 related to our review of interim financial information.

Pursuant to Rule 436 under the Securities Act of 1933 (the Act), such report is not considered part of a registration statement prepared or certified by an independent registered public accounting firm, or a report prepared or certified by an independent registered public accounting firm within the meaning of Sections 7 and 11 of the Act.

New York, New York

February 7, 2011

S-62

Table of Contents

Consent of Independent Registered Public Accounting Firm

To the Board of Directors and Shareholders

PennantPark Investment Corporation and Subsidiaries

We consent to the use of our reports dated November 17, 2010 for the PennantPark Investment Corporation and its Subsidiaries included herein and to the references to our firm under the headings Selected Financial Data and Independent Registered Public Accounting Firm in the Prospectus Supplement on Form 497 to the Registration Statement on Form N-2.

New York, New York

February 7, 2011

S-63

PROSPECTUS DATED JANUARY 28, 2011

\$250,000,000

Common Stock

Preferred Stock

Warrants

Subscription Rights

Debt Securities

PennantPark Investment Corporation is a closed-end, externally managed, non-diversified investment company that has elected to be treated as a business development company, or BDC, under the Investment Company Act of 1940 (the 1940 Act).

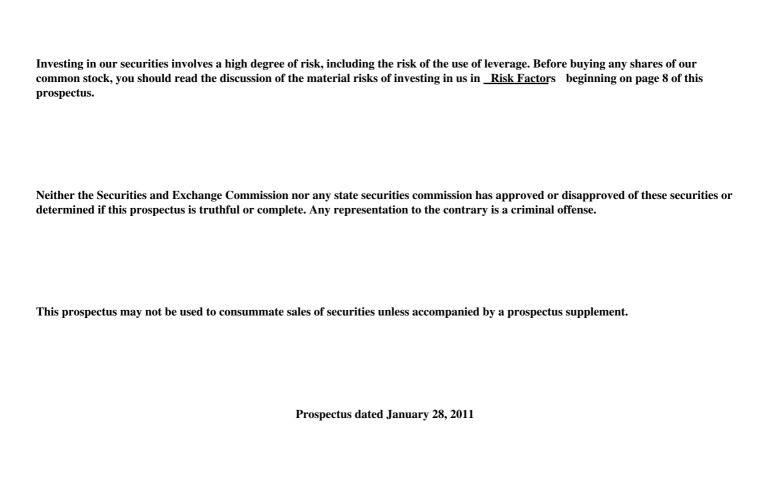
Our investment objectives are to generate both current income and capital appreciation through debt and equity investments primarily in U.S. middle-market private companies in the form of senior secured loans, mezzanine debt, and equity investments. We fund a portion of our investments with borrowed money, a practice commonly known as leverage. We can offer no assurances that we will achieve our investment objectives.

We are managed by PennantPark Investment Advisers, LLC. PennantPark Investment Administration, LLC provides the administrative services necessary for us to operate.

We may offer, from time to time, in one or more offerings or series, together or separately, up to \$250,000,000 of our common stock, preferred stock, debt securities, warrants representing rights to purchase shares of our common stock, preferred stock or debt securities or subscription rights, which we refer to, collectively, as the securities. We may sell our common stock through underwriters or dealers, at-the-market to or through a market maker, into an existing trading market or otherwise directly to one or more purchasers or through agents or through a combination of methods of sale. The securities may be offered at prices and on terms to be described in one or more supplements to this prospectus. In the event we offer common stock, the offering price per share of our common stock less any underwriting commissions or discounts will not be less than the net value per share of our common stock at the time we make the offering except (1) in connection with a rights offering to our existing stockholders, (2) with the consent of the majority of our common stockholders, or (3) under such circumstances as the Securities and Exchange Commission, or the SEC, may permit. On February 2, 2010, our common stockholders voted to allow us to issue common stock at a price below net asset value per share for a period of one year ending February 2, 2011. See Risk Factors on page 8 and Sales of Common Stock Below Net Asset Value on page 39 of this prospectus for more information.

Our common stock has been approved for quotation on NASDAQ Global Select Market under the symbol PNNT. The last reported closing price for our common stock on January 21, 2011 was \$12.20 per share and our net asset value on September 30, 2010 was \$10.69 per share.

This prospectus and any accompanying prospectus supplement contain important information you should know before investing in our securities. Please read them before you invest and keep them for future reference. We file annual, quarterly and current reports, proxy statements and other information with the Securities and Exchange Commission. This information is available free of charge by contacting us in writing at 590 Madison Avenue, New York, NY 10022 or by telephone at (212) 905-1000 or on our website at www.pennantpark.com. The information on our website is not incorporated by reference into this prospectus. The SEC also maintains a website at www.sec.gov that contains such information free of charge.



You should rely only on the information contained in this prospectus and any accompanying prospectus supplement when considering whether to purchase any securities offered by this prospectus. We have not authorized anyone to provide you with additional information, or information different from that contained in this prospectus and any accompanying prospectus supplements. If anyone provides you with different or additional information, you should not rely on it. We are offering to sell and seeking offers to buy, securities only in jurisdictions where offers are permitted. The information contained in or incorporated by reference in this prospectus and any accompanying prospectus supplement is accurate only as of the date of this prospectus or such prospectus supplement. We will update these documents to reflect material changes only as required by law. Our business, financial condition, results of operations and prospects may have changed since then.

TABLE OF CONTENTS

	Page
PROSPECTUS SUMMARY	1
FEES AND EXPENSES	7
RISK FACTORS	9
FORWARD-LOOKING STATEMENTS	32
<u>USE OF PROCEEDS</u>	33
SELECTED FINANCIAL DATA	34
MANAGEMENT S DISCUSSION AND ANALYSIS OF FINANCIAL CONDITION AND RESULTS OF OPERATIONS	36
SENIOR SECURITIES	49
PRICE RANGE OF COMMON STOCK	50
SALES OF COMMON STOCK BELOW NET ASSET VALUE	51
<u>DISTRIBUTIONS</u>	57
BUSINESS	59
INVESTMENT OBJECTIVES AND POLICIES	63
PORTFOLIO COMPANIES	71
MANAGEMENT	75
CONTROL PERSONS AND PRINCIPAL STOCKHOLDERS	81
CERTAIN RELATIONSHIPS AND TRANSACTIONS	83
DETERMINATION OF NET ASSET VALUE	89
DIVIDEND REINVESTMENT PLAN	92
DESCRIPTION OF OUR CAPITAL STOCK	93
DESCRIPTION OF OUR PREFERRED STOCK	99
DESCRIPTION OF OUR WARRANTS	100
DESCRIPTION OF OUR SUBSCRIPTION RIGHTS	102
DESCRIPTION OF OUR DEBT SECURITIES	103
REGULATION	116
BROKERAGE ALLOCATIONS AND OTHER PRACTICES	122
MATERIAL U.S. FEDERAL INCOME TAX CONSIDERATIONS	123
PLAN OF DISTRIBUTION	129
CUSTODIAN, TRANSFER AGENT AND TRUSTEE	131
LEGAL MATTERS	131
INDEPENDENT REGISTERED PUBLIC ACCOUNTING FIRM	131
INDEX TO FINANCIAL STATEMENTS	F-1
PART C OTHER INFORMATION	C-1
SIGNATURES	C-1 C-5
<u>SIONATURES</u>	U-3

i

ABOUT THIS PROSPECTUS

This prospectus is part of a registration statement that we have filed with the SEC using the shelf registration process. Under the shelf registration process, we may offer from time to time up to \$250,000,000 of our common stock, preferred stock, debt securities, warrants representing rights to purchase shares of our common stock, preferred stock or debt securities and subscription rights to purchase common stock on the terms to be determined at the time of the offering. We may sell our common stock through underwriters or dealers, at-the-market to or through a market maker, into an existing trading market or otherwise directly to one or more purchasers or through agents or through a combination of methods of sale. The securities may be offered at prices and on terms described in one or more supplements to this prospectus. This prospectus provides you with a general description of the securities that we may offer. The information contained in this prospectus is accurate only as of the date on the front of this prospectus and our business, financial condition, results of operations and prospectus may have changed since that date. Each time we use this prospectus to offer securities, we will provide a prospectus supplement that will contain specific information about the terms of that offering. The prospectus supplement may also add, update or change information contained in this prospectus. Please carefully read this prospectus and any prospectus supplement, together with any exhibits, before you make an investment decision.

ii

PROSPECTUS SUMMARY

This summary highlights some of the information in this prospectus. It is not complete and may not contain all of the information that you may want to consider. Some of the statements in this prospectus constitute forward-looking statements, which apply to both us and our consolidated SBIC subsidiary and relate to future events, future performance or financial condition. The forward-looking statements involve risks and uncertainties for both us and our consolidated SBIC subsidiary and actual results could differ materially from those projected in the forward-looking statements for many reasons, including those factors discussed in Risk Factors and elsewhere in this prospectus. You should read carefully the more detailed information set forth under Risk Factors and the other information included in this prospectus. In this prospectus and accompanying prospectus supplement, if any, except where the context suggests otherwise, the terms we, us, our, Company and PennantPark Investment refer to PennantPark Investment Corporation; SBIC LP and our SBIC refer to our wholly owned, consolidated Small Business Investment Company SBIC subsidiary, PennantPark SBIC LP; PennantPark Investment Advisers or the Investment Adviser refers to PennantPark Investment Advisers, LLC; PennantPark Investment Administration or the Administrator refers to PennantPark Investment Administration, LLC.

General Business of PennantPark Investment Corporation

PennantPark Investment Corporation is a business development company whose objectives are to generate both current income and capital appreciation through debt and equity investments primarily in U.S. middle-market companies in the form of senior secured loans, mezzanine debt and equity investments.

We believe the middle-market offers attractive risk-reward to investors due to the limited amount of capital available for such companies. PennantPark Investment seeks to create a diversified portfolio that includes senior secured loans, mezzanine debt and equity investments by investing approximately \$10 to \$50 million of capital, on average, in the securities of middle-market companies. We use the term middle-market to refer to companies with annual revenues between \$50 million and \$1 billion. We expect this investment size to vary proportionately with the size of our capital base. The companies in which we invest are typically highly leveraged, and, in most cases, are not rated by national rating agencies. If such companies were rated, we believe that they would typically receive a rating below investment grade (between BB and CCC under the Standard & Poor s system) from the national rating agencies. In addition, we expect our debt investments to generally range in maturity from three to ten years.

Our investment activity depends on many factors, including the amount of debt and equity capital available to middle-market companies, the level of merger and acquisition activity for such companies, the general economic environment and the competitive environment for the types of investments we make. The turmoil in the credit markets has adversely affected each of these factors and has resulted in a broad-based reduction in the demand for, and valuation of, middle-market debt instruments. These conditions may present us with attractive investment opportunities, as we believe that there are many middle-market companies that need senior secured and mezzanine debt financing. We have used, and expect to continue to use, our credit facility, the Small Business Administration (SBA) debentures, proceeds from the rotation of our portfolio and proceeds from public and private offerings of securities to finance our investment objectives.

Organization and Structure of PennantPark Investment Corporation

PennantPark Investment Corporation, a Maryland corporation organized on January 11, 2007, is a closed-end, externally managed, non-diversified investment company that has elected to be treated as a business development company under the Investment Company Act of 1940 (the 1940 Act). In addition, for tax purposes we have elected to be treated as a regulated investment company (RIC), under the Internal Revenue Code of 1986, as amended (the Code).

1

Our wholly owned SBIC subsidiary, PennantPark SBIC LP, was organized as a Delaware limited partnership on May 7, 2010 and received a license from the SBA to operate as an SBIC under Section 301(c) of the Small Business Investment Act of 1958 (the 1958 Act) on July 30, 2010. Our SBIC s objective is to generate both current income and capital appreciation through debt and equity investments. SBIC LP, generally, invests with us in SBA eligible businesses that meet the investment criteria used by PennantPark Investment.

Our Investment Adviser and Administrator

We utilize the investing experience and contacts of PennantPark Investment Advisers to develop what we believe to be an attractive and diversified portfolio. The senior investment professionals of the Investment Adviser have worked together for many years, and average over 20 years of experience in the mezzanine lending, leveraged finance, distressed debt and private equity businesses. In addition, our senior investment professionals have been involved in originating, structuring, negotiating, managing and monitoring investments in each of these businesses across economic and market cycles. We believe this experience and history has resulted in a strong reputation with financial sponsors, management teams, investment bankers, attorneys and accountants, which provides us with access to substantial investment opportunities across the capital markets. Our Investment Adviser has a rigorous investment approach, which is based upon intensive financial analysis with a focus on capital preservation, diversification and active management. Since our inception in 2007, we have raised nearly \$800 million in debt and equity capital, and have invested over \$1 billion in 96 companies and 48 different financial sponsors.

Our Administrator has experienced professionals with substantial backgrounds in finance and administration of registered investment companies. In addition to furnishing us with clerical, bookkeeping and record keeping services, the Administrator also oversees our financial records as well as the preparation of our reports to stockholders and reports filed with the SEC and the SBA. The Administrator oversees the determination and publication of our net asset value, oversees the preparation and filing of our tax returns, monitors the payment of our expenses as well as the performance of administrative and professional services rendered to us by others. Furthermore, our Administrator provides, on our behalf, managerial assistance to those portfolio companies to which we are required to offer such assistance. See Risk Factors Risks Related to our Business and Structure.

Market Opportunity

We believe that the limited amount of capital available to the middle-market companies, coupled with the desire of these companies for flexible sources of capital, creates an attractive investment environment for PennantPark Investment.

We believe middle-market companies have faced increasing difficulty in raising debt through the capital markets. While many middle-market companies were formerly able to raise funds by issuing high-yield bonds, we believe this approach to financing has become more difficult as institutional investors have sought to invest in larger, more liquid offerings. We believe this has made it harder for middle-market companies to raise funds by issuing high-yield debt securities.

We believe middle-market companies have faced difficulty raising debt in private markets. Banks, finance companies, hedge funds and collateralized loan obligation (CLO) funds have withdrawn capital from the middle-market resulting in opportunities for alternative funding sources.

We believe that the current credit market dislocation for middle-market companies improves the risk-adjusted returns of our investments. In the current credit environment, market participants have reduced lending to middle-market and non-investment grade borrowers. As a result, there is less competition in our market, more conservative capital structures, higher yields and stronger covenants.

We believe there is a large pool of uninvested private equity capital likely to seek to combine their capital with sources of debt capital to complete private investments. We expect that private equity firms will continue to be active investors in middle-market companies. These private equity

funds generally seek to leverage their investments by combining their capital with senior secured loans and/or mezzanine debt provided by other sources, and we believe that our capital is well-positioned to partner with such equity investors. We expect such activity to be funded by the substantial amounts of private equity capital that have been raised in recent years.

We believe there is substantial supply of opportunities resulting from refinancing. A high volume of financings were completed between the years 2004 and 2007, which will come due in the next few years. This supply of opportunities coupled with a lack of demand offers attractive risk-adjusted returns to investors.

Competitive Advantages

We believe that we have the following competitive advantages over other capital providers in middle-market companies:

a) Experienced Management Team

The senior professionals of the Investment Adviser have worked together for many years and average over 20 years of experience in mezzanine lending, leveraged finance, distressed debt and private equity businesses. The senior professionals have been involved in originating, structuring, negotiating, managing and monitoring investments in each of these businesses across economic and market cycles. We believe this extensive experience and history has resulted in a strong reputation across the capital markets.

b) Disciplined Investment Approach with Strong Value Orientation

We employ a disciplined approach in selecting investments that meet the long-standing, consistent, value-oriented investment criteria employed by the Investment Adviser. Our value-oriented investment philosophy focuses on preserving capital and ensuring that our investments have an appropriate return profile in relation to risk. When market conditions make it difficult for us to invest according to our criteria, we are highly selective in deploying our capital. We believe our approach has and will continue to enable us to build an attractive investment portfolio that meets our return and value criteria over the long-term.

We believe it is critical to conduct extensive due diligence on investment targets. In evaluating new investments we, through our Investment Adviser, conduct a rigorous due diligence process that draws from our Investment Adviser s experience, industry expertise and network of contacts. Among other things, our due diligence is designed to ensure that each prospective portfolio company will be able to meet its debt service obligations. See Business Investment Selection Criteria.

In addition to engaging in extensive due diligence, our Investment Adviser seeks to reduce risk by focusing on businesses with:

strong competitive positions;
positive cash flow that is steady and stable;
experienced management teams with strong track records;
potential for growth and viable exit strategies; and

capital structures offering appropriate risk-adjusted terms and covenants.

c) Ability to Source and Evaluate Transactions through our Investment Adviser s Research Capability and Established Network

The management team of the Investment Adviser has long-term relationships with financial sponsors, management consultants and management teams that we believe enable us to evaluate investment opportunities

3

Table of Contents

effectively in numerous industries, as well as provide us access to substantial information concerning those industries. We identify potential investments both through active origination and through dialogue with numerous financial sponsors, management teams, members of the financial community and corporate partners with whom the professionals of our Investment Adviser have long-term relationships.

d) Flexible Transaction Structuring

We are flexible in structuring investments and tailor investments to meet the financial needs of a company while also generating attractive risk-adjusted returns. We can invest in any part of a capital structure and our Investment Adviser has extensive experience in making investments in a wide variety of securities for leveraged companies throughout economic and market cycles.

Our Investment Adviser seeks to minimize the risk of capital loss without foregoing potential for capital appreciation. In making investment decisions, we seek to invest in companies that we believe can generate positive risk-adjusted returns.

We believe that the in-depth coverage and experience of our Investment Adviser will enable us to invest throughout various stages of the economic and market cycles and to provide us with ongoing market insights in addition to a significant investment sourcing engine.

e) Longer Investment Horizon with Attractive Publicly Traded Model

Unlike private equity and venture capital funds, we are not subject to standard periodic capital return requirements. Such requirements typically stipulate that funds raised by a private equity or venture capital fund, together with any capital gains on such invested funds, can only be invested once and must be returned to investors after a pre-agreed time period. We believe that our flexibility to make investments with a long-term view and without the capital return requirements of traditional private investment vehicles enables us to generate attractive returns on invested capital and to be a better long-term partner for our portfolio companies.

Competition

Our primary competitors provide financing to middle-market companies and include other business development companies, commercial and investment banks, commercial finance companies and, to the extent they provide an alternative form of financing, private equity funds. Additionally, alternative investment vehicles, such as hedge funds, frequently invest in middle-market companies. As a result, competition for investment opportunities at middle-market companies can be intense. However, we believe that there has been a reduction in the amount of debt capital available since the downturn in the credit markets, which began in mid-2007. We believe this has resulted in a less competitive environment for making new investments.

Many of our competitors are substantially larger and have considerably greater financial, technical and marketing resources than we do. For example, we believe some competitors have a lower cost of funds and access to funding sources that are not available to us. In addition, some of our competitors have higher risk tolerances or different risk assessments, which could allow them to consider a wider variety of investments and establish more relationships than us. Furthermore, many of our competitors are not subject to the regulatory restrictions that the 1940 Act imposes on us as a business development company.

For additional information concerning the competitive risks we face, please see Risk Factors Risks Relating to our Business and Structure We operate in a highly competitive market for investment opportunities.

Leverage

We maintain a five-year, multi-currency \$300.0 million senior secured credit facility (the credit facility), which matures on June 25, 2012, and is secured by substantially all of our investment portfolio assets (excluding

4

Table of Contents

the assets of SBIC LP) with a group of lenders, under which we had \$233.1 million (including a \$5.2 million temporary draw) and \$225.1 million (including a \$7.0 million temporary draw) of indebtedness outstanding at September 30, 2010 and 2009, respectively. Pricing of borrowings under our credit facility is set at 100 basis points over the London Interbank Offering Rate (LIBOR). We believe that our capital resources will provide us with the flexibility to take advantage of market opportunities when they arise. In addition, any future additional debt capital we incur, to the extent it is available under current credit market conditions, may be issued at a higher cost and on less favorable terms and conditions than our current credit facility.

On August 5, 2010 and November 4, 2010, SBIC LP received a debenture commitment from the SBA in the amount of \$33.5 million and \$66.5 million, respectively, bringing our total commitment from the SBA to \$100 million. SBA debentures offer competitive terms such as being non-recourse to us, having a 10-year maturity, requiring semi-annual interest payments, not requiring principal payments prior to maturity and may be prepaid at any time without penalty. The SBA debentures are secured by all the investment portfolio assets of SBIC LP and have a superior claim over such assets. As of September 30, 2010, SBIC LP had \$14.5 million (including \$14.0 million of temporary financing resetting in March 2011) of outstanding SBA debentures. Subsequent to September 30, 2010, SBIC completed its SBA examination in order to gain access to the full SBA commitment subject to customary regulatory requirements. See Regulation for more information.

Operating and Regulatory Structure

Our investment activities are managed by PennantPark Investment Advisers and supervised by our board of directors, a majority of whom are independent of PennantPark Investment. Under our investment management agreement (the Investment Management Agreement), we have agreed to pay our Investment Adviser an annual base management fee based on our average adjusted gross assets as well as an incentive fee based on our investment performance. See Business Investment Management Agreement for more information.

We have also entered into an administration agreement (the Administration Agreement) with the Administrator. Under our Administration Agreement, we have agreed to reimburse the Administrator for our allocable portion of overhead and other expenses incurred by the Administrator in performing its obligations under our Administration Agreement, including rent and our allocable portion of the costs of compensation and related expenses of our chief compliance officer, chief financial officer and their respective staffs. See Business Administration Agreement for more information.

As a business development company, we are required to comply with certain regulatory requirements. Also, while we are permitted to finance investments using debt, our ability to use debt is limited in certain significant respects. See Regulation for more information. We have elected to be treated for federal income tax purposes under the Code as a RIC. See Material U.S. Federal Income Tax Considerations for more information.

Our wholly owned subsidiary, SBIC LP, received a license from the SBA to operate as an SBIC under Section 301(c) of the 1958 Act and is regulated by the SBA. We serve as the investment adviser and administrator to SBIC LP. As an SBIC, the SBA regulates, among other matters, SBIC LP s investing activities. See Regulation for more information.

Use of Proceeds

We may use the net proceeds from selling securities pursuant to this prospectus to reduce our then-outstanding obligations under our credit facility, to invest in new or existing portfolio companies, to capitalize our SBIC subsidiary or for other general corporate purposes. Any supplements to this prospectus relating to an offering will more fully identify the use of the proceeds from such offering. See Use of Proceeds for information regarding our outstanding borrowings as of September 30, 2010, the corresponding interest rate charged on such borrowings as of that date and the length of time that it may take us to invest any proceeds in new or existing portfolio companies.

5

Dividends on Common Stock

We intend to continue to distribute quarterly dividends to our common stockholders. Our quarterly dividends, if any, are determined by our board of directors. See Distributions for more information.

Dividends on Preferred Stock

We may issue preferred stock from time to time, although we have no immediate intention to do so. Any such preferred stock will be a senior security for purposes of the 1940 Act and, accordingly, subject to the leverage test under that Act. If we issue shares of preferred stock, holders of such preferred stock will be entitled to receive cash dividends at an annual rate that will be fixed or will vary for the successive dividend periods for each series. In general, the dividend periods for fixed rate preferred stock will be quarterly and for any auction rate preferred stock (ARPS), will be weekly and subject to extension. With respect to ARPS, we expect the dividend rate to be variable and determined for each dividend period. See Risk Factors Risks Related to Issuance of our Preferred Stock for more information.

Dividend Reinvestment Plan

We have adopted an opt-out dividend reinvestment plan that provides for reinvestment of our dividend distributions on behalf of our stockholders unless a stockholder elects to receive cash. As a result, if our board of directors authorizes, and we declare, a cash dividend, then our stockholders who have not opted out of our dividend reinvestment plan will have their cash dividends automatically reinvested in additional shares of our common stock rather than receiving the cash dividends. Registered stockholders must notify our transfer agent in writing if they wish to opt-out of the dividend reinvestment plan. See Dividend Reinvestment Plan for more information.

Plan of Distribution

We may offer, from time to time, up to \$250 million of our securities, on terms to be determined at the time of each such offering and set forth in a supplement to this prospectus.

Securities may be offered at prices and on terms described in one or more supplements to this prospectus directly to one or more purchasers, through agents designated from time to time by us, or to or through underwriters or dealers. We may sell our common stock through underwriters or dealers, at-the-market to or through a market maker, into an existing trading market or otherwise directly to one or more purchasers or through agents or through a combination of methods of sale. The supplement to this prospectus relating to the offering will identify any agents or underwriters involved in the sale of our securities, and will set forth any applicable purchase price, fee and commission or discount arrangement or the basis upon which such amount may be calculated. In compliance with the guidelines of the Financial Industry Regulatory Authority, Inc. (FINRA), the compensation to the underwriters or dealers in connection with the sale of our securities pursuant to this prospectus and the accompanying supplement to this prospectus may not exceed 8% of the aggregate offering price of the securities as set forth on the cover page of the supplement to this prospectus.

We may not sell securities pursuant to this prospectus without delivering a prospectus supplement describing the terms of the particular securities to be offered and the method of the offering of such securities. See Plan of Distribution for more information.

Our Corporate Information

Our administrative and principal executive offices are located at 590 Madison Avenue, 15th Floor, New York, NY 10022. Our common stock is quoted on NASDAQ Global Select Market under the symbol PNNT . Our Internet website address is www.pennantpark.com. Information contained on our website is not incorporated by reference into this prospectus or any supplements to this prospectus, and you should not consider information contained on our website to be part of this prospectus or any supplements to this prospectus.

6

FEES AND EXPENSES

The following table will assist you in understanding the various costs and expenses that an investor in shares of our common stock will bear directly or indirectly. However, we caution you that some of the percentages indicated in the table below are estimates and may vary. The following table should not be considered a representation of our future expenses. Actual expenses may be greater or less than shown. Except where the context suggests otherwise, whenever this prospectus contains a reference to fees or expenses paid by you or us or that we will pay fees or expenses, stockholders will indirectly bear such fees or expenses as investors in us.

Stockholder transaction expenses	
Sales load (as a percentage of offering price)	%(1)
Offering expenses (as a percentage of offering price)	% ⁽²⁾
Total common stockholder expenses (as a percentage of offering price)	%
Estimated annual expenses (as a percentage of net assets attributable to common shares)(3)	
Management fees	3.68%(4)
Incentive fees payable under the Investment Management Agreement	$2.07\%^{(5)}$
Interest payments on borrowed funds	$0.95\%^{(6)}$
Other expenses	1.20% ⁽⁷⁾
	- 0004(0)
Total annual expenses	$7.90\%^{(8)}$

- (1) In the event that the securities to which this prospectus relates are sold to or through underwriters, a corresponding prospectus supplement will disclose the applicable sales load.
- (2) The related prospectus supplement will disclose the estimated amount of offering expenses, the offering price and the offering expenses borne by us as a percentage of the offering price.
- (3) Net assets attributable to common shares equal net assets at September 30, 2010.
- (4) The contractual management fee is calculated at an annual rate of 2.00% of our adjusted gross assets on September 30, 2010. See Certain Relationships and Transactions Investment Management Agreement for more information.
- (5) The portion of incentive fees paid with respect to net investment income is based on actual amounts incurred during the year ended September 30, 2010. Such incentive fees are based on performance, vary from year to year, and are not paid unless our performance exceeds specified thresholds. Incentive fees in respect of net investment income do not include incentive fees in respect of net capital gains. The portion of our incentive fee paid in respect of net capital gains is determined and payable in arrears as of the end of each calendar year (or upon termination of the Investment Management Agreement, as of the termination date) and equals 20.0% of our realized capital gains, if any, on a cumulative basis from inception through the end of each calendar year, computed net of all realized capital losses and unrealized capital depreciation on a cumulative basis, less the aggregate amount of any previously paid capital gain incentive fees. As we cannot predict our future net investment income or capital gains, the incentive fee paid in future years, if any, may be substantially different than the fee earned during the year ended September 30, 2010. See Certain Relationships and Transactions Investment Management Agreement for more information and Note 3 to our consolidated financial statements included in this prospectus.
- (6) As of September 30, 2010, we had \$66.9 million unused borrowing capacity, subject to maintenance of the applicable total assets to debt ratio of 200%, and \$233.1 million (including a \$5.2 million temporary draw) in borrowings outstanding under our \$300.0 million credit facility. As of September 30, 2010, SBIC LP had \$19.0 million unused borrowing capacity, subject to customary regulatory requirements, and \$14.5 million (including \$14.0 million of temporary financing resetting in March 2011) of outstanding SBA debentures under our \$33.5 million commitment from the SBA. We may use proceeds of an offering of securities under this registration statement to repay outstanding obligations under our credit facility. After completing any such offering, we may continue to borrow under our credit facility or SBIC LP s SBA commitment to finance our investment objectives under the terms of our credit facility and SBA debenture program,

7

Table of Contents

- respectively. We have estimated the interest expense on borrowed funds to take this into account, however, we caution you that our actual interest expense will depend on prevailing interest rates and our rate of borrowing and may be substantially higher than the estimate provided in this table. See Risk Factors Risks Relating To Our Business and Structure We currently use borrowed funds to make investments and are exposed to the typical risks associated with leverage for more information.
- (7) Other expenses includes our general and administrative expenses, professional fees, directors fees, insurance costs, expenses of our dividend reinvestment plan and the expenses of the Investment Adviser reimbursable under our Investment Management Agreement and of the Administrator reimbursable under our Administration Agreement. Such expenses are based on actual other expenses for the year ended September 30, 2010. See the Statement of Operations in our consolidated financial statements.
- (8) Total annual expenses as a percentage of net assets attributable to common shares, to the extent we borrow money to make investments, are higher than the total annual expenses percentage would be for a company that is not leveraged. We may borrow money to leverage our net assets and increase our total assets. The SEC requires that the total annual expenses percentage be calculated as a percentage of net assets (defined as total assets less indebtedness) rather than total assets, which include assets that have been funded with borrowed monies. If the total annual expenses percentage were calculated instead as a percentage of total assets, our total annual expenses would be 4.30% of total assets. For a presentation and calculation of total annual expenses based on total assets, see page 29 of this prospectus.

Example

The following example illustrates the projected dollar amount of total cumulative expenses that you would pay on a \$1,000 hypothetical investment in common shares, assuming (1) a 5.00% sales load (underwriting discounts and commissions) and offering expenses totaling 0.60%, (2) total net annual expenses of 5.84% of net assets attributable to common shares as set forth in the table above (other than performance-based incentive fees) and (3) a 5% annual return:

	1 Year	3 Years	5 Years	10 Years
Total expenses incurred	\$ 111	\$ 219	\$ 326	\$ 585

This example and the expenses in the table above should not be considered a representation of our future expenses. Actual expenses may be greater or less than those assumed. The table above is provided to assist you in understanding the various costs and expenses that an investor in our common stock will bear directly or indirectly. While the example assumes, as required by the SEC, a 5% annual return, our performance will vary and may result in a return greater or less than 5%. Assuming a 5% annual return, the incentive fee under our Investment Management Agreement would not be earned or payable and is not included in the example. If we achieve sufficient returns on our investments, including through the realization of capital gains, to trigger an incentive fee of a material amount, our expenses, and returns to our investors, would be higher. The example assumes that all dividends and distributions are reinvested at net asset value. Under certain circumstances, reinvestment of dividends and distributions under our dividend reinvestment plan may occur at a price per share that differs from net asset value. See

8

RISK FACTORS

Before you invest in our securities, you should be aware of various risks, including those described below. You should carefully consider these risk factors, together with all of the other information included in this prospectus and the accompanying prospectus supplement, if any, before you decide whether to make an investment in our securities. The risks set out below are not the only risks we face. Additional risks and uncertainties not currently known to us or that we currently deem to be immaterial also may materially adversely affect our business, financial condition and/or operating results. If any of the following events occur, our business, financial condition and results of operations could be materially adversely affected. In such case, our net asset value and the trading price of our common stock could decline or the value of our preferred stock, debt securities, warrants or subscription rights may decline, and you may lose all or part of your investment.

RISKS RELATING TO OUR BUSINESS AND STRUCTURE

Global capital markets could enter a period of severe disruption and instability. These market conditions have historically and could again have a materially and adversely affected debt and equity capital markets in the United States, which could have a negative impact on our business and operations.

During the past three years, the U.S. capital markets have experienced a period of disruption characterized by the freezing of credit, a lack of liquidity in the debt capital markets, significant losses in the principal value of investments, the re-pricing of credit risk in the broadly syndicated credit market and the failure of major financial institutions. During this period of disruption, general economic conditions deteriorated with material and adverse consequences for the broader financial and credit markets, and the availability of debt and equity capital for the market as a whole, and financial services firms in particular, was reduced significantly. These conditions could and may reoccur for a prolonged period of time again or even materially worsen in the future. While current conditions have improved, we may have difficulty accessing debt and equity capital in order to grow. A return of severe disruption and instability in the global financial markets or deterioration in credit and financing conditions could have a material adverse effect on our business, financial condition and results of operations.

Volatility or a prolonged disruption in the credit markets could materially damage our business.

We are required to record our assets at fair value, as determined in good faith by our board of directors in accordance with our valuation policy. As a result, volatility in the capital markets may adversely affect our valuations and our net asset value, even if we intend to hold investments to maturity. Volatility or dislocation in the capital markets may depress our stock price below our net asset value per share and create a challenging environment in which to raise debt and equity capital. As a business development company, we are generally not able to issue additional shares of our common stock at a price less than net asset value without first obtaining approval for such issuance from our stockholders and our independent directors. Additionally, our ability to incur indebtedness is limited by applicable regulations such that our asset coverage under the 1940 Act must equal at least 200% of total indebtedness immediately after each time we incur indebtedness. Shrinking portfolio values negatively impact our ability to borrow additional funds under our credit facility because our net asset value is reduced for purposes of the 200% asset leverage test. If the fair value of our assets declines substantially, we may fail to maintain the asset coverage ratios stipulated by the 1940 Act, which could, in turn, cause us to lose our status as a business development company and materially impair our business operations. A protracted disruption in the credit markets could also materially decrease demand for our investments.

The significant disruption in the capital markets experienced in the past had and may in the future have a negative effect on the valuations of our investments, and on the potential for liquidity events involving our investments. The debt capital that will be available to us, if at all, may be at a higher cost and on less favorable terms and conditions in the future. A prolonged inability to raise capital will require us to reduce the volume of loans we originate and could have a material adverse impact on our business, financial condition or results of operations. This may also increase the probability that other structural risks negatively impact us. These situations may arise due to circumstances that we may be unable to control, such as a protracted disruption in the

9

Table of Contents

credit markets, a severe decline in the value of the U.S. dollar, a sharp economic downturn or an operational problem that affects third parties or us, and could materially damage our business.

Market developments may adversely affect our business and results of operations by reducing availability under our credit facility and SBIC LP s debentures.

In addition to the applicable asset coverage test that restricts our ability to borrow under our credit facility, the credit facility contains various covenants which, if not complied with, could accelerate repayment under the facility, thereby materially and adversely affecting our liquidity, financial condition and results of operations. Our borrowings under our credit facility are collateralized by the assets in our investment portfolio, excluding those portfolio investments held by SBIC LP. The agreements governing the credit facility require us to comply with certain financial and operational covenants. These covenants include:

A requirement to retain our status as a RIC;

A requirement to maintain a minimum amount of shareholder s equity; and

A requirement that our outstanding borrowings under the credit facility not exceed a certain percentage of the values of our portfolio companies.

In addition to the credit facility, SBIC LP has issued SBA debentures that require our SBIC to generate sufficient cash flow to make required interest payments. Further, SBIC LP must maintain a minimum capitalization that if impaired could materially and adversely affect our liquidity, financial condition and results of operations by accelerating repayment under the SBA debenture. Our borrowings under our SBA debentures are collateralized by the assets of SBIC LP.

Our continued compliance with these covenants depends on many factors, some of which are beyond our control. Material net asset devaluation in connection with additional borrowings could result in an inability to comply with our obligation to restrict the level of indebtedness that we are able to incur in relation to the value of our assets or to maintain a minimum level of shareholders equity. This could have a material adverse effect on our operations, as it would trigger mandatory pre-payment obligations under the terms of the credit facility and SBA debentures.

PennantPark Investment incurs credit risk when it loans money or commits to loan money to a portfolio company.

Our primary business exposes us to credit risk, and the quality of our portfolio will have a significant impact on our earnings. Credit risk is a component part of our fair valuation of our portfolio companies. Negative credit events will lead to a decrease in the fair value of our portfolio companies.

In addition, current market conditions have affected consumer confidence levels which may result in adverse changes in payment patterns. Increased delinquencies and default rates would impact our results of operations. Deterioration in the quality of our credit portfolio could have a material adverse effect on our capital, financial condition and results of operations.

Any unrealized losses we experience on our investment portfolio may be an indication of future realized losses, which could reduce our income available for distribution.

As a business development company, we are required to carry our investments at market value or, if no market value is ascertainable or if market value does not reflect the fair value of such investment in the bona fide determination of our board of directors, then, at fair value as determined in good faith by or under the direction of our board of directors. Decreases in the market values or fair values of our investments will be recorded as unrealized depreciation. Unrealized losses of any given portfolio company could be an indication of such company s inability in the future to meet its repayment obligations to us. If the fair value of our portfolio

Table of Contents

companies reflects future realized losses, this would ultimately result in reductions of our income available for distribution in future periods and could materially harm our results of operations and cause a material decline in the value of our publicly traded common stock.

Our wholly owned SBIC subsidiary may be unable to make distributions to us that will enable us to meet or maintain RIC status.

In order for us to continue to qualify for RIC tax treatment and to minimize corporate-level taxes, we will be required to distribute substantially all of our consolidated net ordinary income and net capital gain income, including income from our SBIC subsidiary. We will be partially dependent on our SBIC subsidiary for cash distributions to enable us to meet the RIC distribution requirements. Our SBIC subsidiary may be limited by the SBA regulations governing SBICs from making certain distributions to us that may be necessary to maintain our status as a RIC. We may have to request a waiver of the SBA s restrictions for our SBIC subsidiary to make certain distributions to maintain our RIC status. We cannot assure you that the SBA will grant such waiver and if our SBIC subsidiary is unable to obtain a waiver, compliance with the SBA regulations may result in an entity-level tax on us.

Following periods of volatility in the market price of a company s securities, securities class action litigation has often been brought against that company.

If our stock price fluctuates significantly, we may be the target of securities litigation in the future. Securities litigation could result in substantial costs and divert management statention and resources from our business.

Our borrowers may default on their payments, which may have a materially negative effect on our financial performance.

We make long-term loans and invest in equity securities, which may involve a high degree of repayment risk. We invest in companies that may have limited financial resources, may be highly leveraged and may be unable to obtain financing from traditional sources. Accordingly, a general economic downturn or severe tightening in the credit markets could materially impact the ability of our borrowers to repay their loans, which could significantly damage our business. Numerous other factors may affect a borrower s ability to repay its loan, including the failure to meet its business plan or a downturn in its industry. A portfolio company s failure to satisfy financial or operating covenants imposed by us or other lenders could lead to defaults and, potentially, termination of its loans or foreclosure on its secured assets. This could trigger cross defaults under other agreements and jeopardize our portfolio company s ability to meet its obligations under the loans or debt securities that we hold. In addition, our portfolio companies may have, or may be permitted to incur, other debt that ranks senior to or equally with our securities. This means that payments on such senior-ranking securities may have to be made before we receive any payments on our subordinated loans or debt securities. Deterioration in a borrower s financial condition and prospects may be accompanied by deterioration in any related collateral and may have a materially negative effect on our financial results.

We are dependent upon our Investment Adviser s key personnel for our future success, and if we or our Investment Adviser is unable to hire and retain qualified personnel or if we lose any member of our management team, our ability to achieve our investment objectives could be significantly harmed.

We depend on the diligence, skill and network of business contacts of the investment professionals of our Investment Adviser. We also depend, to a significant extent, on PennantPark Investment Advisers access to the investment information and deal flow generated by these investment professionals and any others that may be hired by PennantPark Investment Advisers. Managers of our Investment Adviser evaluate, negotiate, structure, close and monitor our investments. Our future success depends on the continued service of management personnel of our Investment Adviser. The departure of managers of PennantPark Investment Advisers could have a material adverse effect on our ability to achieve our investment objectives. In addition, we can offer no assurance that PennantPark Investment Advisers will remain our Investment Adviser.

11

Our financial condition and results of operation will depend on our ability to manage future growth effectively.

Our ability to achieve our investment objectives will depend on our ability to grow, which will depend, in turn, on our Investment Adviser s ability to identify, invest in and monitor companies that meet our investment criteria. Accomplishing this result on a cost-effective basis will be largely a function of our Investment Adviser s structuring of the investment process, its ability to provide competent, attentive and efficient services to us and our access to financing on acceptable terms. The management team of PennantPark Investment Advisers has substantial responsibilities under our Investment Management Agreement. In order to grow, we and our Investment Adviser will need to hire, train, supervise and manage new employees. However, we can offer no assurance that any such employees will contribute effectively to the work of the Investment Adviser. We caution you that the principals of our Investment Adviser or Administrator may also be called upon to provide managerial assistance to portfolio companies and other investment vehicles which may be managed by the Investment Adviser. Such demands on their time may distract them or slow our rate of investment. Any failure to manage our future growth effectively could have a material adverse effect on our business, financial condition and results of operations.

We operate in a highly competitive market for investment opportunities.

A number of entities compete with us to make the types of investments that we make in middle-market companies. We compete with public and private funds, including other business development companies, commercial and investment banks, commercial financing companies, CLO funds and, to the extent they provide an alternative form of financing, private equity funds. Additionally, alternative investment vehicles, such as hedge funds, also invest in middle-market companies. As a result, competition for investment opportunities at middle-market companies can be intense. Most of our potential competitors are substantially larger and have considerably greater financial, technical and marketing resources than we do. For example, we believe some competitors have a lower cost of funds and access to funding sources that are not available to us. In addition, some of our competitors have higher risk tolerances or different risk assessments, which could allow them to consider a wider variety of investments and establish more relationships than us. Furthermore, many of our competitors are not subject to the regulatory restrictions that the 1940 Act imposes on us as a business development company. We cannot offer any assurances that the competitive pressures we face will not have a material adverse effect on our business, financial condition and results of operations. Also, as a result of this competition, we may not be able to take advantage of attractive investment opportunities from time to time, and we can offer no assurance that we will be able to identify and make investments that are consistent with our investment objectives.

Entrants in our industry compete on several factors, including price, flexibility in transaction structuring, customer service, reputation, market knowledge and speed in decision-making. We do not seek to compete primarily based on the interest rates we offer, and we believe that some of our competitors may make loans with interest rates that are lower than the rates we offer. We may lose investment opportunities if we do not match our competitors pricing, terms and structure. However, if we match our competitors pricing, terms and structure, we may experience decreased net interest income and increased risk of credit loss.

PennantPark Investment may not replicate the historical performance of other investment companies with which our investment professionals have been affiliated.

The 1940 Act imposes numerous constraints on the investment activities of business development companies. For example, business development companies are required to invest at least 70% of their total assets primarily in securities of U.S. private companies or thinly traded public companies with a market capitalization of less than \$250 million, cash, cash equivalents, U.S. government securities and high-quality debt investments that mature in one year or less. These constraints may hinder our Investment Adviser s ability to take advantage of attractive investment opportunities and to achieve our investment objectives. Current market conditions and the depressed economic cycle present significant challenges to us that have not been present in recent years, if

12

Table of Contents

ever. In addition, the investment philosophy and techniques used by our Investment Adviser may differ from those used by other investment companies. Accordingly, we can offer no assurance that PennantPark Investment will replicate the historical performance of other investment companies our investment professionals have been affiliated, and we caution that our investment returns could be substantially lower than the returns achieved by such other companies.

Any failure on our part to maintain our status as a business development company would reduce our operating flexibility.

If we do not remain a business development company, we might be regulated as a closed-end investment company under the 1940 Act, which would subject us to substantially more regulatory restrictions under the 1940 Act and correspondingly decrease our operating flexibility.

Loss of RIC tax treatment would substantially reduce net assets and income available for debt service and dividends.

We have operated so as to qualify as a RIC under Subchapter M of the Code. If we meet source of income, quarterly asset diversification and distribution requirements, we generally will not be subject to corporate-level income tax on income we timely distribute, or deem to distribute, to our stockholders as dividends. We would cease to qualify for such tax treatment if we were unable to comply with these requirements. In addition, we may have difficulty meeting the requirement to make distributions to our stockholders because in certain cases we may recognize income before or without receiving cash representing such income. If we fail to qualify as a RIC, we will have to pay corporate-level taxes on all of our income whether or not we distribute it, which would substantially reduce the amount of income available for debt service as well as reduce and/or affect the character and amount of our distributions to our stockholders. Even if we qualify as a RIC, we generally will be subject to a corporate-level income tax on the income or gains we do not distribute. If we do not distribute an amount at least equal to the sum of 98% of our ordinary income (during the calendar year) plus 98.2% of our net capital gain income (during each 12-month period ending on October 31), we generally will be required to pay an excise tax on amounts carried over and distributed to shareholders in the next year equal to 4% of the undistributed amount.

We may have difficulty paying our required distributions if we recognize income before or without receiving cash representing such income.

For federal income tax purposes, we will include in income certain amounts that we have not yet received in cash, such as original issue discount or contracted payment-in-kind, or PIK, interest, which represents contractual interest added to the loan balance and due at the end of the loan term. Original issue discount, which could be significant relative to our overall investment assets, and increases in loan balances as a result of contracted PIK interest will be included in income before we receive any corresponding cash payments. We also may be required to include in income certain other amounts that we will not receive in cash.

The part of the incentive fee payable by us that relates to our net investment income is computed and paid on income that may include interest that has been accrued but not yet received in cash. If a portfolio company defaults on a loan that is structured to provide accrued interest, it is possible that accrued interest previously used in the calculation of the incentive fee will become uncollectible.

In some cases we may recognize income before or without receiving cash representing such income. As a result, we may have difficulty meeting the tax requirement to distribute at least 90% of the sum of our ordinary income and realized net short-term capital gains, if any, to obtain RIC tax benefits. Accordingly, we may have to sell some of our investments at times we would not consider advantageous, raise additional debt or equity capital or reduce new investment originations to meet these distribution requirements. If we are not able to obtain cash from other sources, we may fail to qualify for RIC tax benefits and thus be subject to corporate level income tax.

13

Regulations governing our operation as a business development company will affect our ability to, and the way in which we, raise additional capital.

Our business requires a substantial amount of capital. We may acquire additional capital from the issuance of senior securities or other indebtedness, the issuance of additional shares of our common stock, the issuance of warrants or subscription rights to purchase certain of our securities, or from securitization transactions or through SBIC LP s SBA debentures. However, we may not be able to raise additional capital in the future on favorable terms or at all. We may issue debt securities or preferred securities, which we refer to collectively as senior securities, and we may borrow money from banks, through our SBIC or other financial institutions, up to the maximum amount permitted by the 1940 Act. The 1940 Act permits us to issue senior securities or incur indebtedness only in amounts such that our asset coverage, as defined in the 1940 Act, equals at least 200% after such issuance or incurrence. Our ability to pay dividends or issue additional senior securities would be restricted if our asset coverage ratio were not at least 200%. If the value of our assets declines, we may be unable to satisfy this test. If that happens, we may be required to liquidate a portion of our investments and repay a portion of our indebtedness at a time when such sales may be disadvantageous, which could materially damage our business.

Senior Securities. As a result of issuing senior securities, we would also be exposed to typical risks associated with leverage, including an increased risk of loss. If we issue preferred securities, they would rank—senior—to common stock in our capital structure. Preferred stockholders would have separate voting rights and may have rights, preferences or privileges more favorable than those of holders of our common stock. Furthermore, the issuance of preferred securities could have the effect of delaying, deferring or preventing a transaction or a change of control that might involve a premium price for our common stockholders or otherwise be in your best interest.

Additional Common Stock. Our board of directors may decide to issue common stock to finance our operations rather than issuing debt or other senior securities. As a business development company, we are generally not able to issue our common stock at a price below net asset value without first obtaining required approvals from our stockholders and our board of directors. We have obtained such approval from our shareholders in February 2010, which will remain in effect for twelve months. Also, subject to the requirements of the 1940 Act, we may issue rights to acquire our common stock at a price below the current net asset value of the common stock if our board of directors determines that such sale is in our best interests and the best interests of our common stockholders. In any such case, the price at which our securities are to be issued and sold may not be less than a price, that in the determination of our board of directors, closely approximates the market value of such securities. We will not offer transferable subscription rights to our stockholders at a price equivalent to less than the then current net asset value per share of common stock, excluding underwriting commissions, unless we first file a post-effective amendment that is declared effective by the SEC with respect to such issuance and the common stock to be purchased in connection with the rights represents no more than one-third of our outstanding common stock at the time such rights are issued. In addition, we note that for us to file a post-effective amendment to a registration statement on Form N-2, we must then be qualified to register our securities on Form S-3. If we raise additional funds by issuing more common stock or warrants or senior securities convertible into, or exchangeable for, our common stock, the percentage ownership of our common stockholders at that time would decrease, and our common stockholders may experience dilution.

Securitization. In addition to issuing securities to raise capital as described above, we anticipate that in the future, as market conditions permit, we may securitize our loans to generate cash for funding new investments. To securitize loans, we may create a wholly owned subsidiary, contribute a pool of loans to the subsidiary and have the subsidiary issue primarily investment grade debt securities to purchasers who we would expect to be willing to accept a substantially lower interest rate than the loans earn. We would retain all or a portion of the equity in the securitized pool of loans. Our retained equity would be exposed to any losses on the portfolio of loans before any of the debt securities would be exposed to such losses. Accordingly, if the pool of loans experienced a low level of losses due to defaults, we would earn an incremental amount of income on our retained equity but we would be exposed, up to

14

Table of Contents

the amount of equity we retained, to that proportion of any losses we would have experienced if we had continued to hold the loans in our portfolio. We would not treat the debt issued by such a subsidiary as senior securities. An inability to successfully securitize our loan portfolio could limit our ability to grow our business and fully execute our business strategy and adversely affect our earnings, if any. Moreover, the successful securitization of a portion of our loan portfolio might expose us to losses as the residual loans in which we do not sell interests will tend to be those that are riskier and more apt to generate losses.

SBA Debentures. In addition to issuing securities and using securitizations to raise capital as described above, we anticipate that in the future, as permitted under SBA regulations, we may, through our wholly owned subsidiary, SBIC LP, issue SBA debentures to generate cash for funding new investments. To issue SBA debentures, we may request commitments for debt capital from the SBA. SBIC LP would be exposed to any losses on its portfolio of loans, however, such debentures are non-recourse to us.

There are significant potential conflicts of interest which could impact our investment returns.

The professionals of our Investment Adviser and Administrator may serve as officers, directors or principals of entities that operate in the same or a related line of business as we do or of investment funds managed by affiliates of PennantPark Investment that may be formed in the future. The Investment Adviser and Administrator may be engaged by such funds at any time and without the prior approval of our stockholders or our board of directors. Our board of directors monitors any potential conflict that may arise upon such a development. Accordingly, if this occurs, they may have obligations to investors in those entities, the fulfillment of which might not be in the best interests of us or our stockholders. Officers of our Investment Adviser and Administrator are currently providing managerial assistance to our controlled affiliate.

In the course of our investing activities, we will pay investment advisory and incentive fees to our Investment Adviser, and will reimburse our Investment Adviser for certain expenses it incurs. As a result, investors in our common stock will invest on a gross basis and receive distributions on a net basis after expenses, resulting in a lower rate of return than an investor might achieve through direct investments. Accordingly, there may be times when the management team of the Investment Adviser has interests that differ from those of our stockholders, giving rise to a conflict.

We have entered into a license agreement (the License Agreement) with PennantPark Investment Advisers, pursuant to which our Investment Adviser has agreed to grant us a royalty-free non-exclusive license to use the name PennantPark. Under the License Agreement, we will have the right to use the PennantPark name for so long as the Investment Adviser or one of its affiliates remains our investment adviser. Other than with respect to this limited license, we have no legal right to the PennantPark name. In addition, we pay PennantPark Investment Administration, an affiliate of the Investment Adviser, our allocable portion of overhead and other expenses incurred by PennantPark Investment Administration in performing its obligations under our Administration Agreement, including rent and our allocable portion of the cost of our chief financial officer and chief compliance officer and their respective staffs. These arrangements may create conflicts of interest that our board of directors must monitor.

Our wholly owned SBIC subsidiary is licensed by the SBA and is subject to SBA regulations.

Effective July 30, 2010, our wholly owned subsidiary, SBIC LP, received a license from the SBA to operate as an SBIC under the 1958 Act and is regulated by the SBA. The SBA places certain limitations on the financing terms of investments by SBICs in portfolio companies and regulates the types of financings and prohibits investing in certain industries. Compliance with SBIC requirements may cause our SBIC subsidiary to invest at less competitive rates according to applicable SBA regulations.

15

Table of Contents

Further, SBA regulations require that a licensed SBIC be periodically examined and audited by the SBA to determine its compliance with the relevant SBA regulations. If our SBIC subsidiary fails to comply with applicable SBA regulations, the SBA could, depending on the severity of the violation, limit or prohibit its use of debentures, declare outstanding debentures immediately due and payable, and/or limit it from making new investments. In addition, the SBA can revoke or suspend a license for willful or repeated violation of, or willful or repeated failure to observe, any provision of the Small Business Investment Act of 1958 or any rule or regulation promulgated thereunder. These actions by the SBA would, in turn, negatively affect us because our SBIC subsidiary is our wholly owned subsidiary.

SBA-guaranteed debentures are non-recourse to us, have a 10-year maturity, and may be prepaid at any time without penalty. The interest rate of SBA-guaranteed debentures is fixed at the time of issuance at a market-driven spread over 10-year U.S. Treasury Notes. Leverage through SBA-guaranteed debentures is subject to required capitalization thresholds. SBA current regulations limit the amount that SBIC LP may borrow to a maximum of \$150 million, which is up to twice its regulatory capital. This means that SBIC LP may access the maximum borrowing if it has \$75 million in regulatory capital, which generally equates to the amount of its equity capital. However, we have capitalized SBIC LP with a lesser amount.

We currently use borrowed funds to make investments and are exposed to the typical risks associated with leverage.

Because we borrow funds to make investments we are exposed to increased risk of loss due to our use of debt to make investments. A decrease in the value of our investments will have a greater negative impact on the net asset value attributable to our common stock than it would if we did not use debt. Our ability to pay distributions is restricted when our asset coverage ratio is not at least 200%, and any amounts that we use to service our indebtedness are not available for distribution to our common stockholders.

Our current and future debt is governed by the terms of our credit facility and may be governed by an indenture or other instrument containing covenants restricting our operating flexibility. We, and indirectly our stockholders, bear the cost of issuing and servicing debt. Any convertible or exchangeable securities that we issue in the future may have rights, preferences and privileges more favorable than those of our common stock.

Additionally, our subsidiary, SBIC LP, has received borrowed funds from the SBA through its debenture program and has received commitments for additional SBA debentures. In connection with the filing of its SBA license application, PennantPark Investment applied for exemptive relief from the SEC to permit us to exclude the debt of SBIC LP from our consolidated asset coverage ratio.

There can be no assurance that we will be able to capitalize SBIC LP with sufficient regulatory capital to access the maximum borrowing amount available or that we will receive an exemptive relief from the SEC with respect to the SBA debentures. If we are granted exemptive relief, our ratio of total assets on a consolidated basis to outstanding to indebtedness may be greater than 200%, which while providing increased investment flexibility, would also increase our exposure to risks associated with leverage.

Market conditions may make it difficult to extend the maturity of or refinance our existing indebtedness and any failure to do so could have a material adverse effect on our business.

We currently utilize a revolving five-year, \$300.0 million credit facility to make investments in our portfolio companies. Our credit facility expires in June 2012. The life of our investments typically exceeds the duration of our indebtedness under our credit facility. This means that we will have to extend the maturity of our credit facility or refinance our indebtedness under our credit facility in order to continue to maintain control over our portfolio assets. In addition, under current market conditions, we believe it will be difficult to renew or refinance our credit facility on terms as favorable as those in our existing credit facility. In particular, market interest rates have escalated significantly for borrowers such as us since we entered into our credit facility in June 2007. If we fail to refinance the indebtedness outstanding under our credit facility at the time it becomes due and payable, the

16

Table of Contents

administrative agent of the credit facility may elect to exercise various remedies, including the sale of all or a portion of the collateral securing the credit facility, subject to certain restrictions. The illiquidity of our investments may make it difficult for us to sell such investments. If we are required to sell our investments on short-term notice, we may not receive the value that we have recorded for such investments, and this could materially damage our results of operations.

If we incur additional debt, it could increase the risk of investing in our shares.

We have indebtedness outstanding pursuant to our credit facility and expect in the future to borrow additional amounts under our credit facility and, subject to market availability, to increase the size of our credit facility. Lenders have fixed dollar claims on our assets that are superior to the claims of our common stockholders or preferred stockholders, if any, and we have granted a security interest in our assets, excluding those of SBIC LP, in connection with our credit facility borrowings. In the case of a liquidation event, those lenders would receive proceeds before our stockholders. Additionally, the SBA as a lender and an administrative agent, has a superior claim over the assets of our SBIC in relation to our lender. In addition, borrowings or SBA debentures, also known as leverage, magnify the potential for gain or loss on amounts invested and, therefore, increase the risks associated with investing in our securities. Leverage is generally considered a speculative investment technique. If the value of our assets decreases, leveraging would cause the net asset value attributable to our common stock to decline more than it otherwise would have had we not leveraged. Similarly, any decrease in our revenue would cause our net income to decline more than it would have had we not borrowed funds and could negatively affect our ability to make distributions on our common or preferred stock. Our ability to service any debt that we incur depends largely on our financial performance and is subject to prevailing economic conditions and competitive pressures.

As of September 30, 2010, we had outstanding borrowings of \$233.1 million under our credit facility (including a temporary draw of \$5.2 million) and \$14.5 million outstanding under the SBA debentures (including temporary financings of \$14.0 million). Our consolidated debt outstanding was \$ 247.6 million and had a weighted average annual interest rate at the time of 1.32% exclusive of the fee on undrawn commitment of 0.20% and 3.43% upfront fees on the SBA debentures. Accordingly, to cover the annual interest on our borrowings outstanding at September 30, 2010, at the then current rate, we would have to receive an annual yield of at least 0.46%. This example is for illustrative purposes only, and actual interest rates on our credit facility borrowings and SBA debentures are likely to fluctuate. The costs associated with our borrowings, including any increase in the management fee payable to our Investment Adviser, will be borne by our common stockholders.

As a business development company, we generally are required to meet a coverage ratio of total assets to total borrowings and other senior securities, which include all of our borrowings and any preferred stock we may issue in the future, of at least 200% of total indebtedness. If this ratio declines below 200%, we may not be able to incur additional debt and may need to sell a portion of our investments to repay some debt when it is disadvantageous to do so, and we may not be able to make distributions.

The following table is designed to illustrate the effect on return to a holder of our common stock of the leverage created by our use of borrowing at September 30, 2010 of 33% of total assets (including such borrowed funds), at a weighted average rate at the time of 1.32%, and assuming hypothetical annual returns on our portfolio of minus 10 to plus 10 percent. The table also assumes that we will maintain a constant level and weighted average rate of leverage. The amount of leverage that we use will vary from time to time. As can be seen, leverage generally increases the return to stockholders when the portfolio return is positive and decreases return when the portfolio return is negative. Actual returns may be greater or less than those appearing in the table.

Assumed return on portfolio (net of expenses) ⁽¹⁾	-10.0%	-5.0%	0	5.0%	10.0%
Corresponding return to common stockholders ⁽²⁾	-19.2%	-10.0%	-0.8%	8.4%	17.6%

(1) The assumed portfolio return is required by regulation of the SEC and is not a prediction of, and does not represent, our projected or actual performance.

17

Table of Contents

(2) In order to compute the corresponding return to common stockholders, the assumed return on portfolio is multiplied by the total value of our assets at the beginning of the period to obtain an assumed return to us. From this amount, all interest expense expected to be accrued during the period is subtracted to determine the return available to stockholders. The return available to stockholders is then divided by the total value of our net assets as of the beginning of the period to determine the corresponding return to common stockholders.

We are exposed to risks associated with changes in interest rates that may affect our cost of capital and net investment income.

Since we borrow money to make investments, our net investment income depends, in part, upon the difference between the rate at which we borrow funds and the rate at which we invest those funds. As a result, we can offer no assurance that a significant change in market interest rates will not have a material adverse effect on our net investment income. In the period from June 25, 2007, when we executed our credit facility, through September 30, 2010, the applicable LIBOR rate has decreased from 5.3% to 0.3%. In periods of rising interest rates, our cost of funds will increase, which could reduce our net investment income. We may use interest rate risk management techniques in an effort to limit our exposure to interest rate fluctuations. These techniques may include various interest rate hedging activities to the extent permitted by the 1940 Act. These activities may limit our ability to participate in the benefits of lower interest rates with respect to the hedged portfolio. Adverse developments resulting from changes in interest rates or hedging transactions could have a material adverse effect on our business, financial condition and results of operations. Also, we have limited experience in entering into hedging transactions, and we will initially have to purchase or develop such expertise. See Management s Discussion and Analysis of Financial Conditions and Results of Operations Quantitative and Qualitative Disclosures about Market Risk.

A rise in the general level of interest rates can be expected to lead to higher interest rates applicable to our debt investments. Accordingly, an increase in interest rates would make it easier for us to meet or exceed the incentive fee hurdle and may result in a substantial increase of the amount of incentive fees payable to our Investment Adviser with respect to Pre-Incentive Fee Net Investment Income.

Furthermore, the initial rate on SBIC LP s temporary SBA debentures will be reset in March 2011, the next pooling date, at a spread above the 10-year treasury and will remain fixed for 10 years from such date. Thus, while the rate is fixed from September 30, 2010 until March 2011, we are exposed to risks associated with changes in interest rates until March 2011 on any current and future temporary borrowings. In addition, SBA debentures incurred the future may bear significantly less attractive borrowing terms depending upon the then-applicable fixed rates.

General interest rate fluctuations may have a substantial negative impact on our investments, the value of our common stock and our rate of return on invested capital. A reduction in the interest rates on new investments relative to interest rates on current investments could also have an adverse impact on our net interest income. An increase in interest rates could decrease the value of any investments we hold which earn fixed interest rates and also could increase our interest expense, thereby decreasing our net income. Also, an increase in interest rates available to investors could make investment in our common stock less attractive if we are not able to increase our dividend rate, which could reduce the value of our common stock.

We may in the future determine to fund a portion of our investments with preferred stock, which would magnify the potential for loss and the risks of investing in us in the same way as our borrowings.

Preferred stock, which is another form of leverage, has the same risks to our common stockholders as borrowings because the dividends on any preferred stock we issue must be cumulative. If we issue preferred securities they would rank—senior—to common stock in our capital structure. Payment of dividends on, and repayment of the liquidation preference of, such preferred stock would typically take preference over any

18

Table of Contents

dividends or other payments to our common stockholders. Also, preferred stockholders are not, typically, subject to any of our expenses or losses and are not entitled to participate in any income or appreciation in excess of their stated preference. Furthermore, preferred stockholders would have separate voting rights and may have rights, preferences or privileges more favorable than those of our common stock. Also, the issuance of preferred securities could have the effect of delaying, deferring or preventing a transaction or a change of control that might involve a premium price for our common stockholders or otherwise be in your best interest.

We may in the future determine to fund a portion of our investments with debt securities, which would magnify the potential for loss and the risks of investing in us in the same way as our borrowings.

As a result of an issuance of debt securities, including SBA debentures, we would be exposed to typical risks associated with leverage, including an increased risk of loss and an increase in expenses, which are ultimately borne by our common stockholders. Payment of interest on such debt securities must take preference over any other dividends or other payments to our common stockholders. If we issue debt securities, it is likely that such securities will be governed by an indenture or other instrument containing covenants restricting our operating flexibility. In addition, such securities may be rated by rating agencies, and in obtaining a rating for such securities, we may be required to abide by operating and investment guidelines that could further restrict our operating flexibility. Furthermore, any amounts that we use to service our indebtedness would not be available for distributions to our common stockholders.

If we issue preferred stock and/or debt securities, the net asset value and market value of our common stock may become more volatile.

We cannot assure you that the issuance of preferred stock and/or debt securities would result in a higher yield or return to the holders of our common stock. The issuance of preferred stock and/or debt securities would likely cause the net asset value and market value of our common stock to become more volatile. If the dividend rate on the preferred stock, or the interest rate on the debt securities, were to approach the net rate of return on our investment portfolio, the benefit of leverage to the holders of our common stock would be reduced. If the dividend rate on the preferred stock, or the interest rate on the debt securities, were to exceed the net rate of return on our portfolio, the use of leverage would result in a lower rate of return to the holders of common stock than if we had not issued the preferred stock or debt securities. Any decline in the net asset value of our investment would be borne entirely by the holders of our common stock. Therefore, if the market value of our portfolio were to decline, the leverage would result in a greater decrease in net asset value to the holders of our common stock than if we were not leveraged through the issuance of preferred stock. This decline in net asset value would also tend to cause a greater decline in the market price for our common stock

There is also a risk that, in the event of a sharp decline in the value of our net assets, we would be in danger of failing to maintain required asset coverage ratios which may be required by the preferred stock and/or debt securities or of a downgrade in the ratings of the preferred stock and/or debt securities or our current investment income might not be sufficient to meet the dividend requirements on the preferred stock or the interest payments on the debt securities. In order to counteract such an event, we might need to liquidate investments in order to fund redemption of some or all of the preferred stock and/or debt securities. In addition, we would pay (and the holders of our common stock would bear) all costs and expenses relating to the issuance and ongoing maintenance of the preferred stock and/or debt securities. Holders of preferred stock and/or debt securities may have different interests than holders of common stock and may at times have disproportionate influence over our affairs.

Holders of any preferred stock that we may issue will have the right to elect members of the board of directors and have class voting rights on certain matters.

The 1940 Act requires that holders of shares of preferred stock must be entitled as a class to elect two directors at all times and to elect a majority of the directors if dividends on such preferred stock are in arrears by

19

two years or more, until such arrearage is eliminated. In addition, certain matters under the 1940 Act require the separate vote of the holders of any issued and outstanding preferred stock, including changes in fundamental investment restrictions and conversion to open-end status and, accordingly, preferred stockholders could veto any such changes. Restrictions imposed on the declarations and payment of dividends or other distributions to the holders of our common stock and preferred stock, both by the 1940 Act and by requirements imposed by rating agencies, might impair our ability to maintain our qualification as a RIC for U.S. federal income tax purposes.

The trading market or market value of any publicly issued debt securities may be volatile.

If we publicly issue debt securities, they may or may not have an established trading market. We cannot assure investors that a trading market for our publicly issued debt securities would develop or be maintained if developed. In addition to our creditworthiness, many factors may materially adversely affect the trading market for, and market value of, our publicly issued debt securities. These factors include the following:

the time remaining to the maturity of these debt securities;

the outstanding principal amount of debt securities with terms identical to these debt securities;

the supply of debt securities trading in the secondary market, if any;

the redemption or repayment features, if any, of these debt securities;

the level, direction and volatility of market interest rates generally; and

market rates of interest higher or lower than rates borne by the debt securities.

There also may be a limited number of buyers for our debt securities. This too may materially adversely affect the market value of the debt securities or the trading market for the debt securities.

Our credit ratings may not reflect all risks of an investment in debt securities.

Our credit ratings, if any, are an assessment of our ability to pay our obligations. Consequently, real or anticipated changes in our credit ratings will generally affect the market value of any publicly issued debt securities. Our credit ratings, however, may not reflect the potential impact of risks related to market conditions generally or other factors discussed above on the market value of, or trading market for, any publicly issued debt securities.

Terms relating to redemption may materially adversely affect the return on any debt securities.

If we issue debt securities that are redeemable at our option, we may choose to redeem the debt securities at times when prevailing interest rates are lower than the interest rate paid on the debt securities. In addition, if the debt securities are subject to mandatory redemption, we may be required to redeem the debt securities at times when prevailing interest rates are lower than the interest rate paid on the debt securities. In this circumstance, a holder of our debt securities may not be able to reinvest the redemption proceeds in a comparable security at an effective interest rate as high as the debt securities being redeemed.

If we issue subscription rights or warrants for our common stock, your interest in us may be diluted as a result of such rights or warrants offering.

Stockholders who do not fully exercise rights or warrants issued to them in an offering of subscription rights or warrants to purchase our common stock should expect that they will, at the completion of the offering, own a smaller proportional interest in us than would otherwise be the case if they fully exercised their rights or warrants. We cannot state precisely the amount of any such dilution in share ownership because we

do not know what proportion of the common stock would be purchased as a result of any such offering.

In addition, if the subscription price or warrant price is less than our net asset value per share of common stock at the time of such offering, then our stockholders would experience an immediate dilution of the aggregate

20

Table of Contents

net asset value of their shares as a result of the offering. The amount of any such decrease in net asset value is not predictable because it is not known at this time what the subscription price, warrant price or net asset value per share will be on the expiration date of such rights offering or what proportion of our common stock will be purchased as a result of any such offering.

We may experience fluctuations in our quarterly results.

We could experience fluctuations in our quarterly operating results due to a number of factors, including the interest rate payable on the debt securities we acquire, the default rate on such securities, the level of our expenses, variations in, and the timing of the recognition of, realized and unrealized gains or losses, the degree to which we encounter competition in our markets and general economic conditions. However, as a result of our irrevocable election to apply the fair value option to our credit facility future decreases of fair value of our debt will have a corresponding increase to our net asset value. Further increases of fair value of our debt will have the opposite effect. This will tend to mitigate volatility in our earnings and net asset value. As a result of these factors, results for any period should not be relied upon as being indicative of performance in future periods.

Changes in laws or regulations governing our operations may adversely affect our business.

We and our portfolio companies are subject to regulation by laws at the local, state and federal levels. These laws and regulations, as well as their interpretation, may be changed from time to time. Accordingly, any change in these laws or regulations could have a material adverse effect on our business.

Our board of directors may change our investment objectives, operating policies and strategies without prior notice or stockholder approval.

Our board of directors has the authority to modify or waive certain of our operating policies and strategies without prior notice and without stockholder approval (except as required by the 1940 Act). However, absent stockholder approval, we may not change the nature of our business so as to cease to be, or withdraw our election as, a business development company. We cannot predict the effect any changes to our current operating policies and strategies would have on our business, operating results and value of our stock. Nevertheless, the effects may adversely affect our business and impact our ability to make distributions.

RISKS RELATING TO THE ILLIQUID NATURE OF OUR PORTFOLIO ASSETS

We invest in illiquid assets, and our valuation procedures with respect to such assets may result in our recording values that are materially different than the values we ultimately receive upon disposition of such assets.

All of our investments are recorded using broker/dealers quotes, or at fair value as determined in good faith by our board of directors. We expect that primarily most, if not all, of our investments (other than cash and cash equivalents) and credit facility borrowings will be classified as Level 3 under ASC 820, Fair Value Measurements. This means that our portfolio valuations will be based on unobservable inputs and our own assumptions about how market participants would price the asset or liability. We expect that inputs into the determination of fair value of our portfolio investments and credit facility borrowings will require significant management judgment or estimation. Even if observable market data is available, such information may be the result of consensus pricing information or broker quotes which include a disclaimer that the broker would not be held to such a price in an actual transaction. The non-binding nature of consensus pricing and/or quotes accompanied by disclaimer materially reduces the reliability of such information.

Determining fair value requires that judgment be applied to the specific facts and circumstances of each portfolio investment while employing a consistently applied valuation process for the types of investments we make. In determining fair value in good faith, we generally obtain financial and other information from portfolio companies, which may represent unaudited, projected or pro forma financial information. Unlike banks, we are

21

Table of Contents

not permitted to provide a general reserve for anticipated loan losses; we are instead required by the 1940 Act to specifically fair value each individual investment on a quarterly basis. We record unrealized appreciation if we believe that the underlying portfolio company has appreciated in value. Likewise, we record unrealized depreciation if we believe that the underlying portfolio company has depreciated in value. As a result, there will be uncertainty as to the value of our portfolio investments.

We adjust quarterly the valuation of our portfolio to reflect our board of directors determination of the fair value of each investment in our portfolio. Any changes in fair value are recorded in the statement of operations as net change in unrealized appreciation or depreciation.

At September 30, 2010, most of our portfolio assets were recorded at fair value as determined in good faith by our board of directors. As we invest a greater percentage of our total assets in private investments, more of our portfolio assets will be recorded at fair value as determined in good faith by our board of directors. Our board of directors uses the services of one or more nationally recognized independent valuation firms to aid it in determining the fair value of these securities. The factors that may be considered in fair value pricing of our investments include the nature and realizable value of any collateral, the portfolio company s ability to make payments and its earnings and cash flows, the markets in which the portfolio company does business, comparison to publicly traded companies and other relevant factors. Because valuations may fluctuate over short periods of time and may be based on estimates, our determinations of fair value may differ materially from the values that would have been used if a ready market for these securities existed. Additionally, valuations of private securities and private companies are inherently uncertain. Our net asset value could be adversely affected if our determinations regarding the fair value of our investments were materially higher than the values that we ultimately realize upon the disposal of such securities.

The lack of liquidity in our investments may adversely affect our business.

We may acquire our investments directly from the issuer in privately negotiated transactions. Substantially all of these securities are subject to legal and other restrictions on resale or are otherwise less liquid than publicly traded securities. We typically exit our investments when the portfolio company has a liquidity event such as a sale, refinancing, or initial public offering of the company, but we are not required to do so.

The illiquidity of our investments may make it difficult or impossible for us to sell such investments if the need arises, particularly in light of recent market developments in which investor appetite for illiquid securities was substantially diminished. In addition, if we are required to liquidate all or a portion of our portfolio quickly, we may realize significantly less than the value at which we have previously recorded our investments. In addition, we may face other restrictions on our ability to liquidate an investment in a portfolio company to the extent that we have material non-public information regarding such portfolio company.

Securities purchased by us that are liquid at the time of purchase may subsequently become illiquid due to events relating to the issuer of the securities, market events, economic conditions or investor perceptions. Domestic and foreign markets are complex and interrelated, so that events in one sector of the world markets or economy, or in one geographical region, can reverberate and have materially negative consequences for other market, economic or regional sectors in a manner that may not be foreseen and which may materially harm our business.

A general disruption in the credit markets could materially damage our business.

We are susceptible to the risk of significant loss if we are forced to discount the value of our investments in order to provide liquidity to meet our liability maturities. Our borrowings under our credit facility are collateralized by the assets in our investment portfolio. A general disruption in the credit markets could result in a diminished appetite for our securities. In addition, with respect to over-the-counter traded securities, the continued viability of any over-the-counter secondary market depends on the continued willingness of dealers and other participants to purchase the securities.

22

Table of Contents

If the fair value of our assets declines substantially, we may fail to maintain the asset coverage ratios stipulated by the 1940 Act, which could, in turn, cause us to lose our status as a business development company and materially impair our business operations. Our liquidity could be impaired further by an inability to access the capital markets or to draw down our credit facility. These situations may arise due to circumstances that we may be unable to control, such as a general disruption in the credit markets, a severe decline in the value of the U.S. dollar, a sharp economic downturn or an operational problem that affects third parties or us, and could materially damage our business.

We rely in part on our over-the-counter securities to provide us with adequate liquidity, but even these securities did face liquidity constraints under recent market conditions.

The market for other over-the-counter traded securities has weakened in the recent past as the viability of any over-the-counter secondary market depends on the continued willingness of dealers and other participants to purchase the securities.

RISKS RELATED TO OUR INVESTMENTS

Our investments in prospective portfolio companies may be risky, and you could lose all or part of your investment.

We intend to invest primarily in senior secured loans, mezzanine debt and selected equity investments issued by U.S. middle-market companies.

Senior Secured Loans: When we extend senior secured loans, we will generally take a security interest in the available assets of these portfolio companies, including the equity interests of their subsidiaries, although this will not always be the case. We expect this security interest, if any, to help mitigate the risk that we will not be repaid. However, there is a risk that the collateral securing our loans may decrease in value over time, may be difficult to sell in a timely manner, may be difficult to appraise and may fluctuate in value based upon the success of the business and market conditions, including as a result of the inability of the portfolio company to raise additional capital. Also, in some circumstances, our lien could be subordinated to claims of other creditors. In addition, deterioration in a portfolio company s financial condition and prospects, including its inability to raise additional capital, may be accompanied by deterioration in the value of the collateral for the loan. Consequently, the fact that a loan is secured does not guarantee that we will receive principal and interest payments according to the loan s terms, or at all, or that we will be able to collect on the loan should we be forced to enforce our remedies.

Mezzanine Debt: Our mezzanine debt investments will generally be subordinated to senior secured loans and will generally be unsecured. This may result in an above average amount of risk and volatility or a loss of principal. These investments may involve additional risks that could adversely affect our investment returns. To the extent interest payments associated with such debt are deferred, such debt may be subject to greater fluctuations in valuations, and such debt could subject us and our stockholders to non-cash income. Since we will not receive cash prior to the maturity of some of our mezzanine debt investments, such investments may be of greater risk than cash paying loans.

Equity Investments: We have made and expect to continue to make selected equity investments. In addition, when we invest in senior secured loans or mezzanine debt, we may acquire warrants to purchase equity investments from time to time. Our goal is ultimately to dispose of these equity investments and realize gains upon our disposition of such interests. However, the equity investments we receive may not appreciate in value and, in fact, may decline in value. Accordingly, we may not be able to realize gains from our equity investments, and any gains that we do realize on the disposition of any equity investments may not be sufficient to offset any other losses we experience.

23

In addition, investing in middle-market companies involves a number of significant risks, including but not limited to:

companies may have limited financial resources and may be unable to meet their obligations under their debt securities that we hold, which may be accompanied by a deterioration in the value of any collateral and a reduction in the likelihood of us realizing any guarantees we may have obtained in connection with our investment;

they typically have shorter operating histories, narrower product lines and smaller market shares than larger businesses, which tend to render them more vulnerable to competitors—actions and changing market conditions, as well as general economic downturns;

they are more likely to depend on the management talents and efforts of a small group of persons; therefore, the death, disability, resignation or termination of one or more of these persons could have a material adverse impact on our portfolio company and, in turn, on us;

they generally have less predictable operating results, may from time to time be parties to litigation, may be engaged in rapidly changing businesses with products subject to a substantial risk of obsolescence, and may require substantial additional capital to support their operations, finance expansion or maintain their competitive position. In addition, our executive officers, directors and our Investment Adviser may, in the ordinary course of business, be named as defendants in litigation arising from our investments in the portfolio companies; and

they may have difficulty accessing the capital markets to meet future capital needs, which may limit their ability to grow or to repay their outstanding indebtedness upon maturity.

We may invest up to 30% of our assets in investments that are not qualifying assets for business development companies under the 1940 Act. If we do not invest a sufficient portion of our assets in qualifying assets, we could be precluded from investing in assets that we deem to be attractive.

As a business development company, we may not acquire any asset other than qualifying assets, as defined under the 1940 Act, unless at the time the acquisition is made such qualifying assets represent at least 70% of the value of our total assets. Qualifying assets include investments in U.S. operating companies whose securities are not listed on a national securities exchange and companies listed on a national securities exchange subject to a market capitalization limit of \$250 million. Qualifying assets also include cash, cash items, government securities and high quality debt securities maturing in one year or less from the time of investment.

We believe that most of our senior secured loans and mezzanine debt investments will constitute qualifying assets. However, we may be precluded from investing in what we believe are attractive investments if such investments are not qualifying assets for purposes of the 1940 Act. If we do not invest a sufficient portion of our assets in qualifying assets, we will be prohibited from making any additional investment that is not a qualifying asset and could be forced to forgo attractive investment opportunities. Similarly, these rules could prevent us from making follow-on investments in existing portfolio companies (which could result in the dilution of our position) or could require us to dispose of investments at inappropriate times in order to comply with the 1940 Act. If we need to dispose of such investments quickly, it would be difficult to dispose of such investments on favorable terms. For example, we may have difficulty in finding a buyer and, even if we do find a buyer, we may have to sell the investments at a substantial loss.

We are a non-diversified investment company within the meaning of the 1940 Act, and therefore we generally are not limited with respect to the proportion of our assets that may be invested in securities of a single issuer.

We are classified as a non-diversified investment company within the meaning of the 1940 Act, which means that we are not limited by the 1940 Act with respect to the proportion of our assets that we may invest in securities of a single issuer, excluding limitations on stake holdings in investment companies. To the extent that

24

Table of Contents

we assume large positions in the securities of a small number of issuers, our net asset value may fluctuate to a greater extent than that of a diversified investment company as a result of changes in the financial condition or the market s assessment of the issuer. We may also be more susceptible to any single economic or regulatory occurrence than a diversified investment company. Beyond our income tax diversification requirements, we do not have fixed guidelines for diversification, and our investments could be concentrated in relatively few portfolio companies.

Economic recessions or downturns could impair our portfolio companies and harm our operating results.

Many of our portfolio companies are susceptible to economic slowdowns or recessions and may be unable to repay our loans during these periods. Therefore, our non-performing assets are likely to increase, and the value of our portfolio is likely to decrease during these periods. Adverse economic conditions also may decrease the value of collateral securing some of our loans and the value of our equity investments. Economic slowdowns or recessions could lead to financial losses in our portfolio and a material decrease in revenues, net income and assets. Unfavorable economic conditions also could increase our funding costs, limit our access to the capital markets or result in a decision by lenders not to extend credit to us. These events could prevent us from increasing investments and materially harm our operating results.

A portfolio company s failure to satisfy financial or operating covenants imposed by us or other lenders could lead to defaults and potential termination of its loans and foreclosure on its secured assets, which could trigger cross-defaults under other agreements and jeopardize our portfolio company s ability to meet its obligations under the debt securities that we hold. We may incur expenses to the extent necessary to seek recovery upon default or to negotiate new terms with a defaulting portfolio company. Depending on the facts and circumstances of our investments and the extent of our involvement in the management of a portfolio company, upon the bankruptcy of a portfolio company, a bankruptcy court may recharacterize our debt investments as equity investments and subordinate all or a portion of our claim to that of other creditors. This could occur even though we may have structured our investment as a senior secured loan.

If we fail to make follow-on investments in our portfolio companies, this could impair the value of our portfolio.

Following an initial investment in a portfolio company, we may make additional investments in that portfolio company as follow-on investments, in order to:

increase or maintain in whole or in part our equity ownership percentage;

exercise warrants, options or convertible securities that were acquired in the original or subsequent financing; or

attempt to preserve or enhance the value of our investment.

We have the discretion to make any follow-on investments, subject to the availability of capital resources. We may elect not to make follow-on investments or otherwise lack sufficient funds to make those investments. Any failure to make follow-on investments may, in some circumstances, jeopardize the continued viability of a portfolio company and our initial investment, or may result in a missed opportunity for us to increase our participation in a successful operation. Even if we have sufficient capital to make a desired follow-on investment, we may elect not to make a follow-on investment because we may not want to increase our concentration of risk, because we prefer other opportunities, or because we are inhibited by compliance with business development company requirements or the desire to maintain our tax status.

Because we do not generally hold controlling equity interests in our portfolio companies, we are not in a position to exercise control over our portfolio companies or to prevent decisions by management of our portfolio companies that could decrease the value of our investments.

Because we do not, generally, have controlling equity positions in our portfolio companies, we are subject to the risk that a portfolio company may make business decisions with which we disagree, and the stockholders and

Table of Contents

management of a portfolio company may take risks or otherwise act in ways that are adverse to our interests. Due to the lack of liquidity for the debt and equity investments that we typically hold in our portfolio companies, we may not be able to dispose of our investments in the event we disagree with the actions of a portfolio company, and may therefore suffer a decrease in the value of our investments.

An investment strategy focused primarily on privately held companies, including controlled equity interests, presents certain challenges, including the lack of available or comparable information about these companies, a dependence on the talents and efforts of only a few key portfolio company personnel and a greater vulnerability to economic downturns.

We have invested and intend to continue to invest primarily in privately held companies. Generally, little public information exists about these companies, and we will rely on the ability of our Investment Adviser s investment professionals to obtain adequate information to evaluate the potential returns from investing in these companies. If they are unable to uncover all material information about these companies, we may not make a fully informed investment decision, and we may lose value on our investments. Also, privately held companies frequently have less diverse product lines and smaller market presence than larger competitors. These factors could materially adversely affect our investment returns as compared to companies investing primarily in the securities of public companies.

Our portfolio companies may incur debt that ranks equally with, or senior to, our investments in such companies.

We invest primarily in senior secured loans, mezzanine debt and equity investments issued by our portfolio companies. The portfolio companies usually will have, or may be permitted to incur, other debt that ranks equally with, or senior to, the debt securities in which we invest. By their terms, such debt instruments may provide that the holders are entitled to receive payment of interest or principal on or before the dates on which we are entitled to receive payments in respect of the debt securities in which we invest. Also, in the event of insolvency, liquidation, dissolution, reorganization or bankruptcy of a portfolio company, holders of debt instruments ranking senior to our investment in that portfolio company would typically be entitled to receive payment in full before we receive any distribution in respect of our investment. After repaying such senior creditors, the portfolio company may not have any remaining assets to use for repaying its obligation to us. In the case of debt ranking equally with debt securities in which we invest, we would have to share on an equal basis any distributions with other creditors holding such debt in the event of an insolvency, liquidation, dissolution, reorganization or bankruptcy of the relevant portfolio company.

Our incentive fee may induce the Investment Adviser to make speculative investments.

The incentive fee payable by us to PennantPark Investment Advisers may create an incentive for PennantPark Investment Advisers to make investments on our behalf that are risky or more speculative than would be the case in the absence of such compensation arrangement. The incentive fee payable to our Investment Adviser is calculated based on a percentage of our return on invested capital. This may encourage our Investment Adviser to use leverage to increase the return on our investments. Under certain circumstances, the use of leverage may increase the likelihood of default, which would disfavor the holders of our common stock. In addition, our Investment Adviser will receive the incentive fee based, in part, upon net capital gains realized on our investments. Unlike that portion of the incentive fee based on income, there is no hurdle applicable to the portion of the incentive fee based on net capital gains. As a result, the Investment Adviser may have a tendency to invest more capital in investments that are likely to result in capital gains as compared to income producing securities. Such a practice could result in our investing in more speculative securities than would otherwise be the case, which could result in higher investment losses, particularly during economic downturns.

The part of our incentive fee payable to PennantPark Investment Advisers that relates to net investment income is computed and paid on income that has been accrued but that we may not have yet received in cash.

26

Table of Contents

PennantPark Investment Advisers is not obligated to reimburse us for any such incentive fees even if we subsequently incur losses or never receive in cash the deferred income that was previously accrued. As a result, there is a risk that we will pay incentive fees with respect to income that we never receive in cash.

We may make investments that cause our shareholders to bear investment advisory fees and other expenses on such investments in addition to our management fees and expenses.

We may invest, to the extent permitted by law, in the securities and instruments of other investment companies and companies that would be investment companies but are excluded from the definition of investment company provided in Section 3(c) of the 1940 Act. To the extent we so invest, we will bear our ratable share of any such investment company s expenses, including management and performance fees. We will also remain obligated to pay investment advisory fees, consisting of a base management fee and incentive fees, to PennantPark Investment Advisers with respect to investments in the securities and instruments of other investment companies under our Investment Management Agreement. With respect to any such investments, each of our stockholders will bear his or her share of the investment advisory fees of PennantPark Investment Advisers as well as indirectly bearing the investment advisory fees and other expenses of any investment companies in which we invest.

We may be obligated to pay our Investment Adviser incentive compensation even if we incur a loss.

Our investment adviser is entitled to incentive compensation for each fiscal quarter in an amount equal to a percentage of the excess of our investment income for that quarter (before deducting incentive compensation, net operating losses and certain other items) above a threshold return for that quarter. Our pre-incentive fee net investment income for incentive compensation purposes excludes realized and unrealized capital losses that we may incur in the fiscal quarter, even if such capital losses result in a net loss on our statement of operations for that quarter. Thus, we may be required to pay our manager incentive compensation for a fiscal quarter even if there is a decline in the value of our portfolio or we incur a net loss for that quarter.

Our investments in foreign debt securities may involve significant risks in addition to the risks inherent in U.S. investments.

Our investment strategy contemplates potential investments in securities of companies located outside of the United States. Investing in companies located outside of the United States may expose us to additional risks not typically associated with investing in U.S. companies. These risks include changes in exchange control regulations, political and social instability, expropriation, imposition of foreign taxes, less liquid markets and less available information than is generally the case in the United States, higher transaction costs, less government supervision of exchanges, brokers and issuers, less developed bankruptcy laws, difficulty in enforcing contractual obligations, lack of uniform accounting and auditing standards and greater price volatility.

Although most of our investments will be U.S. dollar-denominated, any investments denominated in a foreign currency will be subject to the risk that the value of a particular currency will change in relation to one or more other currencies. Among the factors that may affect currency values are trade balances, the level of short-term interest rates, differences in relative values of similar assets in different currencies, long-term opportunities for investment and capital appreciation, and political developments. We may employ hedging techniques to minimize these risks, but we can offer no assurance that we will, in fact, hedge currency risk or, that if we do, such strategies will be effective.

We may expose ourselves to risks if we engage in hedging transactions.

If we engage in hedging transactions, we may expose ourselves to risks associated with such transactions. We may borrow under a credit facility in currencies selected to minimize our foreign currency exposure or use instruments such as forward contracts, currency options and interest rate swaps, caps, collars and floors to seek to hedge against fluctuations in the relative values of our portfolio positions from changes in currency exchange rates and market interest rates. Hedging against a decline in the values of our portfolio positions does not

27

Table of Contents

eliminate the possibility of fluctuations in the values of such positions or prevent losses if the values of such positions decline. However, such hedging can establish other positions designed to gain from those same developments, thereby offsetting the decline in the value of such portfolio positions. Such hedging transactions may also limit the opportunity for gain if the values of the underlying portfolio positions should increase. Moreover, it may not be possible to hedge against an exchange rate or interest rate fluctuation that is so generally anticipated that we are not able to enter into a hedging transaction at an acceptable price.

While we may enter into such transactions to seek to reduce currency exchange rate and interest rate risks, unanticipated changes in currency exchange rates or interest rates may result in poorer overall investment performance than if we had not engaged in any such hedging transactions. In addition, the degree of correlation between price movements of the instruments used in a hedging strategy and price movements in the portfolio positions being hedged may vary. Moreover, for a variety of reasons, we may not seek to establish a perfect correlation between such hedging instruments and the portfolio holdings being hedged. Any such imperfect correlation may prevent us from achieving the intended hedge and expose us to risk of loss. In addition, it may not be possible to hedge fully or perfectly against currency fluctuations affecting the value of securities denominated in non-U.S. currencies because the value of those securities is likely to fluctuate as a result of factors not related to currency fluctuations.

Provisions of the Maryland General Corporation Law and of our charter and bylaws could deter takeover attempts and have an adverse impact on the price of our common stock.

The Maryland General Corporation Law, our charter and our bylaws contain provisions that may discourage, delay or make more difficult a change in control of PennantPark Investment or the removal of our directors. We are subject to the Maryland Business Combination Act, the application of which is subject to any applicable requirements of the 1940 Act. Our board of directors has adopted a resolution exempting us from the Business Combination Act any business combination between us and any other person, subject to prior approval of such business combination by our board, including approval by a majority of our disinterested directors. If the resolution exempting business combinations is repealed or our board does not approve a business combination, the Business Combination Act may discourage third parties from trying to acquire control of us and increase the difficulty of consummating such an offer. Our bylaws exempt from the Maryland Control Share Acquisition Act acquisitions of our common stock by any person. If we amend our bylaws to repeal the exemption from the Control Share Acquisition Act, the Control Share Acquisition Act also may make it more difficult for a third party to obtain control of us and increase the difficulty of consummating such an offer.

We have also adopted other measures that may make it difficult for a third party to obtain control of us, including provisions of our charter classifying our board of directors in three classes serving staggered three-year terms, and provisions of our charter authorizing our board of directors to classify or reclassify shares of our stock in one or more classes or series, to cause the issuance of additional shares of our stock, and to amend our charter, without stockholder approval, to increase or decrease the number of shares of stock that we have authority to issue. These provisions, as well as other provisions of our charter and bylaws, may delay, defer or prevent a transaction or a change in control that might otherwise be in the best interests of our stockholders.

RISKS RELATING TO AN INVESTMENT IN OUR COMMON STOCK

We have obtained and may again obtain, the approval of our stockholders to issue shares of our common stock at prices below the then current net asset value per share of our common stock. We have also issued, and in the future we may again issue shares of our common stock at a price below the then current net asset value per share of common stock. Any such issuance could materially dilute your interest in our common stock and reduce our net asset value per share.

On February 2, 2010, our stockholders approved a proposal that authorizes us to sell shares of our common stock below the then current net asset value per share of our common stock in one or more offerings for a 12-month period. Our most recent offering was on August 23, 2010, where we sold shares of our common stock

28

Table of Contents

below the then current net asset value per share of common stock. Such approval has allowed and will continue to allow us to access the capital markets in a way that we were previously unable to as a result of restrictions that, absent stockholder approval, apply to business development companies under the 1940 Act. Any decision to sell shares of our common stock below the then current net asset value per share of our common stock in one or more offerings is subject to the determination by our board of directors that such issuance and sale is in our and our stockholders best interests.

Any sale or other issuance of shares of our common stock at a price below net asset value per share has resulted and will continue to result in an immediate dilution to your interest in our common stock and a reduction of our net asset value per share. This dilution would occur as a result of a proportionately greater decrease in a stockholder s interest in our earnings and assets and voting interest in us than the increase in our assets resulting from such issuance. Because the number of future shares of common stock that may be issued below our net asset value per share and the price and timing of such issuances are not currently known, we cannot predict the actual dilutive effect of any such issuance. We also cannot determine the resulting reduction in our net asset value per share of any such issuance at this time. We caution you that such effects may be material, and we undertake to describe all the material risks and dilutive effects of any offering that we make at a price below our then current net asset value in the future in a prospectus supplement issued in connection with any such offering.

Because we intend to distribute substantially all of our income to our stockholders to maintain our status as a RIC, we will need to raise additional capital to finance our growth. If funds are not available to us, we may need to curtail new investments, and our common stock value could decline.

In order to satisfy the requirements applicable to a RIC, we intend to distribute to our stockholders substantially all of our net ordinary income and net capital gain income except for certain net long-term capital gains, some or all of which we may retain, pay applicable income taxes with respect thereto and elect to treat as deemed distributions to our stockholders. As a business development company, we generally are required to meet a coverage ratio of total assets to total senior securities, which includes all of our borrowings and any preferred stock we may issue in the future, of at least 200% of indebtedness. This requirement limits the amount we may borrow. If the value of our assets declines, we may be unable to satisfy this test. If that happens, we may be required to sell a portion of our investments or sell additional common stock and, depending on the nature of our leverage, to repay a portion of our indebtedness at a time when such sales and repayments may be disadvantageous. In addition, the issuance of additional securities could dilute the percentage ownership of our current stockholders in us.

We will be partially dependent on our SBIC subsidiary for cash distributions to enable us to meet the RIC distribution requirements. Our SBIC subsidiary may be limited by the SBA regulations governing SBICs, from making certain distributions to us that may be necessary to maintain our status as a RIC. We may have to request a waiver of the SBA s restrictions for our SBIC subsidiary to make certain distributions to maintain our RIC status. We cannot assure you that the SBA will grant such waiver and if our SBIC subsidiary is unable to obtain a waiver, compliance with the SBA regulations may result in an entity-level tax on us.

There is a risk that our stockholders may not receive distributions or that our distributions may not grow over time.

We intend to make distributions on a quarterly basis to our stockholders out of assets legally available for distribution. We cannot assure you that we will achieve investment results that will allow us to make a specified level of cash distributions or year-to-year increases in cash distributions. In addition, due to the asset coverage test applicable to us as a business development company, we may be limited in our ability to make distributions. Further, if more stockholders opt to receive cash dividends and other distributions rather than participate in our dividend reinvestment plan, we may be forced to liquidate some of our investments and raise cash in order to make distribution payments, which could materially harm our business. Finally, to the extent we make distributions to stockholders which include a return of capital, that portion of the distribution essentially constitutes a return of the stockholders investment. Although such return of capital may not be taxable, such distributions may increase an investor s tax liability for capital gains upon the future sale of our common stock.

29

Investing in our shares may involve an above average degree of risk.

The investments we make in accordance with our investment objectives may result in a higher amount of risk and volatility than alternative investment options or loss of principal. Our investments in portfolio companies may be highly speculative and aggressive and therefore, an investment in our shares may not be suitable for someone with lower risk tolerance. See Market for Registrant's Common Equity, Related Stockholder Matters and Issuer Purchases of Equity Securities for more information.

There is a risk that our common stockholders may receive our stock as dividends, in which case they may be required to pay tax in excess of the cash they receive.

In January 2010, the Internal Revenue Service extended a revenue procedure that temporarily allows a RIC to distribute its own stock as a dividend for the purpose of fulfilling its distribution requirements. Pursuant to this revenue procedure, a RIC may treat a distribution of its own stock as a dividend if (1) the stock is publicly traded on an established securities market in the United States, (2) the distribution is declared with respect to a taxable year ending on or before December 31, 2011 and (3) each shareholder may elect to receive his or her entire distribution in either cash or stock of the RIC subject to a limitation on the aggregate amount of cash to be distributed to all shareholders, which must be at least 10% of the aggregate declared distribution. If too many shareholders elect to receive cash, each shareholder electing to receive cash will receive a pro rata amount of cash (with the balance of the distribution paid in stock). In no event will any shareholder electing to receive cash receive less than 10% of his or her entire distribution in cash. We have not elected to distribute stock as a dividend but reserve the right to do so.

If we distribute our common stock as a dividend of our taxable income, a shareholder could receive up to 90% of the amount of the dividend declared in shares of our common stock with the remaining amount in cash. The total dividend declared would be taxable income to a shareholder although he or she may only receive 10% of the dividend in cash to pay any taxes due on the dividend.

We may allocate the net proceeds from an offering in ways with which you may not agree.

We have significant flexibility in investing the net proceeds of an offering and may use the net proceeds from an offering in ways with which you may not agree or for purposes other than those contemplated at the time of the offering.

Our shares may trade at discounts from net asset value or at premiums that are unsustainable over the long term.

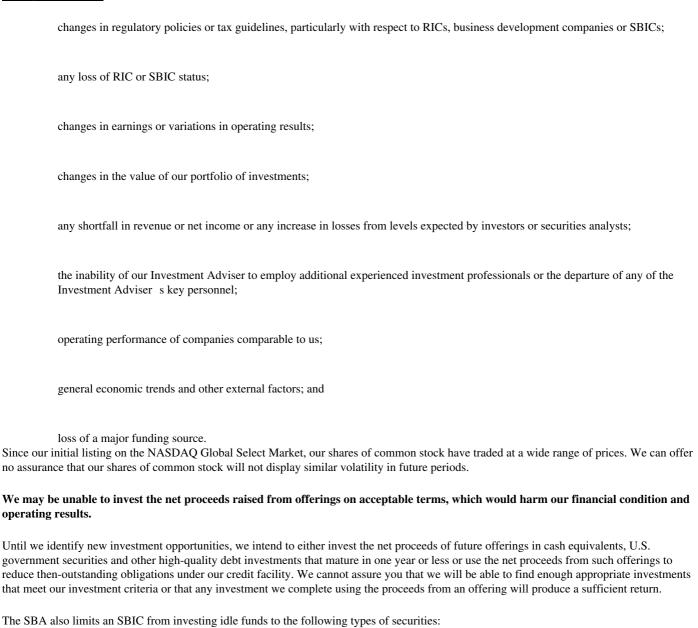
Shares of business development companies may trade at a market price that is less than the net asset value that is attributable to those shares. Our shares have traded above and below our NAV. Our shares traded on NASDAQ Global Select Market at \$10.61 and \$8.11 as of September 30, 2010 and 2009, respectively. Our NAV was \$10.69 and \$11.85, as of September 30, 2010 and 2009, respectively. The possibility that our shares of common stock will trade at a discount from net asset value or at a premium that is unsustainable over the long term is separate and distinct from the risk that our net asset value will decrease. It is not possible to predict whether our shares will trade at, above or below net asset value in the future.

The market price of our common stock may fluctuate significantly.

The market price and liquidity of the market for shares of our common stock may be significantly affected by numerous factors, some of which are beyond our control and may not be directly related to our operating performance. These factors include:

significant volatility in the market price and trading volume of securities of business development companies or other companies in our sector, which are not necessarily related to the operating performance of these companies;

30



direct obligations of, or obligations guaranteed as to principal and interest by, the United States government, which mature 15 months from the date of the investment;

repurchase agreements with federally insured institutions with a maturity of seven days or less (and the securities underlying the repurchase obligations must be direct obligations of or guaranteed by the federal government);

certificates of deposit with a maturity of one year or less, issued by a federally insured institution; or

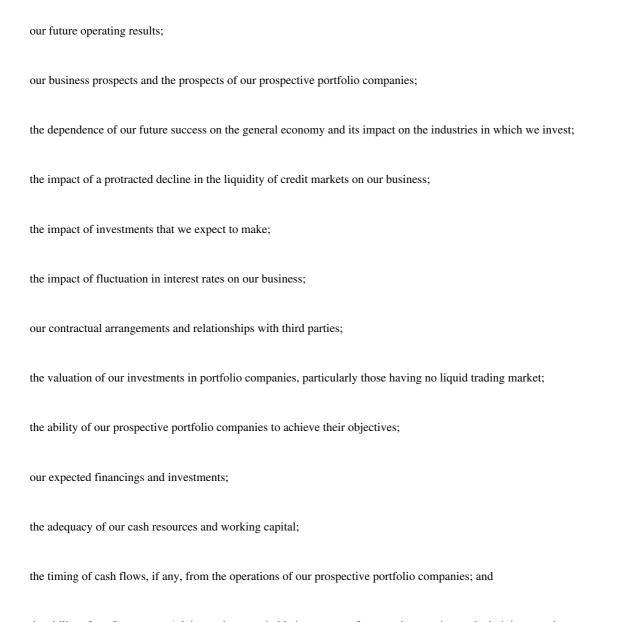
a deposit account in a federally insured institution that is subject to withdrawal restriction of one year or less. Sales of substantial amounts of our securities may have an adverse effect on the market price of our securities.

Sales of substantial amounts of our securities, or the availability of such securities for sale, could adversely affect the prevailing market prices for our securities. If this occurs and continues it could impair our ability to raise additional capital through the sale of securities should we desire to do so.

31

FORWARD-LOOKING STATEMENTS

This prospectus contains statements that constitute forward-looking statements, which relate to both us and our consolidated SBIC subsidiary regarding future events or our future performance or financial condition. These forward-looking statements are not historical facts, but rather are based on current expectations, estimates and projections about our industry, our beliefs and our assumptions. The forward-looking statements contained in this prospectus involve risks and uncertainties for both us and our consolidated SBIC subsidiary, including statements as to:



the ability of our Investment Adviser to locate suitable investments for us and to monitor and administer our investments.

We use words such as anticipates, believes, expects, intends, seeks and similar expressions to identify forward-looking statements. Undue influence should not be placed on the forward looking statements as our actual results could differ materially from those projected in the forward-looking statements for any reason, including the factors set forth in our preliminary prospectus entitled Risk Factors and elsewhere.

We have based the forward-looking statements included in this prospectus on information available to us on the date of this prospectus, and we assume no obligation to update any such forward-looking statements. Although we undertake no obligation to revise or update any

forward-looking statements in this prospectus, whether as a result of new information, future events or otherwise, you are advised to consult any additional disclosures that we may make directly to you or through supplemental prospectus that we in the future may file with the Securities and Exchange Commission, or the SEC, including annual reports on Form 10-K, quarterly reports on Form 10-Q and current reports on Form 8-K.

You should understand that, under Sections 27A(b)(2)(B) of the Securities Act and Section 21E(b)(2)(B) of the Exchange Act, the safe harbor provisions of the Private Securities Litigation Reform Act of 1995 do not apply to statements made in connection with any offering of securities pursuant to this prospectus or in the periodic reports we file under the Exchange Act.

32

USE OF PROCEEDS

We may use the net proceeds from selling securities pursuant to this prospectus to reduce our then-outstanding obligations under our credit facility, to invest in new or existing portfolio companies, to capitalize our SBIC subsidiary or for other general corporate purposes. Any supplements to this prospectus relating to an offering may more fully indentify the use of the proceeds from such offering.

As of September 30, 2010, we had \$66.9 million unused borrowing capacity and \$233.1 million (including a \$5.2 million temporary draw) in borrowings outstanding under our \$300.0 million credit facility. Borrowings under our credit facility bear interest at an annual rate equal to LIBOR + 100 basis points per annum. At September 30, 2010, this corresponded to a weighted average interest rate at that time of 1.34% exclusive of the fee on undrawn commitment of 0.20%. The credit facility is a five-year revolving facility with a stated maturity date of June 25, 2012 and is secured by substantially all of the assets in our investment portfolio. Amounts repaid under our credit facility will remain available for future borrowings.

As of September 30, 2010, we have committed \$50.0 million to SBIC LP, funded it with equity capital of \$14.5 million and had SBA debentures outstanding of \$14.5 million. SBA debentures are non-recourse to us, have a 10-year maturity, and may be prepaid at any time without penalty. The interest rate of SBA debentures is fixed at the time of issuance at a market-driven spread over 10-year U.S. Treasury Notes. Of the \$14.5 million of SBA debentures outstanding, \$0.5 million is fixed for 10-years with a rate of 3.50% (inclusive of the SBA annual fee and exclusive of 3.43% of upfront fees) and \$14.0 million is temporary financing currently bearing a rate of 0.84% that will reset to a market-driven rate in March 2011. The remaining unused SBA debentures totaled \$19.0 million as of September 30, 2010, subject to customary regulatory requirements. See recent developments for information pertaining to the increased commitment and availability under the SBA debenture program.

We may invest the proceeds from an offering of securities in new or existing portfolio companies, and such investments may take up to a year from the closing of such offering, in part because privately negotiated investments in illiquid securities or private middle-market companies require substantial due diligence and structuring. During this period, we may use the net proceeds from our offering to reduce then-outstanding obligations under our credit facility, which may dilute our net asset value per share, or to invest such proceeds in cash equivalents, U.S. government securities and other high-quality debt investments that mature in one year or less. We expect to earn yields on such investments, if any, that are lower than the interest income that we anticipate receiving in respect of investments in our assets. As a result, any distributions we make during this investment period may be lower than the distributions that we would expect to pay when such proceeds are fully invested in non-temporary investments. The management fee payable by us will not be reduced while our assets are invested in any such temporary investments. See Regulation Temporary Investments for more information.

33

SELECTED FINANCIAL DATA

We have derived the annual financial information below from our audited and unaudited financial data and, in the opinion of management, such information reflects all adjustments (consisting of normal recurring adjustments) that are necessary to present fairly the results of such periods. The Statement of operations data, Per share data and Balance sheet data for the years ended September 30, 2010, 2009 and 2008, and for the period from January 11, 2007 (inception) through September 30, 2007 are derived from our consolidated financial statements which have been audited by KPMG LLP, our independent registered public accounting firm. This selected financial data should be read in conjunction with our consolidated financial statements and related notes thereto and Management s Discussion and Analysis of Financial Condition and Results of Operations and Regulation Senior Securities in this prospectus.

(Dollar amounts in thousands, except per share data)	Year ended September 30, 2010 Audited	Year ended September 30, 2009 Audited	Year ended September 30, 2008 Audited	For the period from January 11, 2007 (inception) through September 30, 2007 Audited
Statement of operations data:				
Total investment income	\$ 60,140	\$ 45,119	\$ 39,811	\$ 13,107
Net expenses before base management fee waiver	28,065	22,400	21,676	6,444
Net expenses after base management fee waiver ⁽¹⁾	28,065	22,400	21,255	5,803
Net investment income	32,075	22,719	18,556	7,304
Net realized and unrealized gain (loss)	(15,539)	13,083	(59,259)	(24,004)
Net increase (decrease) in net assets resulting				
from operations	16,535	35,802	(40,703)	(16,699)
Per share data:				
Net asset value (at period end)	10.69	11.85	10.00	12.83
Net investment income ⁽²⁾	1.09	1.08	0.88	0.35
Net realized and unrealized gain (loss)(2)	(0.53)	0.62	(2.81)	(1.15)
Net increase (decrease) in net assets resulting				
from operations ⁽²⁾	0.56	1.70	(1.93)	(0.80)
Distributions declared ^{(2),(6)}	(1.09)	(0.96)	(0.90)	(0.36)
Balance sheet data (at period end):				
Total assets	711,494	512,381	419,811	555,008
Total investment portfolio	664,724	469,760	372,148	291,017
Borrowings outstanding	233,641(5)	175,475(5)	202,000	10,000
Payable for investments and unfunded			,	·
investments	74,988	25,821		273,339
Total net asset value	386,575	300,580	210,728	270,393
Other data:				
Total return ⁽³⁾	44.79%	30.39%	(38.58)%	(8.29)%
Number of portfolio companies (at period end) ⁽⁴⁾	43	42	37	38
Yield on debt portfolio (at period end) ⁽⁴⁾	12.7%	11.4%	11.1%	10.1%
([22		2012/0

⁽¹⁾ The base management fee waiver was in effect from Inception through March 31, 2008. See Certain Relationships and Transaction for more information.

⁽²⁾ Based on the weighted average shares outstanding for the respective periods.

⁽³⁾ Based on the change in market price per share during the periods and taking into account dividends and distributions, if any, reinvested in accordance with our dividend reinvestment plan. Total return is not annualized for a period less than one year.

⁽⁴⁾ Unaudited.

- (5) At fair value in the case of our credit facility.
- (6) Determined based on taxable income calculated in accordance with income tax regulations which may differ from amounts determined under U.S. generally accepted accounting principles.

34

Selected Quarterly Data (Unaudited)

(dollar amounts in thousands, except per share data)

	2010			
	Q4	Q3	Q2	Q1
Total investment income	\$ 16,681	\$ 16,335	\$ 13,525	\$ 13,599
Net investment income	\$ 8,957	\$ 8,821	\$ 7,059	\$ 7,238
Net realized and unrealized (loss) gain	\$ (2,326)	\$ (4,561)	\$ (10,090)	\$ 1,438
Net increase (decrease) in net assets resulting from operations	\$ 6,630	\$ 4,260	\$ (3,031)	\$ 8,676
Earnings per common share	\$ 0.20	\$ 0.13	\$ (0.11)	\$ 0.34
Net asset value per share at the end of the quarter	\$ 10.69	\$ 10.94	\$ 11.07	\$ 11.86
Market value per share at the end of the quarter	\$ 10.61	\$ 9.55	\$ 10.37	\$ 8.92
	2009			
m . 1:	Q4	Q3	Q2	Q1
Total investment income	\$ 11,847	\$ 10,770	\$ 10,425	\$ 12,077
Net investment income (loss)	\$ 6,018	\$ 5,666	\$ 5,267	\$ 5,768
Net realized and unrealized gain (loss)	\$ 20,162	\$ (6,486)	\$ 36,932	\$ (37,525)
Net increase (decrease) in net assets resulting from operations	\$ 26,180	\$ (820)	\$ 42,199	\$ (31,757)
Earnings per common share	\$ 1.23	\$ (0.04)	\$ 2.00	\$ (1.51)
Net asset value per share at the end of the quarter	\$ 11.85	\$ 11.72	\$ 12.00	\$ 10.24
Market value per share at the end of the quarter	\$ 8.11	\$ 7.10	\$ 3.75	\$ 3.61
	2008			
	Q4	Q3	Q2	Q1
Total investment income	\$ 11,431	\$ 9,662	\$ 9,714	\$ 9,004
Net investment income (loss)	\$ 5,434	\$ 3,941	\$ 4,449	\$ 4,732
Net realized and unrealized gain (loss)	\$ (16,475)	\$ 11,263	\$ (37,778)	\$ (16,269)
Net increase (decrease) in net assets resulting from operations	\$ (11,041)	\$ 15,204	\$ (33,329)	\$ (10,207)
Earnings per common share	\$ (0.53)	\$ 0.72	\$ (1.58)	\$ (0.54)
Net asset value per share at the end of the quarter	\$ 10.00	\$ 10.77	\$ 10.26	\$ 12.07
Market value per share at the end of the quarter	\$ 7.41	\$ 7.21	\$ 8.51	\$ 10.02
Market value per share at the end of the quarter	ψ /. T 1	ψ /.Δ1	ψ 0.51	Ψ 10.02

	2007		
	Q4	Q3	Q2*
Total investment income	\$ 6,909	\$ 5,425	\$ 773
Net investment income (loss)	\$ 4,348	\$ 3,208	\$ (251)
Net realized and unrealized gain (loss)	\$ (18,870)	\$ (5,152)	\$ 18
Net increase (decrease) in net assets resulting from operations	\$ (14,522)	\$ (1,944)	\$ (234)
Earnings per common share	\$ (0.70)	\$ (0.09)	\$ (0.01)
Net asset value per share at the end of the quarter	\$ 12.83	\$ 13.74	\$ 12.08
Market value per share at the end of the quarter	\$ 13.40	\$ 14.04	(1)

^{*} From January 11, 2007 (inception of operations)

⁽¹⁾ Our common shares began trading on April 19, 2007.

MANAGEMENT S DISCUSSION AND ANALYSIS OF FINANCIAL CONDITION

AND RESULTS OF OPERATIONS

The information contained in this section should be read in conjunction with the selected financial data and our consolidated financial statements and notes thereto appearing elsewhere in this prospectus.

Overview

PennantPark Investment Corporation is a business development company whose objectives are to generate both current income and capital appreciation through debt and equity investments primarily in U.S. middle-market companies in the form of senior secured loans, mezzanine debt and equity investments.

We believe the middle-market offers attractive risk-reward to investors due to the limited amount of capital available for such companies. PennantPark Investment seeks to create a diversified portfolio that includes senior secured loans, mezzanine debt and equity investments by investing approximately \$10 to \$50 million of capital, on average, in the securities of middle-market companies. We use the term middle-market to refer to companies with annual revenues between \$50 million and \$1 billion. We expect this investment size to vary proportionately with the size of our capital base. The companies in which we invest are typically highly leveraged, and, in most cases, are not rated by national rating agencies. If such companies were rated, we believe that they would typically receive a rating below investment grade (between BB and CCC under the Standard & Poor s system) from the national rating agencies. In addition, we expect our debt investments to generally range in maturity from three to ten years.

Our investment activity depends on many factors, including the amount of debt and equity capital available to middle-market companies, the level of merger and acquisition activity for such companies, the general economic environment and the competitive environment for the types of investments we make. The turmoil in the credit markets has adversely affected each of these factors and has resulted in a broad-based reduction in the demand for, and valuation of, middle-market debt instruments. These conditions may present us with attractive investment opportunities, as we believe that there are many middle-market companies that need senior secured and mezzanine debt financing. We have used, and expect to continue to use, our credit facility, the SBA debentures, proceeds from the rotation of our portfolio and proceeds from public and private offerings of securities to finance our investment objectives.

Organization and Structure of PennantPark Investment Corporation

PennantPark Investment Corporation was organized under the Maryland General Corporation Law in January 2007. We are a closed-end, externally managed, non-diversified investment company that has elected to be treated as a business development company under the 1940 Act. As such, we are required to comply with certain regulatory requirements. For instance, we generally have to invest at least 70% of our total assets in qualifying assets , including securities of U.S. private companies or thinly traded public companies, public companies with a market capitalization of less than \$250 million, cash, cash equivalents, U.S. government securities and high quality debt investments that mature in one year or less.

Our wholly owned SBIC subsidiary, PennantPark SBIC LP, was organized as a Delaware limited partnership on May 7, 2010 and received a license from the SBA to operate as an SBIC under Section 301(c) of the 1958 Act on July 30, 2010. Our SBIC s objective is to generate both current income and capital appreciation through debt and equity investments. SBIC LP, generally, invests with us in SBA eligible businesses that meet the investment criteria used by PennantPark Investment.

Our investment activities are managed by PennantPark Investment Advisers. Under our Investment Management Agreement, we have agreed to pay our Investment Adviser an annual base management fee based on our average adjusted gross assets as well as an incentive fee based on our investment performance.

PennantPark Investment, through the Investment Adviser, manages day-to-day operations of and provides investment advisory services to SBIC LP under its investment management agreement. The SBIC LP investment management agreement does not affect the management or incentive fees that we pay to the Investment Advisor on a consolidated basis. We have also entered into an Administration Agreement with PennantPark Investment Administration. Under our Administration Agreement, we have agreed to reimburse the Administrator for our allocable portion of overhead and other expenses incurred by the Administrator in performing its obligations under our Administration Agreement, including rent and our allocable portion of the costs of compensation and related expenses of our chief compliance officer, chief financial officer and their respective staffs. PennantPark Investment, through the Administrator, provides similar services to SBIC LP under its administration agreement with us. Our board of directors, a majority of whom are independent of us and PennantPark Investment Advisers supervise our activities.

Revenues

We generate revenue in the form of interest income on the debt securities we hold and capital gains and distributions, if any, on investment securities that we may acquire in portfolio companies. Our debt investments, whether in the form of senior secured loans or mezzanine debt, typically have a term of three to ten years and bear interest at a fixed or floating rate. Interest on debt securities is generally payable quarterly or semiannually. In some cases, some of our investments provide for deferred interest payments or PIK. The principal amount of the debt securities and any accrued but unpaid interest generally becomes due at the maturity date. In addition, we may generate revenue in the form of commitment, origination, structuring or diligence fees, fees for providing managerial assistance and possibly consulting fees. Loan origination fees, original issue discount and market discount or premium are capitalized, and we accrete or amortize such amounts as income. We record prepayment premiums on loans and debt securities as income. Dividend income, if any, is recognized on an accrual basis on the ex-dividend date to the extent that we expect to collect such amounts.

Expenses

federal, state and local taxes;

Our primary operating expenses include the payment of management fees to our Investment Adviser, our allocable portion of overhead under our Administration Agreement and other operating costs as detailed below. Our management fee compensates our Investment Adviser for its work in identifying, evaluating, negotiating, consummating and monitoring our investments. Additionally, we pay interest expense on the outstanding debt we accrue under our credit facility and SBA debentures. We bear all other direct or indirect costs and expenses of our operations and transactions, including:

the cost of calculating our net asset value, including the cost of any third-party valuation services;

the cost of effecting sales and repurchases of shares of our common stock and other securities;

fees payable to third parties relating to, or associated with, making investments, including fees and expenses associated with performing due diligence and reviews of prospective investments or complementary businesses;

expenses incurred by the Investment Adviser in performing due diligence and reviews of investments;

transfer agent and custodial fees;

fees and expenses associated with marketing efforts;

federal and state registration fees and any stock exchange listing fees;

independent directors fees and expenses;
brokerage commissions;
fidelity bond, directors and officers/errors and omissions liability insurance and other insurance premiums;

37

direct costs such as printing, mailing, long distance telephone and staff;

fees and expenses associated with independent audits and outside legal costs;

costs associated with our reporting and compliance obligations under the 1940 Act, the 1958 Act and applicable federal and state securities laws; and

all other expenses incurred by either the Administrator or us in connection with administering our business, including payments under our Administration Agreement that will be based upon our allocable portion of overhead, and other expenses incurred by the Administrator in performing its obligations under our Administration Agreement, including rent and our allocable portion of the costs of compensation and related expenses of our chief compliance officer, chief financial officer and their respective staffs.

During periods of asset growth, we expect our general and administrative expenses to be relatively stable or decline as a percentage of total assets and increase during periods of asset declines. Incentive fees, interest expense and costs relating to future offerings of securities would be

The SEC requires that Total Annual Expenses be calculated as a percentage of net assets in the chart on page 6 of this prospectus rather than as a percentage of total assets. Total assets include assets that have been funded with borrowed monies (leverage). For reference, the chart below illustrates our Total Annual Expenses as a percentage of total assets:

Estimated Annual Expenses (as a Percentage of Total Assets)

Base management fees	$2.00\%^{(1)}$
Incentive fees payable under the Investment Management Agreement	$1.13\%^{(2)}$
Interest payments on borrowed funds	$0.52\%^{(3)}$
Other expenses	$0.65\%^{(4)}$
Total Annual Expenses	4.30%

- (1) The contractual management fee is calculated at an annual rate of 2.00% of our average adjusted gross assets. See Certain Relationships and Transactions Investment Management Agreement for more information.
- (2) The portion of incentive fees paid with respect to net investment income is based on actual amounts incurred during the year ended September 30, 2010. Such incentive fees are based on performance, vary from year to year, and are not paid unless our performance exceeds specified thresholds. Incentive fees in respect of net investment income do not include incentive fees in respect of net capital gains. The portion of our incentive fee paid in respect of net capital gains is determined and payable in arrears as of the end of each calendar year (or upon termination of the Investment Management Agreement, as of the termination date) and equals 20.0% of our realized capital gains, if any, on a cumulative basis from inception through the end of each calendar year, computed net of all realized capital losses and unrealized capital depreciation on a cumulative basis, less the aggregate amount of any previously paid capital gain incentive fees. As we cannot predict our future net investment income or capital gains, the incentive fee paid in future years, if any, may be substantially different than the fee earned during the year ended September 30, 2010. See Certain Relationships and Transactions Investment Management Agreement for more information and Note 3 to our consolidated financial statements included in this prospectus.
- (3) As of September 30, 2010, we had \$66.9 million unused borrowing capacity, subject to maintenance of the applicable total assets to debt ratio of 200%, and \$233.1 million (including a \$5.2 million temporary draw) in borrowings outstanding under our \$300.0 million credit facility. As of September 30, 2010, SBIC LP had \$19.0 million unused borrowing capacity, subject to customary regulatory requirements, and \$14.5 million (including \$14.0 million of temporary financing resetting in March 2011) of outstanding SBA debentures

Table of Contents

137

under our \$33.5 million commitment from the SBA. We may use proceeds of an offering of securities under this registration statement to repay outstanding obligations under our credit facility. After completing any such offering, we may continue to borrow under our credit facility or SBIC LP s SBA commitment to finance our investment objectives under the terms of our credit facility and SBA debenture program, respectively. We have estimated the interest expense on borrowed funds to take this into account, however, we caution you that our actual interest expense will depend on prevailing interest rates and our rate of borrowing and may be substantially higher than the estimate provided in this table. See Risk Factors Risks Relating To Our Business and Structure We currently use borrowed funds to make investments and are exposed to the typical risks associated with leverage for more information.

(4) Other expenses includes our general and administrative expenses, professional fees, directors fees, insurance costs, expenses of our dividend reinvestment plan and the expenses of the Investment Adviser reimbursable under our Investment Management Agreement and of the Administrator reimbursable under our Administration Agreement. Such expenses are based on actual other expenses for the year ended September 30, 2010. See the Statement of Operations in our consolidated financial statements.

Critical Accounting Policies

The discussion of our financial condition and results of operation is based upon our consolidated financial statements, which have been prepared in accordance with U.S. generally accepted accounting principles, or GAAP. The preparation of consolidated financial statements requires management to make estimates and assumptions that affect the reported amounts of assets, liabilities, revenues and expenses. Changes in the economic environment, financial markets and any other parameters used in determining such estimates could cause actual results to differ. In addition to the discussion below, we describe our critical accounting policies in the notes to our consolidated financial statements.

Valuation of Portfolio Investments

Our investments generally consist of illiquid securities including debt and equity investments of middle-market companies. All of our investments are recorded using broker/dealers quotes or at fair value as determined in good faith by our board of directors. Our board of directors generally uses market quotations to assess the value of our investments for which market quotations are readily available. We obtain these market values from independent pricing services or at the bid prices obtained from at least two broker/dealers, if available, or by a principal market maker or a primary market dealer. If the board of directors has a bona fide reason to believe any such market quote does not reflect the fair value of an investment, it may independently value such investment by using the valuation procedure that it uses with respect to assets for which market quotations are not readily available. Debt and equity investments that are not publicly traded or whose market prices are not readily available are valued at fair value as determined in good faith by or under the direction of our board of directors. Such determination of fair values involves subjective judgments and estimates. Investments of sufficient credit quality purchased within 60 days of maturity are valued at cost plus accreted discount, or minus amortized premium, which approximates fair value. With respect to unquoted securities, our board of directors, in consultation with our independent third party valuation firms, values each investment considering, among other measures, discounted cash flow models, comparisons of financial ratios of peer companies that are public and other factors.

When an external event such as a purchase transaction, public offering or subsequent equity sale occurs in connection with one of our portfolio companies, our board of directors uses the pricing indicated by the external event to corroborate and/or assist us in our valuation of our investment in such portfolio company. Because there are not always readily available markets for most of the investments in our portfolio, we value certain of our portfolio investments at fair value as determined in good faith by our board of directors using a documented valuation policy and a consistently applied valuation process. Due to the inherent uncertainty of determining the fair value of investments that do not have a readily available market value, the fair value of our investments may differ significantly from the values that would have been used had a readily available market value existed for such investments, and the differences could be material.

39

Table of Contents

With respect to investments for which market quotations are not readily available, or for which market quotations are deemed not reflective of the fair value, our board of directors undertakes a multi-step valuation process each quarter, as described below:

- (1) Our quarterly valuation process begins with each portfolio company or investment being initially valued by the investment professionals of the Investment Adviser responsible for the portfolio investment;
- (2) Preliminary valuation conclusions are then documented and discussed with the management of our Investment Adviser;
- (3) Our board of directors also engages independent valuation firms to conduct independent appraisals of our investments for which market quotations are not readily available or are readily available but deemed not reflective of the fair value of an investment. The independent valuation firm review management s preliminary valuations in light of its own independent assessment and also in light of any market quotations obtained from an independent pricing service, broker, dealer or market maker;
- (4) The audit committee of our board of directors reviews the preliminary valuations of the Investment Adviser and that of the independent valuation firms and responds and supplements the valuation recommendations of the independent valuation firms to reflect any comments; and
- (5) The board of directors discusses the valuations and determines the fair value of each investment in our portfolio in good faith, based on the input of our Investment Adviser, the independent valuation firms and the audit committee.

The Financial Accounting Standards Board, or FASB, issued guidance related to Fair Value Measurements, or ASC 820, which clarifies the definition of fair value and requires companies to expand their disclosure about the use of fair value to measure assets and liabilities in interim and annual periods subsequent to initial recognition. Adoption of ASC 820 requires the use of the price that would be received to sell an asset or paid to transfer a liability in an orderly transaction between market participants at the measurement date. ASC 820 is effective for financial statements issued for fiscal years beginning after November 15, 2007, and interim periods within those fiscal years. We adopted this statement on October 1, 2008. This adoption did not affect the PennantPark Investment s financial position or its results of operations.

ASC 820 classifies the inputs used to measure these fair values into the following hierarchies:

Level 1: Inputs that are quoted prices (unadjusted) in active markets for identical assets or liabilities, accessible by PennantPark Investment at the measurement date.

Level 2: Inputs that are quoted prices for similar assets or liabilities in active markets, or that are quoted prices for identical or similar assets or liabilities in markets that are not active, and inputs that are observable for the asset or liability, either directly or indirectly, for substantially the full term, if applicable, of the financial instrument.

Level 3: Inputs that are unobservable for an asset or liability because they are based on PennantPark Investment s own assumptions about how market participants would price the asset or liability.

The inputs into the determination of fair value may require significant management judgment or estimation. Even if observable market data is available, such information may be the result of consensus pricing information or broker quotes which include a disclaimer that the broker would not be held to such a price in an actual transaction. The non-binding nature of consensus pricing and/or quotes accompanied by disclaimer would result in classification as Level 3 information, assuming no additional corroborating evidence.

A financial instrument s categorization within the valuation hierarchy is based upon the lowest level of input that is significant to the fair value measurement. Generally, all of our investments (other than cash and cash equivalents) and long-term credit facility are classified as Level 3.

40

Table of Contents

Our investments are generally structured as debt and equity investments in the form of senior secured loans, mezzanine debt and equity co-investments. The transaction price, excluding transaction costs, is typically the best estimate of fair value at inception. When evidence supports a subsequent change to the carrying value from the original transaction price, adjustments are made to reflect the expected exit values. Ongoing reviews by our Investment Adviser and independent valuation firms are based on an assessment of each underlying investment, incorporating valuations that consider the evaluation of financing and sale transactions with third parties, expected cash flows and market-based information, including comparable transactions, and performance multiples, among other factors. These nonpublic investments are included in Level 3 of the fair value hierarchy.

The FASB issued guidance on, The Fair Value Option for Financial Assets and Financial Liabilities Including an Amendment of FASB 115, or ASC 825-10. This statement permits an entity to choose to measure many financial instruments and certain other items at fair value. This statement applies to all reporting entities, and contains financial statement presentation and disclosure requirements for assets and liabilities reported at fair value as a consequence of the election. This statement is effective for fiscal years beginning after November 15, 2007 and interim periods within those fiscal years. We adopted ASC 825-10 on October 1, 2008 and have made an irrevocable election to apply the fair value option to our credit facility liability. The fair value option was elected for our credit facility to align the measurement attributes of both the assets and liabilities while mitigating volatility in earnings from using different measurement attributes. Upon adoption, our net asset value increased by \$41.8 million, or \$1.99 per share, due to the fair value adjustment related to our credit facility. For the fiscal years ended September 30, 2010 and 2009, our long-term credit facility had a net change in unrealized (appreciation) depreciation of \$(35.7) million and \$7.8 million, respectively. On September 30, 2010 and 2009, net unrealized appreciation on our long-term credit facility totaled \$13.9 million and \$49.6 million, respectively, which included the cumulative effect of adoption of ASC 825-10 on our credit facility of \$41.8 million. We use a nationally recognized independent valuation services to measure the fair value of our credit facility in a manner consistent with the valuation process that our board of directors uses to value our investments. After adoption, subsequent changes in the fair value of our credit facility will be recorded in the consolidated statement of operations. We have not elected to apply ASC 825-10 to any other financial assets or liabilities.

FASB guidance on, Determining Fair Value When the Volume and Level of Activity for the Asset or Liability Have Significantly Decreased and Identifying Transactions That Are Not Orderly, or ASC 820-10-35-51A. ASC 820-10-35-51A amends ASC 820 to provide additional guidance for estimating fair value when the volume and level of activity for the asset or liability have significantly decreased and includes guidance on identifying circumstances that indicate a transaction is not orderly. It emphasizes that even if there has been a significant decrease in the volume and level of activity for the asset or liability and regardless of the valuation technique used, the objective of a fair value measurement remains the same that the fair value is the price that would be received to sell an asset or paid to transfer a liability in an orderly transaction (that is, not a forced liquidation or distressed sale) between market participants at the measurement date under current market conditions. The guidance in ASC 820-10-35-51A is effective for periods ending after June 15, 2009. We adopted ASC 820-10-35-51A on June 30, 2009, and it did not have a material impact on our financial statements.

Revenue Recognition

We record interest income on an accrual basis to the extent that we expect to collect such amounts. For loans and debt investments with contractual PIK interest which represents contractual interest accrued and added to the loan balance that generally becomes due at maturity, we will generally not accrue PIK interest if the portfolio company valuation indicates that such PIK interest is not collectible. We do not accrue as a receivable interest on loans and debt investments if we determine that it is probable that we will not be able to collect such interest. Loan origination fees, original issue discount, market discount or premium and deferred financing costs on our debt are capitalized, and we then amortize such amounts as interest income or expense as applicable. We record prepayment premiums on loans and debt investments as income. Dividend income, if any, is recognized on an accrual basis on the ex-dividend date to the extent that we expect to collect such amounts.

41

Net Realized Gains or Losses and Net Change in Unrealized Appreciation or Depreciation

We measure realized gains or losses by the difference between the net proceeds from the repayment or sale and the amortized cost basis of the investment, using the specific identification method, without regard to unrealized appreciation or depreciation previously recognized, but considering unamortized upfront fees and prepayment penalties. Net change in unrealized appreciation or depreciation reflects the change in portfolio investment values during the reporting period, including any reversal of previously recorded unrealized appreciation or depreciation, when gains or losses are realized.

Payment-in-Kind Interest or PIK

We have investments in our portfolio which contain a PIK interest provision. PIK interest is added to the principal balance of the investment and is recorded as income. For us to maintain our status as a RIC, substantially all of this income must be paid out to stockholders in the form of dividends, even though we have not collected any cash with respect to PIK securities.

Federal Income Taxes

We operate so as to qualify to maintain our election to be taxed as a RIC under Subchapter M of the Code and intend to continue to do so. Accordingly, we are not subject to federal income tax on the portion of our taxable income and gains distributed to stockholders. To qualify as a RIC, we are required to distribute at least 90% of our investment company taxable income as defined by the Code. Although not required for us to maintain our RIC tax status, we must also distribute an amount at least equal to the sum of 98% of our ordinary income (during each calendar year) plus 98.2% of our net capital gains (during each 12 month period ending on October 31) to avoid a 4% excise tax.

Because federal income tax regulations differ from GAAP, distributions in accordance with tax regulations may differ from net investment income and realized gains recognized for financial reporting purposes. Differences may be permanent or temporary. Permanent differences are reclassified among capital accounts in the financial statements to reflect their tax character. Temporary differences arise when certain items of income, expense, gain or loss are recognized at some time in the future. Differences in classification may also result from the treatment of short-term gains as ordinary income for tax purposes.

Portfolio and Investment Activity

As of September 30, 2010, our portfolio totaled \$664.7 million and consisted of \$234.6 million of senior secured loans, \$156.7 million of second lien secured debt, \$223.9 million of subordinated debt and \$49.5 million of preferred and common equity investments. Our portfolio consisted of 75% fixed-rate (including 26% with a LIBOR or prime floor) and 25% variable-rate investments. Overall, the portfolio had an unrealized appreciation of \$8.0 million. Our overall portfolio consisted of 43 companies with an average investment size of \$15.5 million, a weighted average yield on debt investments of 12.7%, and was invested 35% in senior secured loans, 24% in second lien secured debt, 34% in subordinated debt and 7% in preferred and common equity investments.

As of September 30, 2009, our portfolio totaled \$469.8 million and consisted of \$150.6 million of senior secured loans, \$134.4 million of second lien secured debt, \$157.1 million of subordinated debt and \$27.7 million of preferred and common equity investments. Our debt portfolio consisted of 53% fixed-rate (including 13% with a LIBOR or prime floor) and 47% variable-rate investments. Overall, the portfolio had an unrealized depreciation of \$27.5 million. Our overall portfolio consisted of 42 companies with an average investment size of \$11.2 million and a weighted average yield on debt investments of 11.4%, and was invested 32% in senior secured loans, 29% in second lien secured debt, 33% in subordinated debt and 6% in preferred and common equity investments.

For the fiscal year ended September 30, 2010, we purchased \$309.5 million of investments issued by 17 new and 12 existing portfolio companies with an overall weighted average yield of 14.9% on debt investments.

Table of Contents

This compares to purchasing \$112.7 million in 11 new and 8 existing portfolio companies with an overall weighted average yield of 14.5% on debt investments, and compares to purchasing \$206.8 million in 14 new and 2 existing portfolio companies with an overall weighted average yield of 13.8% on debt investments for the fiscal years ended September 30, 2009 and 2008, respectively.

Results of operations

Set forth below are our results of operations for the fiscal years ended September 30, 2010, 2009 and 2008.

Investment Income

Investment income for the fiscal year ended September 30, 2010, was \$60.1 million, and was primarily attributable to \$16.9 million from senior secured loan investments, \$13.2 million from second lien secured debt investments, and \$24.7 million from subordinated debt investments for the same period. The remaining investment income was primarily attributed to interest income from net accretion of discount and amortization of premium. The increase in investment income over the prior year was due to growth of our portfolio which was also driven by investment of the proceeds from our equity offerings and rotation out of lower yielding assets.

Investment income for the fiscal year ended September 30, 2009, was \$45.1 million, and was primarily attributable to \$6.0 million from senior secured loan investments, \$12.2 million from second lien secured debt investments, and \$24.1 million from subordinated debt investments for the same period. The remaining investment income was primarily attributed to interest income from net accretion of discount and amortization of premium. The increase in investment income over the prior year was due to the growth in our overall portfolio.

Investment income for the fiscal year ended September 30, 2008, was \$39.8 million, and was primarily attributable to \$16.2 from senior secured loan investments, \$14.7 million from second lien secured debt investments, and \$7.2 million from subordinated debt investments for the same period. The remaining investment income was primarily attributed to interest income from short-term investments and to net accretion of discount and amortization of premium. The increase in investment income over the prior year was due to the growth of our portfolio and the transition of the portfolio from temporary to long-term investments.

Expenses

Expenses for the fiscal year ended September 30, 2010, totaled \$28.0 million. Base management fee for the same period totaled \$11.6 million, performance-based incentive fee totaled \$8.0 million, credit facility and SBA debentures related expenses totaled \$3.7 million, general and administrative expenses totaled \$4.6 million and an excise tax of \$0.1 million was incurred. The increase in expenses over the prior year was primarily due to the growth of our portfolio and net investment income.

Expenses for the fiscal year ended September 30, 2009, totaled \$22.4 million. Base management fee for the same period totaled \$7.7 million, performance-based incentive fee totaled \$5.7 million, credit facility related expenses totaled \$4.6 million and general and administrative expenses totaled \$4.4 million. The increase in expenses over the prior year was primarily due to the growth of our portfolio and offset by the reduced borrowing costs under our credit facility.

Net expenses for the fiscal year ended September 30, 2008, totaled \$21.2 million. Net base management fee for the same period totaled \$6.7 million, performance-based incentive fee totaled \$3.8 million, credit facility related expense totaled \$6.3 million and general and administrative expenses totaled \$4.4 million. The increase in expenses other the prior year was due to the growth of our portfolio and the incurrence of additional borrowing costs under our credit facility.

Net Investment Income

Net investment income totaled \$32.1 million or \$1.09 per share, \$22.7 million or \$1.08 per share and \$18.6 million or \$0.88 per share, respectively, for the fiscal years ended September 30, 2010, 2009 and 2008. The

Table of Contents

increase in per share net investment income from 2009 to 2010 was the result of the growth of our portfolio offset by the dilutive effect of issuing shares below our net asset value.

Net Realized Losses

Sales and repayments of long-term investments for the fiscal years ended September 30, 2010, 2009 and 2008, totaled \$145.2 million, \$28.0 million and \$70.1 million, respectively, and net realized losses totaled \$15.4 million, \$39.2 million and \$11.2 million, respectively. Net realized losses decreased over the prior year due to improvements in the overall leveraged finance markets.

Net Change in Unrealized Appreciation (Depreciation) on Investments and Credit Facility

Net change in unrealized appreciation (depreciation) on investments totaled \$35.5 million, \$44.5 million and \$(48.1) million for the fiscal years ended September 30, 2010, 2009 and 2008, respectively. Net change in unrealized (appreciation) depreciation on credit facility totaled \$(35.7) million and \$7.8 million for the fiscal years ended September 30, 2010 and 2009, respectively. Net change in unrealized appreciation on investments improved over the prior year due to the overall improvements in the leveraged finance markets. Net change in unrealized (appreciation) on our credit facility over the prior year is the result of it approaching maturity.

Net Increase (Decrease) in Net Assets Resulting From Operations

Net increase (decrease) in net assets resulting from operations totaled \$16.5 million or \$0.56 per share, \$35.8 million or \$1.70 per share, and \$(40.7) million or \$(1.93) per share for the fiscal years ended September 30, 2010, 2009 and 2008, respectively. The net increase in net assets from operations over the prior year was due to the continued growth in net investment income as a result of growing our portfolio, offset by realized losses and the appreciation in the value of our credit facility as it approaches maturity. The net increase in net assets resulting from operations decreased from 2008 to 2009, primarily due to a decline in the leveraged finance markets.

Liquidity and Capital Resources

Our liquidity and capital resources are derived from our credit facility, SBA debentures and cash flows from operations, including investment sales and repayments, and income earned. Our primary use of funds from operations includes investments in portfolio companies and payments of fees and other operating expenses we incur. We have used, and expect to continue to use, our credit facility, the SBA debentures, proceeds from the rotation of our portfolio and proceeds from public and private offerings of securities to finance our investment objectives.

On June 25, 2007, PennantPark Investment entered into its credit facility, among us, various lenders and SunTrust Bank, as administrative agent for the lenders. SunTrust Robinson Humphrey Capital Markets acted as the joint lead arranger and JPMorgan Chase (Chase Lincoln First Commercial as successor in interest of Bear Stearns Corporate Lending Inc.) acted as joint lead arranger and syndication agent. As of September 30, 2010, we had outstanding borrowings of \$233.1 million (including a \$5.2 million temporary draw) with a fair value of \$219.1 million and a weighted average interest rate at the time of 1.34% exclusive of the fee on undrawn commitment of 0.20%.

Under the credit facility, the lenders agreed to extend us credit in an initial aggregate principal or face amount not exceeding \$300.0 million at any one time outstanding. The credit facility is a five-year revolving facility (with a stated maturity date of June 25, 2012) and is secured by substantially all of our investment portfolio assets, except for those assets of SBIC LP. Pricing of borrowings under our credit facility is set at 100 basis points over LIBOR.

44

Table of Contents

The credit facility contains affirmative and restrictive covenants, including but not limited to maintenance of a minimum shareholders equity of the greater of (i) 40% of the total assets of PennantPark Investment and its subsidiaries as of the last day of any fiscal quarter and (ii) the sum of (A) \$120,000,000 plus (B) 25% of the net proceeds from the sale of equity interests in PennantPark Investment and its subsidiaries after the closing date of the credit facility and maintenance of a ratio of total assets (less total liabilities other than indebtedness) to total indebtedness, in each case of PennantPark Investment, of not less than 2.0:1.0, (excluding any exemptive relief granted by the SEC with respect to the indebtedness of any SBIC subsidiary). In addition to the asset coverage ratio described in the preceding sentence, borrowings under our credit facility (and the incurrence of certain other permitted debt) will be subject to compliance with a borrowing base that will apply different advance rates to different types of assets in PennantPark Investment s portfolio. As of September 30, 2010, we are in compliance with the terms of our credit facility.

We may raise additional equity or debt capital through both registered offerings off a shelf registration and by private offerings of securities, by securitizing a portion of our investments or borrow from the SBA through our SBIC subsidiary, among other considerations. Any future additional debt capital we incur, to the extent it is available under current credit market conditions, may be issued at a higher cost and on less favorable terms and conditions than our current credit facility. We continuously monitor conditions in the credit markets and seek opportunities to enhance our debt structure considering our credit facility matures in June 2012. Furthermore, our credit facility availability depends on various covenants and restrictions as discussed in the preceding paragraph. The primary use of existing funds and any funds raised in the future is expected to be for repayment of indebtedness, investments in portfolio companies, cash distributions to our shareholders or for other general corporate purposes.

On February 2, 2010, our stockholders approved a proposal that authorizes us to sell shares of our common stock below the then current net asset value per share of our common stock in one or more offerings for a period of 12 months. For the fiscal year ended September 30, 2010, we sold 10.8 million shares of our common stock below the then current net asset value per share, inclusive of the underwriters over-allotment options, resulting in net proceeds of \$101.7 million. This compares to selling 4.3 million shares of common stock resulting in net proceeds of \$32.5 million in the prior year, excluding the underwriters over-allotment option. Any decision to sell shares below the then current net asset value per share of our common stock in one or more offerings is subject to the determination by our board of directors that such issuance and sale is in our and our stockholders best interests. Any sale or other issuance of shares of our common stock at a price below net asset value per share has resulted and will continue to result in an immediate dilution to our stockholder s interest in our common stock and a reduction of our net asset value per share.

SBIC LP is able to borrow funds from the SBA against regulatory capital that is paid-in, subject to customary regulatory requirements including but not limited to an examination by the SBA. As of September 30, 2010, we have committed \$50.0 million to SBIC LP, funded it with equity capital of \$14.5 million and had SBA debentures outstanding of \$14.5 million. SBA debentures are non-recourse to us, have a 10-year maturity, and may be prepaid at any time without penalty. The interest rate of SBA debentures is fixed at the time of issuance, often referred to as pooling, at a market-driven spread over 10-year U.S. Treasury Notes. SBA current regulations limit the amount that SBIC LP may borrow to a maximum of \$150 million, which is up to twice its potential regulatory capital. This means that SBIC LP may access the maximum borrowing if it has \$75 million in regulatory capital.

On August 5, 2010, SBIC LP received a SBA debenture commitment of \$33.5 million. As of September 30, 2010, \$14.5 million of the \$33.5 million debt commitment was drawn with a weighted average interest rate of 0.93% exclusive of the 3.43% in upfront fees. Of the \$14.5 million of SBA debentures outstanding, \$0.5 million is fixed for 10-years with a rate of 3.50% (inclusive of the SBA annual fee) and \$14.0 million is temporary financing currently bearing a rate of 0.84% that will reset to a market-driven rate in March 2011. Additionally, SBA debentures require an upfront commitment fee of 1% and are issued at a 2.43% discount to face. Both fees are amortized over the life of the loan. The remaining unused SBA debentures totaled \$19.0 million as of

45

September 30, 2010, subject to customary regulatory requirements. See recent developments for information pertaining to the increased commitment and availability under the SBA debenture program.

The SBIC program is designed to stimulate the flow of capital into eligible businesses. Under SBA regulations, SBIC LP is subject to regulatory requirements including making investments in SBA eligible businesses, investing at least 25% of regulatory capital in eligible smaller businesses, as defined under the 1958 Act, placing certain limitations on the financing terms of investments, prohibiting investment in certain industries, requiring capitalization thresholds that limit distributions to us, and is subject to periodic audits and examinations. As of September 30, 2010, SBIC LP is in compliance with its regulatory requirements.

PennantPark Investment applied for exemptive relief from the SEC to permit us to exclude the debt of SBIC LP from our consolidated asset coverage ratio. There can be no assurance that we will be able to capitalize SBIC LP with sufficient regulatory capital to access the maximum borrowing amount available or that we will receive an exemptive relief from the SEC with respect to the SBA-guaranteed debentures.

If we are granted exemptive relief, our ratio of total assets on a consolidated basis to outstanding to indebtedness may be greater than 200%, which while providing increased investment flexibility, would also increase our exposure to risks associated with leverage. See Risk Factors If we incur additional debt, it could increase the risk of investing in our shares for more information.

At September 30, 2010, we had over \$100 million of assets bearing a coupon of 9% or lower. We will look to rotate these assets into new higher yielding investments over time.

Our operating activities used cash of \$127.1 million for the fiscal year ended September 30, 2010, and our financing activities provided net cash proceeds of \$95.6 million for the same period. Our operating activities used cash primarily for investing that was provided from, primarily, proceeds from our follow-on public offerings of common stock and draws under the credit facility and SBA debentures.

Our operating activities used cash of \$42.4 million for the fiscal year ended September 30, 2009, and our financing activities provided net cash proceeds of \$35.4 million for the same period, primarily from proceeds from a follow-on public offering of common stock. Our operating activities used cash primarily for investing, that was provided from proceeds from a secondary public offering and draws under the credit facility.

Our operating activities used cash of \$395.8 million for the fiscal year ended September 30, 2008, and our financing activities provided cash proceeds of \$178.1 million for the same period, primarily from borrowings under our credit facility. Our operating activities used cash primarily for investing that was provided from proceeds from our credit facility.

Contractual Obligations

A summary of our significant contractual payment obligations including, but not limited to, borrowings under the multi-currency \$300.0 million, five-year, revolving credit facility maturing in June 2012 is as follows:

	Payments due by period (millions)				
	Total	Less than 1 year	1-3 years	3-5 years	More than 5 years
Senior secured revolving credit facility (1)	\$ 233.1	\$	\$ 233.1	\$	\$
SBA debentures (2)	14.5				14.5
Subtotal debt outstanding (3)	247.6		233.1		14.5
Unfunded investments (4)	22.2	3.6	18.6		
Total contractual obligations	\$ 269.8	\$ 3.6	\$ 251.7	\$	\$ 14.5

(1)

As of September 30, 2010, we had \$66.9 million of unused borrowing capacity under our credit facility, subject to maintenance of the applicable total assets to debt ratio of 200%, maintenance of a blended

Table of Contents

- percentage of the values of our portfolio companies and restrictions on certain payments and issuance of debt. Amount outstanding included a \$5.2 million temporary draw.
- (2) As of September 30, 2010, SBIC LP had \$19.0 million of unused borrowing capacity under SBIC LP s commitment from the SBA and \$14.0 million of SBA debentures that will have a rate reset in March 2011.
- (3) The weighted average interest rate on the total debt outstanding as of September 30, 2010 is 1.32% exclusive of the fee on undrawn commitment of 0.20% and 3.43% of upfront fees on SBIC LP s SBA debentures.
- (4) Unfunded debt investments described in the consolidated statement of assets and liabilities represent unfunded delayed draws on investments in first lien secured debt and subordinated debt investments.

We have entered into certain contracts under which we have material future commitments. Under our Investment Management Agreement, which was renewed in February 2010, PennantPark Investment Advisers serves as our investment adviser in accordance with the terms of that Investment Management Agreement. PennantPark Investment, through the Investment Adviser, manages day-to-day operations of and provides investment advisory services to SBIC LP under its investment management agreement. The SBIC LP investment management agreement does not affect the management or incentive fees that we pay to the Investment Adviser on a consolidated basis. Payments under our Investment Management Agreement in each reporting period are equal to (1) a management fee equal to a percentage of the value of our gross assets and (2) an incentive fee based on our performance. See note 3 to the consolidated financial statements.

Under our Administration Agreement, which was renewed in February 2010, PennantPark Investment Administration furnishes us with office facilities and administrative services necessary to conduct our day-to-day operations. PennantPark Investment, through the Administrator, provides similar services to SBIC LP under its administration agreement which is intended to have no effect on the consolidated administration fee. If requested to provide managerial assistance to our portfolio companies, we or PennantPark Investment Administration will be paid an additional amount based on the services provided, which amount will not in any case exceed the amount we receive from the portfolio companies for such services. Payment under our Administration Agreement is based upon our allocable portion of the Administrator s overhead in performing its obligations under our Administration Agreement, including rent, technology systems, insurance and our allocable portion of the costs of our chief compliance officer, chief financial officer and their respective staffs. See note 3 to the consolidated financial statements.

If any of our contractual obligations discussed above is terminated, our costs under new agreements that we enter into may increase. In addition, we will likely incur significant time and expense in locating alternative parties to provide the services we expect to receive under our Investment Management Agreement and our Administration Agreement. Any new Investment Management Agreement would also be subject to approval by our stockholders.

Off-Balance Sheet Arrangements

We currently engage in no off-balance sheet arrangements, including any risk management of commodity pricing or other hedging practices.

Distributions

In order to qualify as a RIC and to not be subject to corporate-level tax on income, we are required, under Subchapter M of the Code, to distribute at least 90% of the sum of our ordinary income and realized net short-term capital gains, if any, to our stockholders on an annual basis. Although not required for us to maintain our RIC tax status, we must also distribute an amount at least equal to the sum of 98% of our ordinary income (during each calendar year) plus 98.2% of our net capital gains (during each 12-month period ending on October 31) to avoid a 4% excise tax. For the fiscal year ended September 30, 2010, we elected to retain a portion of our calendar year income and recorded an excise tax of \$0.1 million.

47

During the fiscal years ended September 30, 2010, 2009 and 2008, we declared to stockholders distributions of \$1.03, \$0.96 and \$0.90 per share, respectively, for total distributions of \$32.3 million, \$20.2 million and \$19.0 million, respectively. We monitor available net investment income to determine if a tax return of capital may occur for the fiscal year. To the extent our taxable earnings fall below the total amount of our distributions for any given fiscal year, a portion of those distributions may be deemed to be a tax return of capital to our common stockholders. Tax characteristics of all distributions will be reported to stockholders on Form 1099 after the end of the calendar year.

Recent Developments

On November 4, 2010, SBIC LP received a debt commitment from the SBA for an additional \$66.5 million bringing its total debt commitment from the SBA to \$100.0 million. Subsequent to September 30, 2010, SBIC LP completed its SBA examination in order to gain access to the full SBA commitment subject to customary regulatory requirements.

Quantitative and qualitative disclosure about market risk

We are subject to financial market risks, including changes in interest rates. Through the date of this prospectus, many of the loans in our portfolio had floating interest rates. These loans are usually based on a floating LIBOR rate and typically have durations of three months after which they reset to current market interest rates.

Assuming that the balance sheet as of September 30, 2010 was to remain constant and no actions were taken to alter the existing interest rate sensitivity, a hypothetical immediate 1% change in interest rates may affect net income by more than 1% over a one-year horizon. Although management believes that this measure is indicative of our sensitivity to interest rate changes, it does not adjust for potential changes in the credit market, credit quality, size and composition of the assets on the balance sheet and other business developments that could affect net increase in net assets resulting from operations, or net income. Accordingly, no assurances can be given that actual results would not differ materially from the statement above.

Because we borrow money to make investments, our net investment income is dependent upon the difference between the rate at which we borrow funds and the rate at which we invest these funds. In periods of declining interest rates, our cost of funds would decrease, which may reduce our net investment income. As a result, there can be no assurance that a significant change in market interest rates will not have a material adverse effect on our net investment income.

We may hedge against interest rate fluctuations by using standard hedging instruments such as futures, options and forward contracts subject to the requirements of the 1940 Act. While hedging activities may insulate us against adverse changes in interest rates, they may also limit our ability to participate in benefits of lower interest rates with respect to our portfolio of investments with fixed interest rates. Through the date of this prospectus, we did not engage in interest rate hedging activities.

48

SENIOR SECURITIES

Information about our senior securities is shown in the following table as of September 30, 2010, 2009, 2008 and 2007. The information for September 30, 2010, 2009, 2008 and 2007 presented below has been derived from our consolidated financial statements which have been audited by KPMG LLP.

Class and Year	al Amount	Coper	Asset overage r Unit ⁽²⁾ audited)	Involuntary Liquidating Preference Per Unit	Average Market Value Per Unit ⁽⁴⁾
Credit Facility					
Fiscal 2010 (as of September 30, 2010) (5)	\$ 233,100	\$	2,661	N/A	N/A
Fiscal 2009 (as of September 30, 2009)	\$ 225,100	\$	2,115	N/A	N/A
Fiscal 2008 (as of September 30, 2008)	\$ 202,000	\$	2,043	N/A	N/A
Fiscal 2007 (as of September 30, 2007)	\$ 10,000	\$	28,039	N/A	N/A

- (1) Total cost of each class of senior securities outstanding at the end of the period presented (in 000 s).
- (2) The asset coverage ratio for a class of senior securities representing indebtedness is calculated as our consolidated total assets, less all liabilities and indebtedness not represented by senior securities, divided by cost of senior securities representing indebtedness. This asset coverage ratio is multiplied by \$1,000 to determine the Asset Coverage Per Unit.
- (3) The amount to which such class of senior security would be entitled upon the involuntary liquidation of the issuer in preference to any security junior to it.
- (4) Not applicable, as senior securities are not registered for public trading.
- (5) Amount excludes SBA debentures outstanding. See note 10 in our consolidated financial statements.

49

PRICE RANGE OF COMMON STOCK

Our common stock is traded on the NASDAQ Global Select Market under the symbol PNNT. The following table lists the high and low closing sale price for our common stock, the closing sale price as a percentage of net asset value, or NAV, and quarterly dividends per share since shares of our common stock began being regularly quoted on the NASDAQ Global Select Market. On January 21, 2011, the last reported closing price of our common stock was \$12.20 per share.

		Closing S	ales Price	High Sales	Low Sales	
Period	NAV (1)	High	Low	Price to NAV (2)	Price to NAV ⁽²⁾	Declared Dividend
Fiscal year ending September 30, 2011						
First quarter	\$ N/A	\$ 12.75	\$ 10.60	N/A%	N/A%	\$ 0.26
Fiscal year ending September 30, 2010						
Fourth quarter	10.69	10.69	9.17	100	86	0.26
Third quarter	10.94	11.84	9.02	108	82	0.26
Second quarter	11.07	10.77	8.88	97	80	0.26
First quarter	11.86	9.15	7.63	77	64	0.25
Fiscal year ended September 30, 2009						
Fourth quarter	11.85	9.06	6.28	76	53	0.24
Third quarter	11.72	7.65	3.85	65	33	0.24
Second quarter	12.00	4.05	2.64	34	22	0.24
First quarter	10.24	7.81	2.35	76	23	0.24
Fiscal year ended September 30, 2008						
Fourth quarter	10.00	8.50	5.92	85	59	0.24
Third quarter	10.77	8.60	7.05	80	65	0.22
Second quarter	10.26	11.31	8.38	110	82	0.22
First quarter	12.07	14.49	9.08	120	75	0.22
Fiscal year ended September 30, 2007						
Fourth quarter	12.83	14.76	12.61	115	98	0.22
Third quarter*	13.74	15.03	14.04	109	102	0.14

⁽¹⁾ NAV per share is determined as of the last day in the relevant quarter and therefore may not reflect the NAV per share on the date of the high and low sales prices. The NAVs shown are based on outstanding shares at the end of each period.

While our common stock has from time to time traded in excess of our net asset value, there can be no assurance that it will trade at such a premium (to net asset value) in the future.

⁽²⁾ Calculated as of the respective high or low closing sales price divided by the quarter end NAV.

^{*} From April 24, 2007 (initial public offering) to June 30, 2007.

SALES OF COMMON STOCK BELOW NET ASSET VALUE

At our meeting of stockholders held on February 2, 2010, our stockholders approved our ability to sell shares of our common stock below net asset value (NAV) per share in one or more public offerings of our common stock. We now have the ability to sell or otherwise issue our shares of our common stock at any level of discount from NAV per share during the period beginning on February 2, 2010 and expiring on the one year anniversary of the date of the meeting. In making a determination that an offering below NAV per share is in our and our stockholders best interests, our board of directors, a majority of our directors who have no financial interest in the sale and a majority of our independent directors considered a variety of factors, including:

The effect that an offering below NAV per share would have on our stockholders, including the potential dilution they would experience as a result of the offering;

The amount per share by which the offering price per share and the net proceeds per share are less than the most recently determined NAV per share;

The relationship of recent market prices of our common stock to NAV per share and the potential impact of the offering on the market price per share of our common stock;

Whether the estimated offering price would closely approximate the market value of our shares, less distributing commissions or discounts, and would not be below current market price;

The potential market impact of being able to raise capital in the current financial market;

The nature of any new investors anticipated to acquire shares in the offering;

The anticipated rate of return on and quality, type and availability of investments;

The leverage available to us and SBIC LP, both before and after the offering and other borrowing terms; and

The potential investment opportunities available relative to the potential dilutive effect of additional capital at the time of the offering.

Our board of directors will also consider the fact that a sale of shares of common stock at a discount will benefit our Investment Adviser, as the Investment Adviser will earn additional investment management fees on the proceeds of such offerings, as it would from the offering of any other securities of PennantPark Investment or from the offering of common stock at premium to NAV per share.

Sales by us of our common stock at a discount from NAV pose potential risks for our existing stockholders whether or not they participate in the offering, as well as for new investors who participate in the offering.

The following three headings and accompanying tables explain and provide hypothetical examples assuming proceeds are temporarily invested in cash equivalents on the impact of an offering at a price less than NAV per share on three different set of investors:

existing stockholders who do not purchase any shares in the offering;

existing stockholders who purchase a relatively small amount of shares in the offering or a relatively large amount of shares in the offering; and

new investors who become stockholders by purchasing shares in the offering.

Impact on Existing Stockholders who do not Participate in the Offering

Our existing stockholders who do not participate, or who are not given the opportunity to participate in an offering below NAV per share or who do not buy additional shares in the secondary market at the same or lower price we obtain in the offering (after expenses and commissions) face the greatest potential risks. All

51

stockholders will experience an immediate decrease (often called dilution) in the NAV of the shares they hold. Stockholders who do not participate in the offering will also experience a disproportionately greater decrease in their participation in our earnings and assets and their voting power than stockholders who do participate in the offering. All stockholders may also experience a decline in the market price of their shares, which often reflects, to some degree, announced or potential increases and decreases in NAV per share. This decrease could be more pronounced as the size of the offering and level of discounts increase.

The following examples illustrate the level of NAV dilution that would be experienced by a nonparticipating stockholder in three different hypothetical common stock offerings of different sizes and levels of discount from NAV per share, although it is not possible to predict the level of market price decline that may occur. Actual sales prices and discounts may differ from the presentation below.

The examples assume that Company XYZ has 1,000,000 shares of common stock outstanding, \$15,000,000 in total assets and \$5,000,000 in total liabilities. The current NAV and NAV per share are thus \$10,000,000 and \$10.00, respectively. The table below illustrates the dilutive effect on nonparticipating Stockholder A of (1) an offering of 50,000 shares (5% of the outstanding shares) at \$9.50 per share after offering expenses and commission (a 5% discount from NAV); (2) an offering of 100,000 shares (10% of the outstanding shares) at \$9.00 per share after offering expenses and commissions (a 10% discount from NAV); and (3) an offering of 200,000 shares (20% of the outstanding shares) at \$8.00 per share after offering expenses and commissions (a 20% discount from NAV).

				Example	1		Example	2		Example	3
				5% Offer at 5% Disc	U		10% Offer at 10% Disc	0		20% Offer at 20% Disc	U
		ior to Sale clow NAV	F	ollowing Sale	% Change	F	ollowing Sale	% Change	F	ollowing Sale	% Change
Offering Price											
Price per share to public			\$	10.05		\$	9.52		\$	8.47	
Net offering proceeds per share to											
issuer			\$	9.50		\$	9.00		\$	8.00	
Decrease to NAV											
Total shares outstanding	1	1,000,000	1	,050,000	5.00%	1	,100,000	10.00%		1,200,000	20.00%
NAV per share	\$	10.00	\$	9.98	(0.20)%	\$	9.91	(0.90)%	\$	9.67	(3.30)%
Dilution to Stockholder A											
Shares held by stockholder A		10,000		10,000			10,000			10,000	
Percentage held by stockholder A		1.0%		0.95%	(5.00)%		0.91%	(9.00)%		0.83%	(17.00)%
Total Asset Values											
Total NAV held by stockholder A	\$	100,000	\$	99,800	(0.20)%	\$	99,100	(0.90)%	\$	96,700	(3.30)%
Total investment by stockholder											
A (assumed to be \$10.00 per											
share)	\$	100,000	\$	100,000		\$	100,000		\$	100,000	
Total dilution to stockholder A											
(total NAV less total investment)			\$	(200)		\$	(900)		\$	(3,300)	

52

			Example 1 5% Offering at 5% Discount		Example 2 10% Offering at 10% Discount		Example 3 20% Offering at 20% Discount	
	Be	to Sale clow AV	Following Sale	% Change	Following Sale	% Change	Following Sale	% Change
Per Share Amounts								
NAV per share held by stockholder A			\$ 9.98		\$ 9.91		\$ 9.67	
Investment per share held by stockholder A (assumed to be \$10.00 per share on shares								
held prior to sale)	\$	10.00	\$ 10.00		\$ 10.00		\$ 10.00	
Dilution per share held by stockholder A								
(NAV per share less investment per share)			\$ (0.02)		\$ (0.09)		\$ (0.33)	
Percentage dilution to stockholder A (dilution								
per share divided by investment per share)				(0.20)%		(0.90)%		(3.30)%

Impact on Existing Stockholders who Participate in the Offering

Our existing stockholders who participate in an offering below NAV per share or who buy additional shares in the secondary market at the same or lower price as we obtain in the offering (after expenses and commissions) will experience the same types of NAV dilution as the nonparticipating stockholders, albeit at a lower level, to the extent they purchase less than the same percentage of the discounted offering as their interest in our shares immediately prior to the offering. The level of NAV dilution on an aggregate basis will decrease as the number of shares such stockholders purchase increases. Existing stockholders who buy more than such percentage will experience NAV dilution but will, in contrast to existing stockholders who purchase less than their proportionate share of the offering, experience an increase (often called accretion) in NAV per share over their investment per share and will also experience a disproportionately greater increase in their participation in our earnings and assets and their voting power than our increase in assets, potential earning power and voting interests due to the offering. The level of accretion will increase as the excess number of shares such stockholder purchases increases. Even a stockholder who over-participates will, however, be subject to the risk that we may make additional discounted offerings in which such stockholder does not participate, in which case such a stockholder will experience NAV dilution as described above in such subsequent offerings. These stockholders may also experience a decline in the market price of their shares, which often reflects to some degree announced or potential increases and decreases in NAV per share. This decrease could be more pronounced as the size of the offering and level of discount to NAV increases.

53

The examples assume that Company XYZ has 1,000,000 shares of common stock outstanding, \$15,000,000 in total assets and \$5,000,000 in total liabilities. The current NAV and NAV per share are thus \$10,000,000 and \$10.00, respectively. The table below illustrates the (dilutive) and accretive effect in the hypothetical 20% discount offering from the prior chart for stockholder A that acquires shares equal to (1) 50% of their proportionate share of the offering (i.e. 1,000 shares which is 0.50% of the offering of 200,000 shares rather than their 1.00% proportionate share) and (2) 150% of their proportionate share of the offering (i.e. 3,000 shares which is 1.50% of the offering of 200,000 shares rather than their 1.00% proportionate share). The prospectus supplement pursuant to which any discounted offering is made will include a chart for this example based on the actual number of shares in such offering and the actual discount from the most recently determined NAV per share.

				50% Partici	pation		150% Partic	ipation
	Pr	ior to Sale	F	ollowing	%	I	Following	%
	Be	low NAV		Sale	Change		Sale	Change
Offering Price								
Price per share to public			\$	8.47		\$	8.47	
Net proceeds per share to issuer			\$	8.00		\$	8.00	
Increases in Shares and Decrease to NAV								
Total shares outstanding		1,000,000		1,200,000	20.00%		1,200,000	20.00%
NAV per share	\$	10.00	\$	9.67	(3.30)%	\$	9.67	(3.30)%
(Dilution)/Accretion to Participating Stockholder A								
Shares held by stockholder A		10,000		11,000	10.00%		13,000	30.00%
Percentage held by stockholder A		1.00%		0.92%	(8.00)%		1.08%	8.00%
Total Asset Values								
Total NAV held by stockholder A	\$	100,000	\$	106,370	6.37%	\$	125,710	25.71%
Total investment by stockholder A (assumed to be								
\$10.00 per share on shares held prior to sale)	\$	100,000	\$	108,470	8.47%	\$	125,410	25.41%
Total (dilution)/accretion to stockholder A (total NAV								
less total investment)				(2,100)		\$	300	
Per Share Amounts								
NAV per share held by stockholder A			\$	9.67		\$	9.67	
Investment per share held by stockholder A (assumed to								
be \$10.00 per share on shares held prior to sale)	\$	10.00	\$	9.86	(1.40)%	\$	9.65	(3.50)%
(Dilution)/accretion per share held by stockholder A								
(NAV per share less investment per share)			\$	(0.19)		\$	0.02	
Percentage (dilution)/accretion to stockholder A								
(dilution/accretion per share divided by investment per								
share)					(1.93)%			0.21%
Impact on New Investors								

The following examples illustrate the level of NAV dilution or accretion that would be experienced by a new stockholder in three different hypothetical common stock offerings of different sizes and levels of discount from NAV per share, although it is not possible to predict the level of market price decline that may occur. Actual sales prices and discounts may differ from the presentation below.

Investors who are not currently stockholders, but who participate in an offering below NAV and whose investment per share is greater than the resulting NAV per share due to selling compensation and expenses paid by us will experience an immediate decrease, albeit small, in the NAV of their shares and their NAV per share

54

compared to the price they pay for their shares. Investors who are not currently stockholders and who participate in an offering below NAV per share and whose investment per share is also less than the resulting NAV per share due to selling compensation and expenses paid by us being significantly less than the discount per share, will experience an immediate increase in the NAV of their shares and their NAV per share compared to the price they pay for their shares. All these investors will experience a disproportionately greater participation in our earnings and assets and their voting power than our increase in assets, potential earning power and voting interests. These investors will, however, be subject to the risk that we may make additional discounted offerings in which such new stockholder does not participate, in which case such new stockholder will experience dilution as described above in such subsequent offerings. These investors may also experience a decline in the market price of their shares, which often reflects to some degree announced or potential increases and decreases in NAV per share. This decrease could be more pronounced as the size of the offering and level of discounts increases.

The following examples illustrate the level of NAV dilution or accretion that would be experienced by a new stockholder who purchases the same percentage (1.00%) of the shares in the three different hypothetical offerings of common stock of different sizes and levels of discount from NAV per share. The examples assume that Company XYZ has 1,000,000 shares of common stock outstanding, \$15,000,000 in total assets and \$5,000,000 in total liabilities. The current NAV and NAV per share are thus \$10,000,000 and \$10.00, respectively. The table below illustrates the dilutive and accretive effects on a stockholder A at (1) an offering of 50,000 shares (5% of the outstanding shares) at \$9.50 per share after offering expenses and commission (a 5% discount from NAV); (2) an offering of 100,000 shares (10% of the outstanding shares) at \$9.00 per share after offering expenses and commissions (a 10% discount from NAV); and (3) an offering of 200,000 shares (20% of the outstanding shares) at \$8.00 per share after offering expenses and commissions (a 20% discount from NAV).

Prior Sal		Examp 5% Offe at 5% Dis	ering		Exampl 10% Offe at 10% Dis	ering		Example 20% Offe at 20% Dis	ring
Belo NA		ollowing Sale	% Change		llowing Sale	% Change	F	ollowing Sale	% Change
Offering Price			G			J			G
Price per share to public	\$	10.05		\$	9.52		\$	8.47	
Net offering proceeds per share to									
issuer	\$	9.50		\$	9.00		\$	8.00	
Decrease to NAV									
Total shares outstanding	1	,050,000	5.00%	1,	100,000	10.00%	1	,200,000	20.00%
NAV per share	\$	9.98	(0.20)%	\$	9.91	(0.90)%	\$	9.67	(3.30)%
Dilution to Stockholder A									
Shares held by stockholder A		500			1,000			2,000	
Percentage held by stockholder A		0.05%			0.09%			0.17%	
Total Asset Values									
Total NAV held by stockholder A	\$	4,990		\$	9,910		\$	19,340	
Total investment by stockholder A	\$	5,025		\$	9,952		\$	16,940	
Total dilution to stockholder A (total									
NAV less total investment)	\$	(35)		\$	390		\$	2,400	

55

	Prior to Sale	Exam 5% Off at 5% D	fering	Exam 10% O at 10% I	ffering	Exam 20% O at 20% I	ffering
	Below	Following	%	Following	%	Following	%
	NAV	Sale	Change	Sale	Change	Sale	Change
Per Share Amounts							
NAV per share held by stockholder A		\$ 9.98		\$ 9.91		\$ 9.67	
Investment per share held by stockholder A		\$ 10.05		\$ 9.52		\$ 8.47	
Dilution per share held by stockholder A (NAV							
per share less investment per share)		\$ (0.07)		\$ 0.39		\$ 1.20	
Percentage dilution to stockholder A (dilution per							
share divided by investment per share)			(0.70)%		4.10%		14.17%

DISTRIBUTIONS

We intend to continue making quarterly distributions to our stockholders. The timing and amount of our quarterly distributions, if any, is determined by our board of directors. Any distributions to our stockholders are declared out of assets legally available for distribution. We monitor available net investment income to determine if a tax return of capital may occur for the fiscal year. To the extent our taxable earnings fall below the total amount of our distributions for any given fiscal year, a portion of those distributions may be deemed to be a tax return of capital to our common stockholders. The following table reflects the cash distributions, including dividends and returns of capital per share that we have declared on our common stock since our inception:

Record Dates	Payment Dates	vidends clared
Fiscal year ending September 30, 2011		
December 17, 2010	January 3, 2011	\$ 0.26
Total		\$ 0.26
Fiscal year ending September 30, 2010*		
September 14, 2010	October 1, 2010	\$ 0.26
June 24, 2010	July 1, 2010	\$ 0.26
March 25, 2010	April 1, 2010	\$ 0.26
December 24, 2009	January 4, 2010	\$ 0.25
Total		\$ 1.03
Fiscal year ended September 30, 2009*		
September 8, 2009	October 1, 2009	\$ 0.24
June 24, 2009	July 1, 2009	\$ 0.24
March 25, 2009	April 1, 2009	\$ 0.24
December 23, 2008	January 4, 2009	\$ 0.24
Total		\$ 0.96
Fiscal year ended September 30, 2008		
September 24, 2008	October 1, 2008	\$ 0.24
June 23, 2008	June 30, 2008	\$ 0.22
March 24, 2008	March 31, 2008	\$ 0.22
December 24, 2007	December 31, 2007	\$ 0.22
Total		\$ 0.90
Fiscal year ended September 30, 2007		
September 25, 2007	September 28, 2007	\$ 0.22
June 22, 2007	June 29, 2007	\$ 0.14
,	,	
Total		\$ 0.36**

^{*} See note 8 to our consolidated financial statements

We intend to continue to distribute quarterly dividends to our stockholders. Our quarterly dividends, if any, will be determined by our board of directors.

We have elected to be taxed, and intend to qualify annually to maintain our election to be taxed, as a RIC under Subchapter M of the Code. To maintain RIC tax benefits, we must, among other requirements, meet certain source-of-income and quarterly asset diversification requirements (as described below). We also must annually distribute dividends of at least 90% of the sum of our ordinary income and realized net short-term capital gains, if any, out of the assets legally available for distribution (the Annual Distribution Requirement). Although not required for us to maintain our RIC tax status, in order to preclude the imposition of a 4% nondeductible federal excise tax imposed on RICs, we may distribute during each calendar year an amount at least equal to the sum of

^{** \$0.00107} per share is a tax return of capital

Table of Contents

(1) 98% of our ordinary income for the calendar year, (2) 98.2% of our realized net capital gains for the 12-month period ending on October 31 of the calendar year and (3) any ordinary income and net capital gains for preceding years that were not distributed during such years (the Excise Tax Avoidance Requirement). In addition, although we may distribute realized net capital gains (i.e., net long-term capital gains in excess of short-term capital losses), if any, at least annually, out of the assets legally available for such distributions, we may decide to retain such net capital gains or ordinary income to provide us with additional liquidity.

We maintain an opt out dividend reinvestment plan for our common stockholders. As a result, if we declare a dividend or other distribution, then stockholders cash distributions will be automatically reinvested in additional shares of our common stock, unless they specifically opt out of the dividend reinvestment plan so as to receive cash distributions.

In January 2010, the Internal Revenue Service extended a revenue procedure that temporarily allows a RIC to distribute its own stock as a dividend for the purpose of fulfilling its distribution requirements. Pursuant to this revenue procedure, a RIC may treat a distribution of its own stock as a dividend if (1) the stock is publicly traded on an established securities market, (2) the distribution is declared with respect to a taxable year ending on or before December 31, 2011 and (3) each stockholder may elect to receive his or her entire distribution in either cash or stock of the RIC subject to a limitation on the aggregate amount of cash to be distributed to all stockholders, which must be at least 10% of the aggregate declared distribution. If too many stockholders elect to receive cash, each stockholder electing to receive cash will receive a pro rata amount of cash (with the balance of the distribution paid in stock). In no event will any stockholder electing to receive cash receive less than 10% of his or her entire distribution in cash. We have not elected to distribute stock as a dividend but reserve the right to do so. See Material U.S. Federal Income Tax Considerations for more information.

We may not be able to achieve operating results that will allow us to make dividends and distributions at a specific level or to increase the amount of these dividends and distributions from time to time. In addition, we may be limited in our ability to make dividends and distributions due to the asset coverage test for borrowings when applicable to us as a business development company under the 1940 Act and due to provisions in future credit facilities. If we do not distribute a certain percentage of our income annually, we will suffer adverse tax consequences, including possible loss of our RIC status. We cannot assure stockholders that they will receive any dividends and distributions or dividends and distributions at a particular level.

58

BUSINESS

PennantPark Investment Corporation

PennantPark Investment Corporation is a business development company whose objectives are to generate both current income and capital appreciation through debt and equity investments primarily in U.S. middle-market companies in the form of senior secured loans, mezzanine debt and equity investments.

We believe the middle-market offers attractive risk-reward to investors due to the limited amount of capital available for such companies. PennantPark Investment seeks to create a diversified portfolio that includes senior secured loans, mezzanine debt and equity investments by investing approximately \$10 to \$50 million of capital, on average, in the securities of middle-market companies. We use the term middle-market to refer to companies with annual revenues between \$50 million and \$1 billion. We expect this investment size to vary proportionately with the size of our capital base. The companies in which we invest are typically highly leveraged, and, in most cases, are not rated by national rating agencies. If such companies were rated, we believe that they would typically receive a rating below investment grade (between BB and CCC under the Standard & Poor s system) from the national rating agencies. In addition, we expect our debt investments to generally range in maturity from three to ten years.

Our investment activity depends on many factors, including the amount of debt and equity capital available to middle-market companies, the level of merger and acquisition activity for such companies, the general economic environment and the competitive environment for the types of investments we make. The turmoil in the credit markets has adversely affected each of these factors and has resulted in a broad-based reduction in the demand for, and valuation of, middle-market debt instruments. These conditions may present us with attractive investment opportunities, as we believe that there are many middle-market companies that need senior secured and mezzanine debt financing. We have used, and expect to continue to use, our credit facility, the SBA debentures, proceeds from the rotation of our portfolio and proceeds from public and private offerings of securities to finance our investment objectives.

Organization and Structure of PennantPark Investment Corporation

PennantPark Investment Corporation, a Maryland corporation organized on January 11, 2007, is a closed-end, externally managed, non-diversified investment company that has elected to be treated as a business development company under the 1940 Act. In addition, for tax purposes we have elected to be treated as a RIC, under the Code.

Our wholly owned SBIC subsidiary, PennantPark SBIC LP, was organized as a Delaware limited partnership on May 7, 2010 and received a license from the SBA to operate as an SBIC under Section 301(c) of the 1958 Act on July 30, 2010. Our SBIC s objective is to generate both current income and capital appreciation through debt and equity investments. SBIC LP, generally, invests with us in SBA eligible businesses that meet the investment criteria used by PennantPark Investment.

Our Investment Adviser and Administrator

We utilize the investing experience and contacts of PennantPark Investment Advisers to develop what we believe to be an attractive and diversified portfolio. The senior investment professionals of the Investment Adviser have worked together for many years, and average over 20 years of experience in the mezzanine lending, leveraged finance, distressed debt and private equity businesses. In addition, our senior investment professionals have been involved in originating, structuring, negotiating, managing and monitoring investments in each of these businesses across economic and market cycles. We believe this experience and history has resulted in a strong reputation with financial sponsors, management teams, investment bankers, attorneys and accountants, which provides us with access to substantial investment opportunities across the capital markets. Our Investment

Adviser has a rigorous investment approach, which is based upon intensive financial analysis with a focus on capital preservation, diversification and active management. Since our inception in 2007, we have raised nearly \$800 million in debt and equity capital, and have invested over \$1 billion in 96 companies and 48 different financial sponsors.

Our Administrator has experienced professionals with substantial backgrounds in finance and administration of registered investment companies. In addition to furnishing us with clerical, bookkeeping and record keeping services, the Administrator also oversees our financial records as well as the preparation of our reports to stockholders and reports filed with the SEC and the SBA. The Administrator oversees the determination and publication of our net asset value, oversees the preparation and filing of our tax returns, monitors the payment of our expenses as well as the performance of administrative and professional services rendered to us by others. Furthermore, our Administrator provides, on our behalf, managerial assistance to those portfolio companies to which we are required to offer such assistance. See Risk Factors Risks Related to our Business and Structure for more information.

Market Opportunity

We believe that the limited amount of capital available to the middle-market companies, coupled with the desire of these companies for flexible sources of capital, creates an attractive investment environment for PennantPark Investment.

We believe middle-market companies have faced increasing difficulty in raising debt through the capital markets. While many middle-market companies were formerly able to raise funds by issuing high-yield bonds, we believe this approach to financing has become more difficult as institutional investors have sought to invest in larger, more liquid offerings. We believe this has made it harder for middle-market companies to raise funds by issuing high-yield debt securities.

We believe middle-market companies have faced difficulty raising debt in private markets. Banks, finance companies, hedge funds and CLO funds have withdrawn capital from the middle-market resulting in opportunities for alternative funding sources.

We believe that the current credit market dislocation for middle-market companies improves the risk-adjusted returns of our investments. In the current credit environment, market participants have reduced lending to middle-market and non-investment grade borrowers. As a result, there is less competition in our market, more conservative capital structures, higher yields and stronger covenants.

We believe there is a large pool of uninvested private equity capital likely to seek to combine their capital with sources of debt capital to complete private investments. We expect that private equity firms will continue to be active investors in middle-market companies. These private equity funds generally seek to leverage their investments by combining their capital with senior secured loans and/or mezzanine debt provided by other sources, and we believe that our capital is well-positioned to partner with such equity investors. We expect such activity to be funded by the substantial amounts of private equity capital that have been raised in recent years.

We believe there is substantial supply of opportunities resulting from refinancing. A high volume of financings were completed between the years 2004 and 2007, which will come due in the next few years. This supply of opportunities coupled with a lack of demand offers attractive risk-adjusted returns to investors.

Competitive Advantages

We believe that we have the following competitive advantages over other capital providers in middle-market companies:

a) Experienced Management Team

The senior professionals of the Investment Adviser have worked together for many years and average over 20 years of experience in mezzanine lending, leveraged finance, distressed debt and private equity businesses.

60

Table of Contents

The senior professionals have been involved in originating, structuring, negotiating, managing and monitoring investments in each of these businesses across economic and market cycles. We believe this extensive experience and history has resulted in a strong reputation across the capital markets.

b) Disciplined Investment Approach with Strong Value Orientation

We employ a disciplined approach in selecting investments that meet the long-standing, consistent value-oriented investment criteria employed by the Investment Adviser. Our value-oriented investment philosophy focuses on preserving capital and ensuring that our investments have an appropriate return profile in relation to risk. When market conditions make it difficult for us to invest according to our criteria, we are highly selective in deploying our capital. We believe our approach has and will continue to enable us to build an attractive investment portfolio that meets our return and value criteria over the long-term.

We believe it is critical to conduct extensive due diligence on investment targets. In evaluating new investments we, through our Investment Adviser, conduct a rigorous due diligence process that draws from our Investment Adviser s experience, industry expertise and network of contacts. Among other things, our due diligence is designed to ensure that each prospective portfolio company will be able to meet its debt service obligations. See Business Investment Selection Criteria for more information.

In addition to engaging in extensive due diligence, our Investment Adviser seeks to reduce risk by focusing on businesses with:

strong competitive positions;
positive cash flow that is steady and stable;
experienced management teams with strong track records;
potential for growth and viable exit strategies; and

capital structures offering appropriate risk-adjusted terms and covenants.

c) Ability to Source and Evaluate Transactions through our Investment Adviser s Research Capability and Established Network

The management team of the Investment Adviser has long-term relationships with financial sponsors, management consultants and management teams that we believe enable us to evaluate investment opportunities effectively in numerous industries, as well as provide us access to substantial information concerning those industries. We identify potential investments both through active origination and through dialogue with numerous financial sponsors, management teams, members of the financial community and corporate partners with whom the professionals of our Investment Adviser have long-term relationships.

d) Flexible Transaction Structuring

We are flexible in structuring investments and tailor investments to meet the needs of a company while also generating attractive risk-adjusted returns. We can invest in any part of a capital structure and our Investment Adviser has extensive experience in a wide variety of securities for leveraged companies throughout economic and market cycles.

Our Investment Adviser seeks to minimize the risk of capital loss without foregoing potential for capital appreciation. In making investment decisions, we seek to invest in companies that we believe can generate positive risk-adjusted returns.

We believe that the in-depth coverage and experience of our Investment Adviser will enable us to invest throughout various stages of the economic and market cycles and to provide us with ongoing market insights in addition to a significant investment sourcing engine.

e) Longer Investment Horizon with Attractive Publicly Traded Model

Unlike private equity and venture capital funds, we are not subject to standard periodic capital return requirements. Such requirements typically stipulate that funds raised by a private equity or venture capital fund, together with any capital gains on such invested funds, can only be invested once and must be returned to investors after a pre-agreed time period. We believe that our flexibility to make investments with a long-term view and without the capital return requirements of traditional private investment vehicles enables us to generate attractive returns on invested capital and to be a better long-term partner for our portfolio companies.

Competition

Our primary competitors provide financing to middle-market companies and include other business development companies, commercial and investment banks, commercial finance companies and, to the extent they provide an alternative form of financing, private equity funds. Additionally, alternative investment vehicles, such as hedge funds, frequently invest in middle-market companies. As a result, competition for investment opportunities at middle-market companies can be intense. However, we believe that there has been a reduction in the amount of debt capital available since the downturn in the credit markets, which began in mid-2007. We believe this has resulted in a less competitive environment for making new investments.

Many of our competitors are substantially larger and have considerably greater financial, technical and marketing resources than we do. For example, we believe some competitors have a lower cost of funds and access to funding sources that are not available to us. In addition, some of our competitors have higher risk tolerances or different risk assessments, which could allow them to consider a wider variety of investments and establish more relationships than us. Furthermore, many of our competitors are not subject to the regulatory restrictions that the 1940 Act imposes on us as a business development company.

For additional information concerning the competitive risks we face, please see Risk Factors Risks Relating to our Business and Structure We operate in a highly competitive market for investment opportunities.

Leverage

We maintain a five-year, multi-currency \$300.0 million credit facility, which matures on June 25, 2012, and is secured by substantially all of our investment portfolio assets (excluding assets of SBIC LP) with a group of lenders, under which we had \$233.1 million (including a \$5.2 million temporary draw) and \$225.1 million (including a \$7.0 million temporary draw) of indebtedness outstanding at September 30, 2010 and 2009, respectively. Pricing of borrowings under our credit facility is set at 100 basis points over LIBOR. We believe that our capital resources will provide us with the flexibility to take advantage of market opportunities when they arise. In addition, any future additional debt capital we incur, to the extent it is available under current credit market conditions, may be issued at a higher cost and on less favorable terms and conditions than our current credit facility.

On August 5, 2010 and November 4, 2010, SBIC LP received a debenture commitment from the SBA in the amount of \$33.5 million and \$66.5 million, respectively, bringing our total commitment from the SBA to \$100 million. SBA debentures offer competitive terms such as being non-recourse to us, having a 10-year maturity, requiring semi-annual interest payments, not requiring principal payments prior to maturity and may be prepaid at any time without penalty. The SBA debentures are secured by all the investment portfolio assets of SBIC LP and have a superior claim over such assets. As of September 30, 2010, SBIC LP had \$14.5 million (including \$14.0 million of temporary financing resetting in March 2011) of outstanding SBA debentures. See Regulation and Recent Developments in Management s Discussion and Analysis of Financial Condition and Results of Operations for more information.

62

INVESTMENT OBJECTIVES AND POLICIES

Investment Policy Overview

PennantPark Investment seeks to create a diversified portfolio that includes senior secured loans, mezzanine debt and equity by targeting an investment size of \$10 to \$50 million, on average, in securities of middle-market companies. We use the term middle-market to refer to companies with annual revenues between \$50 million and \$1 billion. We expect this investment size to vary proportionately with the size of our capital base. The companies in which we invest are typically highly leveraged, and, in most cases, are not rated by national rating agencies. If such companies were rated, we believe that they would typically receive a rating below investment grade (between BB and CCC under the Standard & Poor s system) from the national rating agencies. In addition, we expect our debt investments to range in maturity from three to ten years.

Over time, we expect that our portfolio will continue to consist primarily of senior secured loans, mezzanine debt and, to a lesser extent, equity investments in qualifying assets such as private or thinly traded or small market-cap, public middle-market U.S. companies. In addition, we may invest up to 30% of our portfolio in non-qualifying assets. See Regulation Qualifying Assets for more information. These non-qualifying assets may include investments in public companies whose securities are not thinly traded or do not have a market capitalization of less than \$250 million, securities of middle-market companies located outside of the United States and investment companies as defined in the 1940 Act.

Moreover, we may acquire investments in the secondary market. See Investment Policy Overview Investment selection criteria for more information.

Our board of directors has the authority to modify or waive certain of our operating policies and strategies without prior notice and without stockholder approval (except as required by the 1940 Act). However, absent stockholder approval, we may not change the nature of our business so as to cease to be, or withdraw our election as, a business development company. We cannot predict the effect any changes to our current operating policies and strategies would have on our business, operating results and value of our stock. Nevertheless, the effects may adversely affect our business and impact our ability to make distributions.

Senior Secured Debt

Structurally, senior secured debt (which we define to include first lien debt) ranks senior in priority of payment to mezzanine debt and equity, and benefits from a senior collateral interest in the assets of the borrower. As such, other creditors rank junior to our investments in these securities in the event of insolvency. Due to its lower risk profile and often more restrictive covenants as compared to mezzanine debt, senior secured debt generally earns a lower return than mezzanine debt. In some cases senior secured lenders receive opportunities to invest directly in the equity securities of borrowers and from time to time may also receive warrants to purchase equity securities. We evaluate these investment opportunities on a case-by-case basis.

Mezzanine Debt

Structurally, mezzanine debt (which we define to include second lien secured debt and subordinated debt) ranks subordinate in priority of payment to senior secured loans. Our second lien secured debt is subordinated debt that benefits from a collateral interest in the borrower. As such, other creditors may rank senior to us in the event of insolvency. However, mezzanine debt ranks senior to common and preferred equity in a borrower s capital structure. Due to its higher risk profile and often less restrictive covenants as compared to senior secured loans, mezzanine debt generally earns a higher return than senior secured loans. In many cases mezzanine investors receive opportunities to invest directly in the equity investments of borrowers and from time to time may also receive warrants to purchase equity investments. We evaluate these investment opportunities on a case-by-case basis.

63

Investment Selection Criteria

We are committed to a value oriented philosophy used by the investment professionals who manage our portfolio and seek to minimize the risk of capital loss without foregoing potential for capital appreciation. Our SBIC subsidiary will invest in SBA eligible investments that otherwise meet the same investment criteria used by PennantPark Investment.

We have identified several criteria, discussed below, that we believe are important in identifying and investing in prospective portfolio companies. These criteria provide general guidelines for our investment decisions. However, we caution that not all of these criteria will be met by each prospective portfolio company in which we choose to invest.

Generally, we seek to use our experience and access to market information to identify investment candidates and to structure investments quickly and effectively.

Value orientation and positive cash flow

Our investment philosophy places a premium on fundamental analysis and has a distinct value orientation. We focus on companies in which we can invest at relatively low multiples of operating cash flow and that are profitable at the time of investment on an operating cash flow basis. Typically, we do not expect to invest in start-up companies or companies having speculative business plans.

Experienced management and established financial sponsor relationship

We generally require that our portfolio companies have an experienced management team. We also require the portfolio companies to have proper incentives in place to induce management to succeed and to act in concert with our interests as investors, including having equity interests. In addition, we focus our investments in companies backed by strong financial sponsors that have a history of creating value and with whom members of our Investment Adviser have an established relationship.

Strong and defensible competitive market position

We seek to invest in target companies that have developed leading market positions within their respective markets and are well positioned to capitalize on growth opportunities. We also seek companies that demonstrate significant competitive advantages versus their competitors, which should help to protect their market position and profitability.

Viable exit strategy

We seek to invest in companies that we believe will provide a steady stream of cash flow to repay our loans and reinvest in their respective businesses. We expect that such internally generated cash flow, leading to the payment of interest on, and the repayment of the principal of, our investments in portfolio companies to be a key means by which we exit from our investments over time. In addition, we also seek to invest in companies whose business models and expected future cash flows offer attractive exit possibilities. These companies include candidates for strategic acquisition by other industry participants and companies that may repay our investments through an initial public offering of common stock or other capital market transaction.

Due diligence

We believe it is critical to conduct extensive due diligence on investment targets and in evaluating new investments. Our Investment Adviser conducts a rigorous due diligence process that is applied to prospective portfolio companies and draws from our Investment Adviser s experience, industry expertise and network of

64

Table of Contents

Our due diligence typically includes:

contacts. In conducting due diligence, our Investment Adviser uses information provided by companies, financial sponsors and publicly available information as well as information from relationships with former and current management teams, consultants, competitors and investment bankers.

our due ur	ingenies typically installed.
	review of historical and prospective financial information;
	on-site visits;
	interviews with management, employees, customers and vendors of the potential portfolio company;
	review of loan documents;
	background checks; and

research relating to the company s management, industry, markets, products and services and competitors.

Upon the completion of due diligence and a decision to proceed with an investment in a company, the team leading the investment presents the investment opportunity to our Investment Adviser s investment committee. This committee determines whether to pursue the potential investment. All new investments are required to be reviewed by the investment committee of our Investment Adviser. The members of the investment committee receive no compensation from us. These members are employees of our Investment Adviser and receive compensation from our Investment Adviser.

Additional due diligence with respect to any investment may be conducted on our behalf by attorneys and independent auditors prior to the closing of the investment, as well as other outside advisers, as appropriate.

Investment structure

Once we determine that a prospective portfolio company is suitable for investment, we work with the management of that company and its other capital providers, including senior, junior and equity capital providers, to structure an investment. We negotiate among these parties to agree on how our investment is structured relative to the other capital in the portfolio company s capital structure.

We expect our senior secured loans to have terms of three to ten years. We generally obtain security interests in the assets of our portfolio companies that will serve as collateral in support of the repayment of these loans. This collateral may take the form of first or second priority liens on the assets of a portfolio company.

Mezzanine debt typically has interest-only payments in the early years, payable in cash or in-kind (PIK), with amortization of principal deferred to the later years of the mezzanine debt. In some cases, we may enter into mezzanine debt that, by its terms, converts into equity or additional debt securities or defers payments of interest for the first few years after our investment. Also, in some cases our mezzanine debt may be collateralized by a subordinated lien on some or all of the assets of the borrower. Typically, our mezzanine debt has maturities of three to ten years.

In the case of our senior secured loan and mezzanine debt investments, we seek to tailor the terms of the investment to the facts and circumstances of the transaction and the prospective portfolio company, negotiating a structure that protects our rights and manages our risk while creating incentives for the portfolio company to achieve its business plan and improve its profitability. For example, in addition to seeking a senior position in the capital structure of our portfolio companies, we seek to limit the downside potential of our investments by:

requiring a total return on our investments (including both interest and potential equity appreciation) that compensates us for credit risk;

65

incorporating put rights and call protection into the investment structure; and

negotiating covenants in connection with our investments that afford our portfolio companies as much flexibility in managing their businesses as possible, consistent with preservation of our capital. Such restrictions may include affirmative and negative covenants, default penalties, lien protection, change of control provisions and board rights, including either observation or participation rights. Our investments may include equity features, such as direct investments in the equity securities of borrowers or warrants or options to buy a minority interest in a portfolio company. Any warrants we may receive with our debt securities generally require only a nominal cost to exercise, so as a portfolio company appreciates in value, we may achieve additional investment return from these equity investments. We may structure the warrants to provide provisions protecting our rights as a minority-interest holder, as well as puts, or rights to sell such securities back to the company, upon the occurrence of specified events. In many cases, we may also obtain registration rights in connection with these equity investments, which may include demand and piggyback registration rights.

We expect to hold most of our investments to maturity or repayment, but may sell certain investments earlier if a liquidity event takes place, such as the sale or refinancing of a portfolio company. We also may turn over investments to better position the portfolio in light of market conditions.

Ongoing relationships with portfolio companies

Monitoring

The Investment Adviser monitors our portfolio companies on an ongoing basis. The Investment Adviser monitors the financial trends of each portfolio company to determine if they are meeting their respective business plans and to assess the appropriate course of action for each company.

The Investment Adviser has several methods of evaluating and monitoring the performance and fair value of our investments, which may include the following:

Assessment of success in adhering to portfolio company s business plan and compliance with covenants;

Periodic or regular contact with portfolio company management and, if appropriate, the financial or strategic sponsor, to discuss financial position, requirement and accomplishments;

Comparisons to other PennantPark Investment portfolio companies in the industry, if any;

Attendance at and participation in board meetings or presentations by portfolio companies; and

Review of monthly and quarterly financial statements and financial projections of portfolio companies.

Valuation of Portfolio Investments

Our investments generally consist of illiquid securities including debt and equity investments of middle-market companies. All of our investments are recorded using broker/dealers quotes or at fair value as determined in good faith by our board of directors. Our board of directors generally uses market quotations to assess the value of our investments for which market quotations are readily available. We obtain these market values from independent pricing services or at the bid prices obtained from at least two brokers/dealers, if available, or by a principal market maker or a primary market dealer. If the board of directors has a bona fide reason to believe any such market quote does not reflect the fair value of an investment, it may independently value such investment by using the valuation procedure that it uses with respect to assets for which market quotations are not readily available. Debt and equity investments that are not publicly traded or whose market prices are not readily available are valued at fair value as determined in good faith by or under the direction of our board of directors. Such determination

of fair values involves subjective judgments and estimates. Investments of sufficient credit

66

Table of Contents

quality purchased within 60 days of maturity are valued at cost plus accreted discount, or minus amortized premium, which approximates value. With respect to unquoted securities, our board of directors, in consultation with our independent third party valuation firms, values each investment considering, among other measures, discounted cash flow models, comparisons of financial ratios of peer companies that are public and other factors.

When an external event such as a purchase transaction, public offering or subsequent equity sale occurs in connection with one of our portfolio companies, our board of directors uses the pricing indicated by the external event to corroborate and/or assist us in our valuation of our investment in such portfolio company. Because there are not always readily available markets for most of the investments in our portfolio, we value certain of our portfolio investments at fair value as determined in good faith by our board of directors using a documented valuation policy and a consistently applied valuation process. Due to the inherent uncertainty of determining the fair value of investments that do not have a readily available market value, the fair value of our investments may differ significantly from the values that would have been used had a readily available market value existed for such investments, and the differences could be material.

With respect to investments for which market quotations are not readily available, or for which market quotations are deemed not reflective of the fair value, our board of directors undertakes a multi-step valuation process each quarter, as described below:

- (1) Our quarterly valuation process begins with each portfolio company or investment being initially valued by the investment professionals of the Investment Adviser responsible for the portfolio investment;
- (2) Preliminary valuation conclusions are then documented and discussed with the management of our Investment Adviser;
- (3) Our board of directors also engages independent valuation firms to conduct independent appraisals of our investments for which market quotations are not readily available or are readily available but deemed not reflective of the fair value of the investment. The independent valuation firms review preliminary management s valuations in light of their own independent assessment and also in light of any market quotations obtained from an independent pricing service, broker, dealer or market maker;
- (4) The audit committee of our board of directors reviews the preliminary valuations of the Investment Adviser and that of the independent valuation firms and responds and supplements the valuation recommendations of the independent valuation firms to reflect any comments; and
- (5) The board of directors discusses these valuations and determines the fair value of each investment in our portfolio in good faith based on the input of our Investment Adviser, the respective independent valuation firms and the audit committee.

The FASB, issued guidance related to Fair Value Measurements, or ASC 820, which clarifies the definition of fair value and requires companies to expand their disclosure about the use of fair value to measure assets and liabilities in interim and annual periods subsequent to initial recognition. Adoption of ASC 820 requires the use of the price that would be received to sell an asset or paid to transfer a liability in an orderly transaction between market participants at the measurement date. ASC 820 is effective for financial statements issued for fiscal years beginning after November 15, 2007, and interim periods within those fiscal years. We adopted this statement on October 1, 2008. This adoption did not affect the PennantPark Investment s financial position or its results of operations for any period prior to October 1, 2008.

ASC 820 classifies the inputs used to measure these fair values into the following hierarchies:

Level 1: Inputs that are quoted prices (unadjusted) in active markets for identical assets or liabilities, accessible by PennantPark Investment at the measurement date.

67

Table of Contents

Level 2: Inputs that are quoted prices for similar assets or liabilities in active markets, or that are quoted prices for identical or similar assets or liabilities in markets that are not active, and inputs that are observable for the asset or liability, either directly or indirectly, for substantially the full term, if applicable, of the financial instrument.

Level 3: Inputs that are unobservable for an asset or liability because they are based on PennantPark Investment s own assumptions about how market participants would price the asset or liability.

The inputs into the determination of fair value may require significant management judgment or estimation. Even if observable market data are available, such information may be the result of consensus pricing information or broker quotes which include a disclaimer that the broker would not be held to such a price in an actual transaction. The non-binding nature of consensus pricing and/or quotes accompanied by a disclaimer would result in classification as Level 3 information, assuming no additional corroborating evidence.

A financial instrument s categorization within the valuation hierarchy is based upon the lowest level of input that is significant to the fair value measurement. Substantially, all of our investments and long-term credit facility are classified as Level 3.

Our investments are generally structured as debt and equity investments in the form of senior secured loans, mezzanine debt and equity co-investments. The transaction price, excluding transaction costs, is typically the best estimate of fair value at inception. When evidence supports a subsequent change to the carrying value from the original transaction price, adjustments are made to reflect the expected exit values. Ongoing reviews by our Investment Adviser and independent valuation firms are based on an assessment of each underlying investment, incorporating valuations that consider the evaluation of financing and sale transactions with third parties, expected cash flows and market-based information, including comparable transactions, and performance multiples, among other factors. These nonpublic investments are included in Level 3 of the fair value hierarchy.

Managerial assistance

We offer managerial assistance to our portfolio companies. As a business development company, we are required to make available such managerial assistance within the meaning of section 55 of the 1940 Act. See Regulation for more information.

Staffing

We do not currently have any employees. Our Investment Adviser and Administrator have hired and expect to continue to hire professionals with skills applicable to our business plan, including experience in middle-market investing, leveraged finance and capital markets.

68

Table of Contents

Our Consolidated Portfolio

Our principal investment focus is to provide senior secured loans and mezzanine debt to U.S. middle-market companies in a variety of industries. We generally seek to target companies that generate positive cash flows from the broad variety of industries in which our Investment Adviser has direct expertise. Since inception we have invested in approximately 32 industries. We may invest in other industries if we are presented with attractive opportunities. The following is a list of the industries in which we have invested:

Aerospace and Defense	Environmental Services
Auto Sector	Financial Services
Broadcasting and Entertainment	Grocery
Business Services	Healthcare, Education and Childcare
Buildings and Real Estate	Home & Office Furnishings, Housewares & Durable Consumer Products
Cable Television	Hotels, Motels, Inns and Gaming
Cargo Transportation	Insurance
Chemicals, Plastics and Rubber	Leisure, Amusement, Motion Picture, Entertainment
Communications	Logistics
Consumer Products	Manufacturing / Basic Industries
Containers Packaging & Glass	Media

Distribution Oil and Gas

Diversified/Conglomerate Services Other Media

Diversified/Conglomerate Manufacturing Printing and Publishing

Education Telecommunications

Energy / Utilities Retail Store

Listed below are our top ten portfolio companies and industries represented as a percentage of our consolidated portfolio assets (excluding cash equivalents) as of:

	September 30,		September 30,
Portfolio Company	2010	Portfolio Company	2009
Learning Care Group, Inc.	5%	i2 Holdings, Ltd.	6%
Veritext Corporation	5%	UP Acquisition Sub Inc.	6%
CT Technologies	4%	Affinion Group Holding, Inc.	5%
Da-Lite Screen Company, Inc.	4%	Brand Energy and Infrastructure	
i2 Holdings, Ltd.	4%	Services, Inc.	5%
Instant Web, Inc.	4%	Saint Acquisition Corp.	5%
Saint Acquisition Corp.	4%	Specialized Technology Resources, Inc.	5%
Sugarhouse HSP Gaming Properties	4%	Trizetto Group, Inc.	5%
Three Rivers Pharmaceutical, L.L.C.	4%	IDQ Holdings, Inc.	4%
Trizetto Group, Inc.	4%	Lyondell Chemical Co.	4%
CT Technologies	6%		

69

Table of Contents

	September 30,		September 30,
Industry	2010	Industry	2009
Business Services	15%	Transportation	4%
Healthcare, Education and Childcare	8%	Chemicals, Plastics and Rubber	9%
Hotels, Motels, Inns and Gaming	7%	Aerospace and Defense	8%
Aerospace and Defense	6%	Business Services	7%
Chemicals, Plastics and Rubber	6%	Healthcare, Education and Childcare	7%
Home and Office Furnishings,		Hotels, Motels, Inns and Gaming	7%
		Oil and Gas	6%
Housewares and Durable			
Consumer Products	6%	Consumer Products	5%
Education	5%	Energy/Utilities	5%
Insurance	4%	Insurance	5%
Oil and Gas	4%	Transportation	5%

We may invest, to the extent permitted by law, in the securities and instruments of other investment companies and companies that would be investment companies but are excluded from the definition of an investment company provided in Section 3(c) of the 1940 Act. We may also co-invest in the future on a concurrent basis with affiliates of PennantPark Investment, subject to compliance with applicable regulations and our trade allocation procedures. Some types of negotiated co-investments may be made only if we receive an order from the SEC permitting us to do so. There can be no assurance that any such order will be obtained.

On September 30, 2010, our portfolio consisted of 43 companies and was invested 35% in senior secured loans, 24% in second lien secured debt, 34% in subordinated debt, and 7% in preferred and common equity investments.

70

PORTFOLIO COMPANIES

The following is a listing of each portfolio company or its affiliate, together referred to as portfolio companies, in which we had an investment at September 30, 2010. Percentages shown for class of investment securities held by us represent percentage of voting ownership and not economic ownership. Percentages shown for equity securities, other than warrants or options held, if any, represent the actual percentage of the class of security held before dilution. For additional information see our Consolidated Schedule of Investments in our September 30, 2010 consolidated financial statements included elsewhere in this prospectus.

The portfolio companies are presented in three categories: Companies 25% or more owned which represent portfolio companies where we directly or indirectly own 25% or more of the outstanding voting securities of such portfolio company and, therefore, are presumed to be controlled by us under the 1940 Act; Companies 5% to 24% owned which represent portfolio companies where we directly or indirectly own 5% or more but less than 25% of the outstanding voting securities of such portfolio company or where we hold one or more seats on the portfolio company s board of directors and, therefore, are deemed to be an affiliated person under the 1940 Act; and Companies 5% or less owned which represent portfolio companies where we directly or indirectly own less than 5% of the outstanding voting securities of such portfolio company and where we have no other affiliations with such portfolio company. We make available significant managerial assistance to our portfolio companies. Substantially all of our investments (except those of SBIC LP) are pledged as collateral under our credit facility. Unless otherwise noted, we held no voting board membership on any of our portfolio companies.

Name and Address of Portfolio Company	Nature of Business	Type of Investment	Voting Percentage Ownership (1)
Companies 25% or More Owned	1 1000-1 2 2 - 000-1 2 2	- 3 - 2 - 2 - 2 - 2 - 2 - 2 - 2 - 2 - 2	
SuttonPark Holdings, Inc.	Business Services	First Lien Secured Debt	100% (3)
590 Madison Avenue, 15th Floor		Subordinated Debt	
New York, NY 10022		Preferred Equity	
		Common Equity	
Companies 5% to 24% Owned			
Performance Holdings, Inc.	Leisure, Amusement, Motion Pictures, Entertainment	Second Lien Secured Debt	6.2%
One Performance Way		Subordinated Debt	
Chapel Hill, NC 27514		Common Equity	
Companies 5% or Less Owned			
Affinion Group Holdings, Inc.	Consumer Products	Subordinated Debt	
100 Connecticut Avenue			
Norwalk, CT 06850			
AHC Mezzanine, LLC (Advanstar Inc.)	Other Media	Preferred Equity	0.1%
350 Park Avenue			
New York, NY 10022			
Airvana Networks Solution, Inc.	Communications	First Lien Secured Debt	
19 Alpha Road			
Chelmsford, MA 01824			
Aquilex Holdings, LLC	Diversified / Conglomerate Services	Subordinated Debt	

3344 Peachtree Roads NE, Suite 2100		
Atlanta, GA 30326		
Brand Energy and Infrastructure Services, Inc.	Energy / Utilities	Second Lien Secured Debt
2502 South Main Street		
Kennesaw, GA 30144		
Birch Communications, Inc.	Telecommunications	First Lien Secured Debt
3060 Peachtree Road NW, Suite 1065		

Atlanta, GA 30305

Table of Contents			
Name and Address of Portfolio Company CEA Autumn Management, L.L.C.	Nature of Business Broadcasting and Entertainment	Type of Investment Common Equity	Voting Percentage Ownership (1) 3.5%
54 Thompson St.			
New York, NY 10012			
CEVA Group PLC	Logistics	First Lien Secured Debt	
25 St. George Street			
London W1s 1fs			
United Kingdom			
Chester Downs and Marina, LLC	Hotels, Motels, Inns and Gaming	First Lien Secured Debt	
777 Harrah s Blvd			
Chester, PA 19103			
Columbus International, Inc.	Communications	First Lien Secured Debt	
Suite 205-207 Dowell House Cr.			
Roebuck & Palmetto Sts.			
Bridgetown			
Barbados, West Indies			
Consolidated Foundries, Inc.	Aerospace and Defense	Subordinated Debt	0.7%
4200 Valley Blvd.		Preferred Equity	
Pomona, CA 91766		Common Equity	
CT Technologies Intermediate Holdings, Inc.	Business Services	Subordinated Debt	2.6%
875 North Michigan Avenue		Preferred Equity	
Chicago, IL 60601		Common Equity	
Da-Lite Screen Company, Inc.	Home and Office Furnishings, Housewares and	Subordinated Debt	
3100 North Detroit Street, P.O. Box 137	Durable Consumer Products		
Warsaw, IN 46581			
EnviroSolutions, Inc.	Environmental Services	First Lien Secured Debt	$4.9\%^{(2),(3)}$
11220 Asset Loop, Suite 201		Second Lien Secured Debt	
Manassas, VA 20109		Common Equity	
		Warrants	
Fairway Group Acquisition Company	Grocery	First Lien Secured Debt	

2284 12th Avenue

_	-		
New York, NY 10027			
Generics International (U.S.), Inc.	Healthcare, Education and Childcare	Second Lien Secured Debt	
130 Vintage Drive			
130 Vintage Brive			
Huntsville, AL 35811			
Greatwide Logistics Services, L.L.C.	Cargo Transport	Second Lien Secured Debt	1.9%
10404 B. I. G I. B Gr 200		C F '	
12404 Park Central Dr., Ste. 300s		Common Equity	
Dallas, TX 75251-1803			
Hanley-Wood, L.L.C.	Other Media	First Lien Secured Debt	
One Thomas Circle, NW St 600			
Washington, DC 20005			
i2 Holdings Ltd.	Aerospace and Defense	Subordinated Debt	3.3%
The Visual Space Capital Park		Preferred Equity	
Fulbourn Cambrideshire, CB21 5XH		Common Equity	
United Kingdom			
Instant Web, Inc.	Printing and Publishing	First Lien Secured Debt	
7951 Powers Boulevard			
1751 Towers Boulevard			
Chanhassen, MN 55317			
Jacuzzi Brands Corp.	Home and Office Furnishings, Housewares and	First Lien Secured Debt	
777 0 Fl. I. D.: 0 ': 1100			
777 S. Flagler Drive, Suite 1100	Durable Consumer Products		
West Palm Beach, FL 33401			
K2 Pure Solutions NoCal, L.P.	Chemicals, Plastics and Rubber	First Lien Secured Debt	
3515 Massillion Road, Suite 290			

72

Uniontown, OH 44685

2200 South 75th Avenue

Name and Address of Portfolio Company Kadmon Holdings, L.L.C.	Nature of Business Healthcare, Education and Childcare	Type of Investment First Lien Secured Debt	Voting Percentage Ownership (1) 2.5%
Alexandria Center for Life Sciences		Common Equity	
450 East 29 th Street, 5 th Floor			
New York, NY 10016			
Learning Care Group (US) Inc.	Education	First Lien Secured Debt	
21333 Haggerty Road, Suite 300		Subordinated Debt	
Novi, MI 48375		Warrants	
Magnum Hunter Resources Corporation	Oil and Gas	Common Equity	1.5%
777 Post Oak Blvd., Suite 910			
Houston, TX 77056			
Mattress Holding Corp.	Home and Office Furnishings, Housewares and	First Lien Secured Debt	
5815 Gulf Freeway	Durable Consumer Products		
Houston, TX 77023			
MedQuist, Inc.	Business Services	Subordinated Debt	
1000 Bishops Gate Blvd., Suite 300			
Mt. Laurel, NJ 08054			
Mohegan Tribal Gaming Authority	Hotels, Motels, Inns and Gaming	Second Lien Secured Debt	
One Mohegan Sun Boulevard			
Uncasville, CT 06382			
Penton Media, Inc.	Other Media	First Lien Secured Debt	
249 W. 17 th Street, 4 th Floor			
New York, NY 10011			
Questex Media Group LLC	Other Media	First Lien Secured Debt	4.8%
275 Grove Street, Suite 2-130		Second Lien Secured Debt	
Newton, MA 02466		Common Equity	
Realogy Corp.	Buildings and Real Estate	Second Lien Secured Debt	
One Campus Drive		Subordinated Debt	
Parsippany, NJ 07054			
Saint Acquisition Corp.	Transportation	Second Lien Secured Debt	

Phoenix, AZ 85043			
Sheridan Holdings, Inc.	Healthcare, Education and Childcare	Second Lien Secured Debt	
1613 N. Harrison Parkway, Suite 200			
Sunrise, FL 33323			
Specialized Technology Resources, Inc.	Chemical, Plastics and Rubber	Second Lien Secured Debt	
10 Water Street			
Enfield, CT 06082			
Sugarhouse HSP Gaming Prop.	Hotels, Motels, Inns and Gaming	First Lien Secured Debt	
1080 N. Delaware Avenue			
Philadelphia, PA 19125			
TRAK Acquisition Corp.	Business Services	Subordinated Debt	3.5%
1001 Brickell Bay Drive, 27th Floor		Common Equity	
Miami, FL 33131		Warrants	
TransFirst Holdings, Inc.	Financial Services	Second Lien Secured Debt	
5950 Berkshire Lane, Suite 1100			
Dallas, TX 75225			
Trizetto Group, Inc.	Insurance	Subordinated Debt	1.3%
567 San Nicolas Drive, Suite 360		Preferred Equity	
Newport Beach, CA 92660		Common Equity	
UP Acquisition Sub Inc.	Oil and Gas	Subordinated Debt	1.1%
1515 Arapahoe Street		Preferred Equity	
Tower One, Suite 1500		Common Equity	

			Voting Percentage
Name and Address of Portfolio Company	Nature of Business	Type of Investment	Ownership (1)
Veritext Corporation	Business Services	Subordinated Debt	3.4%
50 Public Square, 29th Floor		Common Equity	
Cleveland, Ohio 44113			
Yonkers Racing Corp.	Hotels, Motels, Inns and Gaming	First Lien Secured Debt	

810 Yonkers Avenue

New York, NY 10704

- (1) Voting ownership percentage refers only to common equity, preferred equity and warrants held, if any.
- (2) On a fully diluted basis, our percentage ownership is 7.8%.
- (3) Indicates that we are a member of a portfolio company s board of directors.

As of September 30, 2010, there were no investments held that represented greater than 5% of our total assets.

The table below describes investments by industry classification and enumerates the percentage, by market value, of the total portfolio assets (excluding cash equivalents) in such industries as of September 30, 2010 and September 30, 2009.

	Septem	ber 30,
Industry Classification	2010	2009
Business Services	15%	7%
Healthcare, Education and Childcare	8	7
Hotels, Motels, Inns and Gaming	7	7
Aerospace and Defense	6	8
Chemicals, Plastic and Rubber	6	9
Home and Office Furnishings, Housewares, and Durable Consumer Products	6	3
Education	5	2
Communications	4	
Insurance	4	5
Oil and Gas	4	6
Printing and Publishing	4	
Transportation	4	5
Buildings and Real Estate	3	3
Diversified/Conglomerate Services	3	
Energy / Utilities	3	5
Environmental Services	3	3
Telecommunications	3	
Financial Services	2	3
Grocery	2	
Leisure, Amusement, Motion Picture, Entertainment	2	3
Other Media	2	3
Cargo Transport	1	3
Consumer Products	1	5
Logistics	1	2
Auto Sector		4
Distribution		3
Other	1	4
Total	100%	100%

74

MANAGEMENT

Our business and affairs are managed under the direction of our board of directors. The board of directors currently consists of five members, four of whom are not interested persons of PennantPark Investment as defined in Section 2(a) (19) of the 1940 Act. We refer to these individuals as our independent directors. Our board of directors elects our officers, who serve at the discretion of the board of directors.

Board of Directors

Under our charter, our directors are divided into three classes. Each class of directors holds office for a three-year term. At each annual meeting of our stockholders, the successors to the class of directors whose terms expire at such meeting will be elected to hold office for a term expiring at the annual meeting of stockholders held in the third year following the year of their election. Each director holds office for the term to which he or she is elected and until his or her successor is duly elected and qualifies.

Information regarding the board of directors is as follows:

Name	Age	Position	Director Since	Expiration of Term
Independent directors				
Adam K. Bernstein	47	Director	2007	2012
Marshall Brozost	43	Director	2007	2011
Jeffrey Flug	48	Director	2007	2012
Samuel L. Katz	45	Director	2007	2011
Interested director				
Arthur H. Penn	47	Chairman of the Board and Chief Executive Officer	2007	2013

The executive office is located at 590 Madison Avenue, 15th Floor, New York, New York 10022.

Executive Officer Who is Not a Director

The following information pertains to our executive officer who is not a director of the PennantPark Investment.

Aviv Efrat 46 Chief Financial Officer and Treasurer	Name Address	Age	Position
	Aviv Efrat	46	Chief Financial Officer and Treasurer

Officer Who is Not a Director

The following information pertains to our officer who is not a director of the PennantPark Investment.

Name Address	Age	Position
Guy F. Talarico	55	Chief Compliance Officer

The executive office is located at 590 Madison Avenue, 15th Floor, New York, New York 10022.

Biographical Information

The board believes that, collectively, the directors have balanced and diverse experience, qualifications, attributes and skills, which allow the board to operate effectively in governing the Company and protecting the interests of its stockholders. Below is a description of the various experiences, qualifications, attributes and/or skills with respect to each director considered by the board.

75

Table of Contents

Our directors have been divided into two groups interested directors and independent directors. Interested directors are interested persons as defined in the 1940 Act.

Independent Directors

Adam K. Bernstein (47), Director. Mr. Bernstein became a Director of PennantPark Investment in February 2007. Mr. Bernstein is currently President of The Bernstein Companies, a Washington, D.C.-based real estate firm which he joined in 1986. Mr. Bernstein also serves as the President and Chief Executive Officer of Consortium Atlantic Realty Trust, Inc., a private real estate investment trust operating in the Mid-Atlantic region since its formation in 2000. Mr. Bernstein is the President of the Mid-Atlantic Regional Advisory Board of the University of Pennsylvania.

Marshall Brozost (43), Director. Mr. Brozost became a Director of PennantPark Investment in February 2007. Since 2007, Mr. Brozost has been Partner at the international law firm of Dewey & LeBoeuf LLP, where he practices in the real estate and private equity groups. Prior to his tenure at Dewey & LeBoeuf LLP which began in 2005, Mr. Brozost practiced law at O Melveny & Myers LLP from 2001 to 2004 and Solomon & Weinberg LLP from 2004 to 2005. Mr. Brozost also served as a Vice President of Nomura Asset Capital Corporation from 1997 through 2000.

Jeffrey Flug (48), Director. Mr. Flug became a Director of PennantPark Investment in February 2007. Since 2009, Mr. Flug has been the Chief Operating and Financial Officer of Union Square Hospitality Group, an exclusive chain of restaurants. Mr. Flug was Chief Executive Officer and Executive Director of Millennium Promise Alliance, Inc. from 2006 to 2008. Millennium Promise is a non-profit organization whose mission is to eradicate extreme global poverty. Mr. Flug was Managing Director and Head of North American Institutional Sales at JP Morgan s Investment Bank from 2000 to 2006. From 1988 to 2000, Mr. Flug was Managing Director for Goldman Sachs & Co. in its Fixed Income Division.

Samuel L. Katz (45), Director. Mr. Katz became a Director of PennantPark Investment in February 2007. Since 2007, Mr. Katz is the Managing Partner of TZP Group LLC, a private equity fund. He served as Chief Executive Officer of MacAndrews & Forbes Acquisition Holdings, Inc. from 2006 to 2007. From 1996 to 2006, Mr. Katz held a variety of senior positions at Cendant Corporation including, most recently, Chairman and Chief Executive Officer of the Cendant Travel Distribution Services Division from 2001 to 2005. Mr. Katz was also Co-Chairman of Cendant s Marketing Services Division as well as Chief Strategic Officer.

Interested Director

Arthur H. Penn (47) Founder, Chief Executive Officer and Chairman of the board of directors. Mr. Penn became the Chief Executive Officer and a Director of PennantPark Investment at its inception in January 2007. He also founded and became Managing Member of PennantPark Investment Advisers in January 2007. Mr. Penn co-founded Apollo Investment Management in 2004, where he was a Managing Partner from 2004 to 2006. He also served as Chief Operating Officer of Apollo Investment Corporation from its inception in 2004 to 2006 and served as President and Chief Operating Officer of that company in 2006. Mr. Penn was formerly a Managing Partner of Apollo Value Fund L.P. (formerly Apollo Distressed Investment Fund, L.P.) from 2003 to 2006. From 2002 to 2003, prior to joining Apollo, Mr. Penn was a Managing Director of CDC-IXIS Capital Markets. Mr. Penn previously served as Global Head of Leveraged Finance at UBS Warburg LLC (now UBS Investment Bank) from 1999 through 2001. Prior to joining UBS Warburg, Mr. Penn was Global Head of Fixed Income Capital markets for BT Securities and BT Alex. Brown Incorporated from 1994 to 1999. From 1992 to 1994, Mr. Penn served as Head of High-Yield Capital Markets at Lehman Brothers.

Executive Officer and Officer who are not Directors

Aviv Efrat (46), Chief Financial Officer and Treasurer. Mr. Efrat became PennantPark Investment s Chief Financial Officer and Treasurer in February 2007. Mr. Efrat is also a Managing Director of PennantPark

76

Table of Contents

Investment Administration, LLC. Mr. Efrat was a Director at BlackRock, Inc., where he was responsible for a variety of administrative, operational, and financial aspects of closed-end and open-end registered investment companies from 1997 to 2007. From 1994 to 1997, Mr. Efrat was in the Investment Companies Business Unit at Deloitte & Touche LLP. He is a member of the American Institute of Certified Public Accountants and the New York State Society of Certified Public Accountants.

Guy F. Talarico (55) Chief Compliance Officer. Mr. Talarico became PennantPark Investment s Chief Compliance Officer in 2008. Mr. Talarico has served as Chief Compliance Officer for investment advisers, private funds and investment companies since 2004. From 2001 to 2004 Mr. Talarico was Senior Director at Investors Bank & Trust Company where he was servicing investment advisers, mutual funds and institutions. From 1986 to 2001 Mr. Talarico was a division executive with JPMorgan Chase Bank, N.A., servicing equity and fixed-income portfolio management, money market trading and custody functions, as well as overseeing compliance. Mr. Talarico has been admitted to practice law in the States of New Jersey and New York.

Committees of the Board of Directors

For the fiscal year ended September 30, 2010, we held seven board meetings, four Audit Committee meetings and two Nominating and Corporate Governance Committee meetings. All directors attended at least 75% of the aggregate number of meetings of the board of directors and of the respective committees on which they served. The Company requires each director to make a diligent effort to attend all board and committee meetings, and encourage directors to attend the annual meeting of stockholders.

Board of Directors Oversight Role in Management.

The board of directors performs its risk oversight function primarily through (1) its two standing committees, which report to the entire board of directors and are comprised solely of Independent Directors and (2) monitoring by the Company s chief compliance officer in accordance with its compliance policies and procedures.

As more fully described below under Audit Committee and Nominating and Corporate Governance Committee, the Audit Committee and the Nominating and Corporate Governance Committee assist the board of directors in fulfilling its risk oversight responsibilities. The Audit Committee s risk oversight responsibilities include overseeing the Company s accounting and financial reporting processes, including the annual audit of the Company s financial statements, the Company s systems of internal controls regarding finance and accounting, and pre-approving the independent accountants engagement to render audit and/or permissible non-audit services; and evaluating the qualifications, performance and independence of the independent accountants. The Nominating and Corporate Governance Committee s risk oversight responsibilities include selecting, researching and nominating directors for election by the Company s stockholders, developing and recommending to the board a set of corporate governance principles and overseeing the evaluation of the board and the Company s management. Both the Audit Committee and the Nominating and Corporate Governance Committee consist solely of Independent Directors.

The board of directors also performs its risk oversight responsibilities with the assistance of the chief compliance officer. The Company s chief compliance officer prepares a written report annually discussing the adequacy and effectiveness of the compliance policies and procedures of the Company and certain of its service providers. The chief compliance officer s report, which is reviewed by the board of directors, addresses at a minimum (1) the operation of the compliance policies and procedures of the Company and certain of its service providers since the last report; (2) any material changes to such policies and procedures since the last report; (3) any recommendations for material changes to such policies and procedures as a result of the chief compliance officer s annual review; and (4) any compliance matter that has occurred since the date of the last report about which the board of directors would reasonably need to know to oversee the Company s compliance activities and risks. In addition, the chief compliance officer meets separately in executive session with the Independent Directors at least once each year.

77

Table of Contents

The Company believes that the board s role in risk oversight is effective and appropriate given the extensive regulation to which it is already subject as a business development company. Specifically, as a business development company, the Company must comply with certain regulatory requirements that control the levels of risk in its business and operations. For example, the Company s ability to incur indebtedness is limited such that its asset coverage must equal at least 200% immediately after each time it incurs issuance, the Company generally must invest at least 70% of its total assets in qualifying assets. In addition, the Company elected to be treated as a RIC under the Code. As a RIC the Company must, among other things, meet certain income source and asset diversification requirements.

The Company believes that the extent of the board s and its committees roles in risk oversight complements the board s leadership structure. Because they are comprised solely of Independent Directors, the Audit Committee and the Nominating and Corporate Governance Committee are able to exercise their oversight responsibilities without any conflict of interest that might discourage critical questioning and review. Through regular executive session meetings with the Company s independent auditors, chief compliance officer and chief executive officer, the Independent Directors have similarly established direct communication and oversight channels that the board believes foster open communication and early detection of issues of concern.

The Company believes that board s role in risk oversight must be evaluated on a case by case basis and that the current configuration and allocation of responsibilities among the Board and its committees with respect to the oversight of risk is appropriate. However, the board of directors and its committees continually re-examine the manner in which they administers their respective risk oversight functions, including through formal annual assessments of ensure that they meet the Company s needs.

Audit Committee

The members of the Audit Committee are Messrs. Bernstein, Brozost, Flug and Katz, each of whom is independent for purposes of the 1940 Act and the NASDAQ corporate governance rules. Messers. Flug and Katz serve as Co-Chairman of the Audit Committee. The Audit Committee operates pursuant to an Audit Committee Charter approved by the board of directors. The charter sets forth the responsibilities of the Audit Committee, which include selecting or retaining each year an independent registered public accounting firm (the auditors) to audit the accounts and records of the Company; reviewing and discussing with management and the auditors the annual audited financial statements of the Company, including disclosures made in management is discussion and analysis of financial condition and results of operations, and recommending to the board of directors whether the audited financial statements should be included in the Company is annual report on Form 10-K; reviewing and discussing with management and the auditors the Company is quarterly financial statements prior to the fillings of its quarterly reports on Form 10-Q; pre-approving the auditors in engagement to render audit and/or permissible non-audit services; and evaluating the qualifications, performance and independence of the auditors. The Audit Committee is also responsible for aiding our board of directors in fair value pricing of debt and equity securities. The board of directors and Audit Committee use the services of nationally recognized independent valuation firms to help them determine the fair value of certain securities. The Company is board of directors has determined that each of Messers. Flug and Katz is an audit committee financial expert as that term is defined under Item 407 of Regulation S-K under the Exchange Act. The Audit Committee Charter is available on the Company is website www.pennantpark.com.

Nominating and Corporate Governance Committee

The members of the Nominating and Corporate Governance Committee are Messrs. Bernstein, Brozost, Flug and Katz, each of whom is independent for purposes of the 1940 Act and the NASDAQ corporate governance rules. Messrs. Bernstein and Brozost serve as co-chairmen of the Nominating and Corporate Governance Committee. The Nominating and Corporate Governance Committee is responsible for selecting, researching and nominating directors for election by our stockholders, selecting nominees to fill vacancies on the board or a committee of the board, developing and recommending to the board a set of corporate governance principles and overseeing the evaluation of the board and our management. The Nominating and Corporate

78

Governance Committee has adopted a written Nominating and Corporate Governance Committee Charter that is available on the Company s website www.pennantpark.com.

The Nominating and Corporate Governance Committee will consider stockholder recommendations for possible nominees for election as directors when such recommendations are submitted in accordance with the Company's bylaws, the Nominating and Corporate Governance Committee Charter and any applicable law, rule or regulation regarding director nominations. Nominations should be sent to Thomas Friedmann, Secretary, c/o PennantPark Investment Corporation, 590 Madison Avenue, 15th Floor, New York, New York 10022. When submitting a nomination to the Company for consideration, a stockholder must provide all information that would be required under applicable SEC rules to be disclosed in connection with election of a director, including the following minimum information for each director nominee: full name, age and address; principal occupation during the past five years; directorships on publicly held companies and investment companies during the past five years; number of shares of our common stock owned, if any; and a written consent of the individual to stand for election if nominated by the board of directors and to serve if elected by the stockholders.

Criteria considered by the Nominating and Corporate Governance Committee in evaluating the qualifications of individuals for election as members of the board of directors include compliance with the independence and other applicable requirements of the NASDAQ corporate governance rules and the 1940 Act, and all other applicable laws, rules, regulations and listing standards; the criteria, policies and principles set forth in the Nominating and Corporate Governance Committee Charter; and the ability to contribute to the effective management of the Company, taking into account the needs of the Company and such factors as the individual s experience, perspective, skills and knowledge of the industry in which the Company operates. The Nominating and Corporate Governance Committee has not adopted a formal policy with regard to the consideration of diversity in identifying individuals for election as members of the board of directors, but the Committee will consider such factors as it may deem are in the best interests of the Company and its stockholders. Those factors may include a person s differences of viewpoint, professional experience, education and skills, as well as his or her race, gender and national origin. In addition, as part of the board of directors and whether the board maintains satisfactory policies regarding membership selection.

Compensation Committee

We do not have a compensation committee because our executive officers do not receive compensation from us.

Compensation of Directors

The following table shows information regarding the compensation paid by us to our directors for the fiscal year ended September 30, 2010. No compensation is paid directly by us to any interested director or executive officer of the Company.

			Pension or		
	Ag	gregate	retirement		
	comj	pensation	benefits accrued as		al paid to
Name	from th	ne Company	part of our expense ⁽¹⁾	direc	tor / officer
Independent Directors					
Adam K. Bernstein	\$	98,750	None	\$	98,750
Marshall Brozost	\$	98,750	None	\$	98,750
Jeffrey Flug	\$	106,250	None	\$	106,250
Samuel L. Katz	\$	100,000	None	\$	100,000
Interested Director					
Arthur H. Penn		None	None		None
Executive Officer					
Aviv Efrat ⁽²⁾		None	None		None

- (1) We do not have a profit sharing or retirement plan, and directors do not receive any pension or retirement benefits from us.
- (2) Mr. Efrat is an employee of PennantPark Investment Administration, LLC.

Table of Contents 192

79

Table of Contents

Each Independent Director receives an annual payment of \$90,000 for services performed on behalf of the Company as a director. The Independent Directors also receive \$2,500 plus reimbursement of reasonable out-of-pocket expenses incurred in connection with attending each board meeting and receive \$1,000 plus reimbursement of reasonable out-of-pocket expenses incurred in connection with attending each committee meeting (unless combined with a board meeting). In addition, each Co-Chairman of the Audit Committee receives an annual fee of \$12,500 and each Co-Chairman of any other committee receives an annual fee of \$2,500 for his additional services in these capacities. Also, we have purchased directors and officers liability insurance on behalf of our directors and officers. Independent Directors have the option to receive their directors fees paid in shares of our common stock issued at a price per share equal to the greater of net asset value or the market price at the time of payment. No compensation is expected to be paid to directors who are interested persons.

80

CONTROL PERSONS AND PRINCIPAL STOCKHOLDERS

As of the December 3, 2010, to our knowledge, no person would be deemed to control us, as such term is defined in the 1940 Act.

Our directors consist of an interested director and independent directors. An interested director is an interested person of the Company, as defined in the 1940 Act, and independent directors are all other directors (the Independent Directors).

The following table sets forth, as of December 3, 2010, certain ownership information with respect to our common stock for those persons who directly or indirectly own, control or hold with the power to vote, 5 percent or more of our outstanding common stock and all officers and directors, as a group.

			Percentage of
		Shares	Common
	Type of		Stock
Name and address ⁽¹⁾	ownership ⁽⁴⁾	owned	Outstanding
Independent directors			
Adam K. Bernstein ⁽²⁾	Record/Beneficial	86,258	*
Marshall Brozost	Record/Beneficial	10,024	*
Jeffrey Flug	Record/Beneficial	100,241	*
Samuel L. Katz	Record/Beneficial	113,163	*
Interested director			
Arthur H. Penn ⁽³⁾	Record/Beneficial	479,031	1.3%
Executive officer			
Aviv Efrat	Record/Beneficial	39,274	*
All directors and executive officer as a group (6 persons)	Record/Beneficial	827,991	2.3%

- (1) The address for each officer and director is c/o PennantPark Investment Corporation, 590 Madison Avenue, 15th Floor, New York, New York 10022
- (2) Mr. Bernstein is the President of JAM Investments, LLC and may therefore be deemed to own beneficially the 68,236 shares held by JAM Investments, LLC
- (3) Mr. Penn is the Managing Member of PennantPark Investment Advisers, LLC, and may therefore be deemed to own beneficially the 295,631 shares held by PennantPark Investment Advisers, LLC.
- (4) Sole Voting Power.
- * Less than 1 percent.

81

Dollar Range of Securities Beneficially Owned by Directors, Officers and Portfolio Managers

The following table sets forth the dollar range of our common stock beneficially owned by each of our directors, officers and portfolio managers as of December 3, 2010. Information as to the beneficial ownerships is based on information furnished to the Company by such persons. We are not part of a family of investment companies, as that term is defined in the 1940 Act.

	Dollar Range of Common Stock
Directors of the Company	of the Company ⁽¹⁾
Independent Directors	
Adam K. Bernstein	Over \$1,000,000 ⁽²⁾
Marshall Brozost	\$100,001-\$ 500,000
Jeffrey Flug	Over \$1,000,000
Samuel L. Katz	Over \$1,000,000
Interested Director	
Arthur H. Penn	Over \$1,000,000 ⁽³⁾
Executive officer who is not a director	
Aviv Efrat	\$100,001-\$ 500,000
Portfolio managers	
Jose A. Briones	\$100,001-\$ 500,000
Salvatore Giannetti III	\$100,001-\$ 500,000
P. Whitridge Williams, Jr.	\$500,001-\$ 1,000,000

⁽¹⁾ Dollar ranges are as follows: None; \$1 \$10,000; \$10,001 \$50,000; \$50,001 \$100,000; \$100,001 \$500,000; \$500,001 \$1,000,000 or over \$1,000,000.

⁽²⁾ Also reflects holdings of JAM Investments, LLC.

⁽³⁾ Also reflects holdings of PennantPark Investment Advisers, LLC.

CERTAIN RELATIONSHIPS AND TRANSACTIONS

Investment Management Agreement

PennantPark Investment has entered into the Investment Management Agreement with the Investment Adviser under which the Investment Adviser, subject to the overall supervision of PennantPark Investment s board of directors, manages the day-to-day operations of and provides investment advisory services to, PennantPark Investment, through the Investment Adviser, manages day-to-day operations of and provides investment advisory services to SBIC LP under its investment management agreement. The SBIC LP investment management agreement does not affect the management or incentive fees that we pay to the Investment Adviser on a consolidated basis. Under the terms of our Investment Management Agreement, PennantPark Investment Advisers:

determines the composition of our portfolio, the nature and timing of the changes to our portfolio and the manner of implementing such changes;

identifies, evaluates and negotiates the structure of the investments we make (including performing due diligence on our prospective portfolio companies); and

closes and monitors the investments we make.

PennantPark Investment Advisers services under our Investment Management Agreement are not exclusive, and it is free to furnish similar services, without the prior approval of our stockholders or our board of directors, to other entities so long as its services to us are not impaired. Our board of directors would monitor any potential conflicts that may arise upon such a development. For providing these services, the Investment Adviser receives a fee from PennantPark Investment, consisting of two components a base management fee and an incentive fee (collectively, Management Fees).

Investment Advisory Fees

The base management fee is calculated at an annual rate of 2.00% of our gross assets (net of U.S. Treasury Bills and/or temporary draws on the credit facility or average adjusted gross assets, if any). Although the base management fee is 2.00% of our average adjusted gross assets, the Investment Adviser waived a portion of the base management fee such that the base management fee equaled 1.50% from the consummation of the initial public offering through September 30, 2007 and 1.75% from October 1, 2007 through March 31, 2008. Our base management fee has been 2.00% since March 31, 2008 and is payable in arrears. The base management fee is calculated based on the average value of our average adjusted gross assets at the end of the two most recently completed calendar quarters, and appropriately adjusted for any share issuances or repurchases during the current calendar quarter. Base investment advisory fees for any partial month or quarter are appropriately prorated. For the fiscal years ended September 30, 2010, 2009 and 2008, the Investment Adviser earned base management fees, after fee waivers, if any, of \$11.6 million, \$7.7 million and \$6.7 million, respectively.

The incentive fee has two parts, as follows:

One part is calculated and payable quarterly in arrears based on our Pre-Incentive Fee Net Investment Income for the immediately preceding calendar quarter. For this purpose, Pre-Incentive Fee Net Investment Income means interest income, distribution income and any other income (including any other fees (other than fees for providing managerial assistance), such as commitment, origination, structuring, diligence and consulting fees or other fees that we receive from portfolio companies) accrued during the calendar quarter, minus our operating expenses for the quarter (including the base management fee, expenses payable under our Administration Agreement, and any interest expense and distributions paid on any issued and outstanding preferred stock, but excluding the incentive fee). Pre-Incentive Fee Net Investment Income includes, in the case of investments with a deferred interest feature (such as original issue discount, debt instruments with pay in kind interest and zero coupon securities), accrued income that we have not yet received in cash. Pre-Incentive Fee Net Investment Income does not include any realized capital gains, realized capital losses or unrealized capital

appreciation or depreciation. Pre-Incentive Fee Net Investment Income, expressed as a rate of return on the value of our net assets at the end of the immediately preceding calendar quarter, will be compared to a hurdle of 1.75% per quarter (7.00% annualized). We have agreed to pay PennantPark Investment Advisers an incentive fee with respect to our Pre-Incentive Fee Net Investment Income in each calendar quarter as follows: (1) no incentive fee in any calendar quarter in which PennantPark Investment s Pre-Incentive Fee Net Income does not exceed the hurdle rate of 1.75%, (2) 100% of our Pre-Incentive Fee Net Investment Income with respect to that portion of such Pre-Incentive Fee Net Investment Income, if any, that exceeds the hurdle but is less than 2.1875% in any calendar quarter (8.75% annualized). We refer to this portion of our Pre-Incentive Fee Net Investment Income (which exceeds the hurdle but is less than 2.1875%) as the catch-up. The catch-up is meant to provide our Investment Adviser with 20% of our Pre-Incentive Fee Net Investment Income as if a hurdle did not apply if this net investment income exceeds 2.1875% in any calendar quarter, and (3) 20% of the amount of our Pre-Incentive Fee Net Investment Income, if any, that exceeds 2.1875% in any calendar quarter (8.75% annualized) is payable to our Investment Adviser (once the hurdle is reached and the catch-up is achieved, 20% of all Pre-Incentive Fee Investment Income thereafter is allocated to our Investment Adviser). These calculations are appropriately prorated for any period of less than three months and adjusted for any share issuances or repurchases during the current quarter.

The following is a graphical representation of calculation of quarterly incentive fee based on Net Investment Income

Pre-incentive fee net investment income

(expressed as a percentage of the value of net assets)

Percentage of pre-incentive fee net investment income

allocated to income-related portion of incentive fee

The second part of the incentive fee is determined and payable in arrears as of the end of each calendar year (or upon termination of the investment advisory and management agreement, as of the termination date), commencing on December 31, 2007 and equals 20.0% of our realized capital gains, if any, on a cumulative basis from inception through the end of each calendar year, computed net of all realized capital losses and unrealized capital depreciation on a cumulative basis, less the aggregate amount of any previously paid capital gain incentive fees. For the fiscal years ended September 30, 2010, 2009 and 2008, the Investment Adviser earned \$8.0 million, \$5.7 million and \$3.8 million, respectively, in incentive fees.

Examples of Quarterly Incentive Fee Calculation

Example 1: Income Related Portion of Incentive Fee (*):

Alternative 1

Assumptions

Investment income (including interest, distributions, fees, etc.) = 1.25%

Hurdle(1) = 1.75%

Base management fee(2) = 0.50%

Other expenses (legal, accounting, custodian, transfer agent, etc.)(3) = 0.20%

Pre-Incentive Fee Net Investment Income

(investment income (base management fee + other expenses)) = 0.55%

Pre-incentive net investment income does not exceed hurdle; therefore there is no incentive fee.

84

Alternative 2

Assumptions

Investment income (including interest, distributions, fees, etc.) = 2.70%

Hurdle(1) = 1.75%

Base management fee(2) = 0.50%

Other expenses (legal, accounting, custodian, transfer agent, etc.)(3) = 0.20%

Pre-Incentive Fee Net Investment Income

(investment income (base management fee + other expenses)) = 2.00%

```
Incentive fee = 20\% \text{ x Pre-Incentive Fee Net Investment Income, subject to}  catch-up = 2.00\%  1.75% = 0.25\% = 100\% \text{ x } 0.25\% = 0.25\%
```

Alternative 3

Assumptions

Investment income (including interest, distributions, fees, etc.) = 3.00%

Hurdle(1) = 1.75%

Base management fee(2) = 0.50%

Other expenses (legal, accounting, custodian, transfer agent, etc.)(3) = 0.20%

Pre-Incentive Fee Net Investment Income

(investment income (base management fee + other expenses)) = 2.30%

```
Incentive fee  = 20\% \text{ x Pre-Incentive Fee Net Investment Income, subject to catch-up}  Incentive fee  = 100\% \text{ x catch-up} + (20\% \text{ x (Pre-Incentive Fee Net Investment Income} \quad 2.1875\%))   = 2.1875\% \quad 1.75\%   = 0.4375\%   = (100\% \text{ x } 0.4375\%) + (20\% \text{ x } (2.30\% \quad 2.1875\%))   = 0.4375\% + (20\% \text{ x } 0.1125\%)   = 0.4375\% + 0.0225\%   = 0.46\%
```

85

Example 2: Capital Gains Portion of Incentive Fee:

Assumptions

Year 1 = no net realized capital gains or losses

Year 2 = 6% net realized capital gains and 1% realized capital losses and unrealized capital depreciation capital gain incentive fee = 20% x (realized capital gains for year computed net of all realized capital losses and unrealized capital depreciation at year end)

Year 1 incentive fee $=20\% \times (0)$

=0

= no incentive fee

Year 2 incentive fee $= 20\% \times (6\% \quad 1\%)$

 $= 20\% \times 5\%$

= 1%

- (*) The hypothetical amount of Pre-Incentive Fee Net Investment Income shown is based on a percentage of total net assets.
- (1) Represents 7.0% annualized hurdle.
- (2) Represents 2.0% annualized base management fee. Although the management fee is 2.00% of our average adjusted gross assets, the Investment Adviser agreed to waive a portion of the base management fee such that the base management fee equaled 1.50% from the consummation of the initial public offering through September 30, 2007, 1.75% from October 1, 2007 through March 31, 2008, and 2.00% thereafter.
- Excludes organizational and offering expenses.

Duration and Termination

The Investment Management Agreement was re-approved by our board of directors, including a majority of our directors who are not interested persons of PennantPark Investment, in February 2010. Unless terminated earlier as described below, our Investment Management Agreement will continue in effect for a period of one year through February 2011. It will remain in effect if approved annually by our board of directors, or by the affirmative vote of the holders of a majority of our outstanding voting securities, including, in either case, approval by a majority of our directors who are not interested persons. The Investment Management Agreement will automatically terminate in the event of its assignment. The Investment Management Agreement may be terminated by either party without penalty upon not more than 60 days written notice to the other. See Risk Factors-Risks relating to our business and structure We are dependent upon PennantPark Investment Advisers key personnel for our future success, and if we are unable to hire and retain qualified personnel or if we lose any member of our management team, our ability to achieve our investment objectives could be significantly harmed for more information.

Organization of the Investment Adviser

PennantPark Investment Advisers is a registered investment adviser under the Advisers Act of 1940. The principal executive office of PennantPark Investment Advisers is located at 590 Madison Avenue, 15th Floor, New York, NY 10022.

Administration Agreement

Pursuant to the Administration Agreement, the Administrator furnishes us with office facilities, equipment and clerical, bookkeeping and record keeping services at such facilities. Under our Administration Agreement, the Administrator performs, or oversees the performance of, our required administrative services, which include, among other things, being responsible for the financial records which we are required to maintain and preparing reports to our stockholders and reports filed with the SEC. In addition, the Administrator assists us in determining

Table of Contents 200

86

and publishing our net asset value, oversees the preparation and filing of our tax returns and the printing and dissemination of reports to our stockholders, and generally oversees the payment of our expenses and the performance of administrative and professional services rendered to us by others. PennantPark Investment, through the Administrator, provides similar services to SBIC LP under its administration agreement. Payments under our Administration Agreement are equal to an amount based upon our allocable portion of the Administrator's overhead in performing its obligations under our Administration Agreement, including rent and our allocable portion of the cost of compensation and related expenses of our Chief Compliance Officer and Chief Financial Officer and their respective staffs. Under our Administration Agreement, the Administrator offers, on our behalf, managerial assistance to those portfolio companies to which we are required to offer such assistance. To the extent that our Administrator outsources any of its functions, we will pay the fees associated with such functions on a direct basis without profit to the Administrator. For the fiscal years ended September 30, 2010, 2009 and 2008, the Investment Adviser and Administrator were reimbursed \$2.1 million, \$1.7 million and \$2.0 million, respectively, from PennantPark Investment, including expenses it incurred on behalf of the Administrator for the services described above.

PennantPark Investment entered into an administration agreement with its controlled affiliate, SuttonPark Holdings, Inc. and its subsidiaries (SPH). Under the administration agreement with SPH, or the SPH Administration Agreement, PennantPark Investment through the Administrator furnishes SPH with office facilities, equipment and clerical, bookkeeping and record keeping services at such facilities. Additionally, the Administrator performs, or oversees the performance of, SPH is required administrative services, which include, among other things, maintaining financial records, preparing financial reports and filing tax returns. Payments under the SPH Administration Agreement are equal to an amount based upon SPH is allocable portion of the Administrator is overhead in performing its obligations under the SPH Administration Agreement, including rent and allocable portion of the cost of compensation and related expenses of our Chief Financial Officer and respective staff. For the fiscal year ended September 30, 2010, PennantPark Investment was reimbursed \$0.1 million, from SPH expenses it incurred on behalf of the Administrator for the services described above.

Duration and Termination

The Administration Agreement was re-approved by our board of directors, including a majority of our directors who are not interested persons of PennantPark Investment, in February 2010. Unless terminated earlier as described below, our Administration Agreement will continue in effect for a period of one year through February 2011. It will remain in effect if approved annually by our board of directors, or by the affirmative vote of the holders of a majority of our outstanding voting securities, including, in either case, approval by a majority of our directors who are not interested persons. The Administration Agreement will automatically terminate in the event of its assignment. The Administration Agreement may be terminated by either party without penalty upon not more than 60 days written notice to the other.

Indemnification

Our Investment Management Agreement and Administration Agreement provide that, absent willful misfeasance, bad faith or gross negligence in the performance of their duties or by reason of the reckless disregard of their duties and obligations, PennantPark Investment Advisers and PennantPark Investment Administration and their officers, manager, partners, agents, employees, controlling persons, members and any other person or entity affiliated with them are entitled to indemnification from PennantPark Investment for any damages, liabilities, costs and expenses (including reasonable attorneys fees and amounts reasonably paid in settlement) arising from the rendering of PennantPark Investment Advisers and PennantPark Investment Administration is services under our Investment Management Agreement or Administration Agreement or otherwise as Investment Adviser or Administrator for PennantPark Investment.

87

Table of Contents

License Agreement

We have entered into the License Agreement with PennantPark Investment Advisers pursuant to which PennantPark Investment Advisers has granted us a royalty-free, non-exclusive license to use the name PennantPark. Under this agreement, we have a right to use the PennantPark name, for so long as PennantPark Investment Advisers or one of its affiliates remains our Investment Adviser. Other than with respect to this limited license, we have no legal right to the PennantPark name.

Registration Rights Agreement

On April 16, 2007, we sold 320,000 shares of common stock to our directors and officers, the Investment Adviser and the managers of the Investment Adviser at a price of \$15.00 per share in a private placement. We received the full proceeds of this private placement, and no underwriting discounts or commissions were paid in respect of these shares. Under a registration rights agreement signed at the time of such private placement, the holders of these shares received registration rights that entitle them to make up to two demands on us to register their shares under the Securities Act. In addition, these stockholders have certain piggy-back registration rights that entitle them to include their shares in certain registration statements that we may file. We will bear the expenses incurred in connection with the filing of any such registration statements.

88

DETERMINATION OF NET ASSET VALUE

The net asset value per share of our outstanding shares of common stock is determined quarterly by dividing the value of total assets minus liabilities by the total number of shares outstanding.

As a business development company, we generally invest in illiquid securities including debt and equity investments of middle-market companies. All of our investments are recorded using broker/dealers quotes or using fair value as determined in good faith by our board of directors in consultation with our independent third party valuation firms. Our board of directors generally uses market quotations to assess the value of our investments for which market quotations are readily available. We obtain these market values from an independent pricing service or at the bid prices, if available, obtained from at least two broker/dealers, or by a principal market maker or a primary market dealer. If the board of directors has a bona fide reason to believe any such market quote does not reflect the fair value of an investment, it may independently value such investments by using the valuation procedure that it uses with respect to assets for which market quotations are not readily available. Debt and equity investments that are not publicly traded or whose market prices are not readily available are valued at fair value as determined in good faith by or under the direction of our board of directors. Such determination of fair values involves subjective judgments and estimates. Investments, of sufficient credit quality, purchased within 60 days of maturity are valued at cost plus accreted discount, or minus amortized premium, which approximates value. With respect to unquoted securities, our board of directors, in consultation with independent third party valuation firms, values each investment considering, among other measures, discounted cash flow models, comparisons of financial ratios of peer companies that are public and other factors.

When an external event such as a purchase transaction, public offering or subsequent equity sale occurs in connection with one of our portfolio companies, our board of directors uses the pricing indicated by the external event to corroborate and/or assist us in our valuation of our investment in such portfolio company. Because there are not always readily available markets for most of the investments in our portfolio, we value certain of our portfolio investments at fair value as determined in good faith by our board of directors using a documented valuation policy and a consistently applied valuation process. Due to the inherent uncertainty of determining the fair value of investments that do not have a readily available market value, the fair value of our investments may differ significantly from the values that would have been used had a readily available market value existed for such investments, and the differences could be material.

With respect to investments for which market quotations are not readily available, or for which market quotations are deemed not reflective of the fair value, our board of directors undertakes a multi-step valuation process each quarter, as described below:

- (1) Our quarterly valuation process begins with each portfolio company or investment being initially valued by the investment professionals of the Investment Adviser responsible for the portfolio investment;
- (2) Preliminary valuation conclusions are then documented and discussed with the management of our Investment Adviser;
- (3) Our board of directors also engages independent valuation firms to conduct independent appraisals of our investments for which market quotations are not readily available or are readily available but deemed not reflective of the fair value of the investment. The independent valuation firms review preliminary management s valuations in light of their own independent assessment and also in light of any market quotations obtained from an independent pricing service, broker, dealer or market maker;
- (4) The audit committee of our board of directors reviews the preliminary valuations of the Investment Adviser and that of the independent valuation firms and responds and supplements the valuation recommendations of the independent valuation firms to reflect any comments; and
- (5) The board of directors discusses these valuations and determines the fair value of each investment in our portfolio in good faith based on the input of our Investment Adviser, the respective independent valuation firms and the audit committee.

Table of Contents

Our investments are generally structured as debt and equity investments in the form of senior secured loans, mezzanine debt and equity co-investments. The transaction price, excluding transaction costs, is typically the best estimate of fair value at inception. When evidence supports a subsequent change to the carrying value from the original transaction price, adjustments are made to reflect the expected exit values. Ongoing reviews by our Investment Adviser and independent valuation firms are based on an assessment of each underlying investment, incorporating valuations that consider the evaluation of financing and sale transactions with third parties, expected cash flows and market-based information, including comparable transactions, and performance multiples, among other factors. See Risk Factors Risks Related to Our Investments for more information.

Determinations In Connection With Offerings

In connection with each offering of shares of our common stock, our board of directors or a committee thereof will be required to make the determination that we are not selling shares of our common stock at a price below net asset value of our common stock at the time at which the sale is made unless we receive the consent of the majority of our common stockholders to do so, and the board of directors decides that such an offering is in the best interests of our common stockholders. Our board of directors will consider the following factors, among others, in making such determination:

the net asset value of our common stock disclosed in the most recent periodic report that we filed with the SEC;

our management s assessment of whether any change in the net asset value of our common stock has occurred (including through the realization of gains on the sale of our portfolio securities) during the period beginning on the date of the most recent public filing with the SEC that discloses the net asset value of our common stock and ending two days prior to the date of the sale of our common stock; and

the magnitude of the difference between the offering price of the shares of our common stock in the proposed offering and management s assessment of any change in the net asset value of our common stock during the period discussed above.

Importantly, this determination will not necessarily require that we calculate the net asset value of our common stock in connection with each offering of shares of our common stock, but instead it will involve the determination by our board of directors or a committee thereof that we are not selling shares of our common stock at a price below the then current net asset value of our common stock at the time at which the sale is made or otherwise in violation of the 1940 Act. However, if we receive the consent of a majority of our common stockholders to issue shares of our common stock at a price below our then current NAV (stockholders have provided such consent on February 2, 2010 for a 12-month period), and our board of directors decides that such an offering is in the best interest of our common stockholders and we may undertake such an offering. See Sales Of Common Stock Below Net Asset Value for more information.

To the extent that the above procedures result in even a remote possibility that we may (i) in the absence of stockholder approval issue shares of our common stock at a price below the then current net asset value of our common stock at the time at which the sale is made or (ii) trigger our undertaking to suspend the offering of shares of our common stock pursuant to this prospectus if the net asset value fluctuates by certain amounts in certain circumstances until the prospectus is amended, the board of directors or a committee thereof will elect, in the case of clause (i) above, either to postpone the offering until such time that there is no longer the possibility of the occurrence of such event or to undertake to determine net asset value within two days prior to any such sale to ensure that such sale will not be below our then current net asset value, and, in the case of clause (ii) above, to comply with such undertaking or to undertake to determine net asset value to ensure that such undertaking has not been triggered.

We may, however, subject to the requirements of the 1940 Act, issue rights to acquire our common stock at a price below the current net asset value of the common stock if our board of directors determines that such sale

90

Table of Contents

is in our best interests and the best interests of our common stockholders. In any such case, the price at which our securities are to be issued and sold may not be less than a price, that in the determination of our board of directors, closely approximates the market value of such securities. We will not offer transferable subscription rights to our stockholders at a price equivalent to less than the then current net asset value per share of common stock, excluding underwriting commissions, unless we first file a post-effective amendment that is declared effective by the SEC with respect to such issuance and the common stock to be purchased in connection with the rights represents no more than one-third of our outstanding common stock at the time such rights are issued. In addition, we note that for us to file a post-effective amendment to this registration statement on Form N-2, we must then be qualified to register our securities on Form S-3. If we raise additional funds by issuing more common stock or warrants or senior securities convertible into, or exchangeable for, our common stock, the percentage ownership of our common stockholders at that time would decrease, and our common stockholders may experience dilution.

These processes and procedures are part of our compliance policies and procedures. Records will be made contemporaneously with all determinations of the board of directors described in this section, and we will maintain these records with other records that we are required to maintain under the 1940 Act.

91

DIVIDEND REINVESTMENT PLAN

We have adopted a dividend reinvestment plan that provides for reinvestment of our dividends and other distributions on behalf of our stockholders, unless a stockholder elects to receive cash as provided below. As a result, if our board of directors authorizes, and we declare, a cash dividend or other distribution, then our stockholders who have not opted out of our dividend reinvestment plan will have their cash distribution automatically reinvested in additional shares of our common stock, rather than receiving the cash distribution.

No action is required on the part of registered stockholders to have their cash dividend or other distribution reinvested in shares of our common stock. A registered stockholder may elect to receive an entire distribution in cash by notifying American Stock Transfer and Trust Company, the plan administrator and our transfer agent and registrar, in writing so that such notice is received by the plan administrator no later than the record date for distributions to stockholders. The plan administrator will set up an account for shares acquired through the plan for each stockholder who has not elected to receive dividends or other distributions in cash and hold such shares in non-certificated form. Upon request by a stockholder participating in the plan, received in writing not less than 10 days prior to the record date, the plan administrator will, instead of crediting shares to the participant s account, issue a certificate registered in the participant s name for the number of whole shares of our common stock and a check for any fractional share.

Those stockholders whose shares are held by a broker or other financial intermediary may receive dividends and other distributions in cash by notifying their broker or other financial intermediary of their election.

We intend to use primarily newly issued shares to implement the plan, whether our shares are trading at a premium or at a discount to net asset value. However, we reserve the right to purchase shares in the open market in connection with our implementation of the plan. The number of shares to be issued to a stockholder is determined by dividing the total dollar amount of the distribution payable to such stockholder by the market price per share of our common stock at the close of regular trading on NASDAQ Global Select Market on the valuation date for such distribution. Market price per share on that date will be the closing price for such shares on NASDAQ Global Select Market or, if no sale is reported for such day, at the average of their reported bid and asked prices. The number of shares of our common stock to be outstanding after giving effect to payment of the dividend or other distribution cannot be established until the value per share at which additional shares will be issued has been determined and elections of our stockholders have been tabulated.

Except as described below, the plan administrator s fees will be paid by us. If a participant elects by written notice to the plan administrator to have the plan administrator sell part or all of the shares held by the plan administrator in the participant s account and remit the proceeds to the participant, the plan administrator is authorized to deduct a \$15.00 transaction fee plus a \$0.10 per share brokerage commissions from the proceeds. Additionally, there are brokerage commissions, currently \$0.03 per share, incurred in connection with open market purchases.

Stockholders who receive dividends and other distributions in the form of stock are subject to the same federal, state and local tax consequences as are stockholders who elect to receive their distributions in cash. A stockholder s basis for determining gain or loss upon the sale of stock received in a dividend or other distribution from us will be equal to the total dollar amount of the distribution payable to the stockholder. Any stock received in a dividend or other distribution will have a new holding period for tax purposes commencing on the day following the day on which the shares are credited to the U.S. stockholder s account.

Participants may terminate their accounts under the plan by notifying the plan administrator via its website at <u>www.amstock.com</u>, by filling out the transaction request form located at bottom of their statement and sending it to the plan administrator.

The plan may be terminated by us upon notice in writing mailed to each participant at least 30 days prior to any record date for the payment of any dividend by us. All correspondence concerning the plan should be directed to the plan administrator by mail at American Stock Transfer and Trust Company, P.O. Box 922, Wall Street Station, New York, New York 10269, or by the plan administrator s Interactive Voice Response System at 1-888-777-0324.

92

DESCRIPTION OF OUR CAPITAL STOCK

The following description is based on relevant portions of the Maryland General Corporation Law and on our charter and bylaws. This summary is not necessarily complete, and we refer you to the Maryland General Corporation Law and our charter and bylaws for a more detailed description of the provisions summarized below.

Capital Stock

On September 30, 2010 our authorized capital stock consisted of 100,000,000 shares of stock, par value \$0.001 per share, all of which is classified as common stock. Our common stock is quoted on NASDAQ Global Select Market under the ticker symbol PNNT. There are no outstanding options or warrants to purchase our stock. No stock has been authorized for issuance under any equity compensation plans. Under Maryland law, our stockholders generally are not personally liable for our debts or obligations.

The last reported closing market price of our common stock on January 21, 2011 was \$12.20 per share. As of January 21, 2011, we had 17 stockholders of record.

The following are our outstanding classes of securities as of September 30, 2010:

		Amount Held by		
	Amount	Us or for Our	Amount	
Title of Class	Authorized	Account	Outstanding	
Common Stock, par value \$0.001 per share	100,000,000		36,223,950	

Under our charter, our board of directors is authorized to classify and reclassify any unissued shares of stock into other classes or series of stock and authorize the issuance of shares of stock without obtaining stockholder approval. As permitted by the Maryland General Corporation Law, our charter provides that the board of directors, without any action by our stockholders, may amend the charter from time to time to increase or decrease the aggregate number of shares of stock or the number of shares of stock of any class or series that we have authority to issue.

Common stock

All shares of our common stock have equal rights as to earnings, assets, distributions and voting and, when they are issued, will be duly authorized, validly issued, fully paid and nonassessable. Distributions may be paid to the holders of our common stock if, as and when authorized by our board of directors and declared by us out of funds legally available. Shares of our common stock have no preemptive, exchange, conversion or redemption rights and are freely transferable, except where their transfer is restricted by federal and state securities laws or by contract. In the event of a liquidation, dissolution or winding up of PennantPark Investment, each share of our common stock would be entitled to share ratably in all of our assets that are legally available for distribution after we pay all debts and other liabilities and subject to any preferential rights of holders of our preferred stock, if any preferred stock is outstanding at such time. Each share of our common stock is entitled to one vote on all matters submitted to a vote of stockholders, including the election of directors. Except as provided with respect to any other class or series of stock, the holders of our common stock will possess exclusive voting power. There is no cumulative voting in the election of directors, which means that holders of a majority of the outstanding shares of common stock can elect all of our directors, and holders of less than a majority of such shares will be unable to elect any director.

Limitation on Liability of Directors and Officers; Indemnification and Advance of Expenses

Maryland law permits a Maryland corporation to include in its charter a provision limiting the liability of its directors and officers to the corporation and its stockholders for money damages except for liability resulting from (a) actual receipt of an improper benefit or profit in money, property or services or (b) active and deliberate

Table of Contents

dishonesty established by a final judgment as being material to the cause of action. Our charter contains such a provision which eliminates directors and officers liability to the maximum extent permitted by Maryland law, subject to the requirements of the 1940 Act.

Our charter authorizes us, to the maximum extent permitted by Maryland law and subject to the requirements of the 1940 Act, to obligate us to indemnify any present or former director or officer or any individual who, while a director or officer and at our request, serves or has served another corporation, real estate investment trust, partnership, joint venture, trust, employee benefit plan, limited liability company or other enterprise as a director, officer, partner or trustee, from and against any claim or liability to which that person may become subject or which that person may incur by reason of his or her service in any such capacity and to pay or reimburse their reasonable expenses in advance of final disposition of a proceeding.

Our bylaws obligate us, to the maximum extent permitted by Maryland law and subject to the requirements of the 1940 Act, to indemnify any present or former director or officer or any individual who, while a director or officer and at our request, serves or has served another corporation, real estate investment trust, partnership, joint venture, trust, employee benefit plan, limited liability company or other enterprise as a director, officer, partner or trustee and who is made, or threatened to be made, a party to a proceeding by reason of his or her service in any such capacity from and against any claim or liability to which that person may become subject or which that person may incur by reason of his or her service in any such capacity and to pay or reimburse their reasonable expenses in advance of final disposition of a proceeding. The charter and bylaws also permit us to indemnify and advance expenses to any person who served a predecessor of us in any of the capacities described above and any of our employees or agents or any employees or agents of our predecessor. In accordance with the 1940 Act, we will not indemnify any person for any liability to which such person would be subject by reason of such person s willful misfeasance, bad faith, gross negligence or reckless disregard of the duties involved in the conduct of his or her office.

Maryland law requires a corporation (unless its charter provides otherwise, which our charter does not) to indemnify a director or officer who has been successful, on the merits or otherwise, in the defense of any proceeding to which he or she is made, or threatened to be made, a party by reason of his or her service in that capacity. Maryland law permits a corporation to indemnify its present and former directors and officers, among others, against judgments, penalties, fines, settlements and reasonable expenses actually incurred by them in connection with any proceeding to which they may be made, or threatened to be made, a party by reason of their service in those or other capacities unless it is established that (a) the act or omission of the director or officer was material to the matter giving rise to the proceeding and (1) was committed in bad faith or (2) was the result of active and deliberate dishonesty, (b) the director or officer actually received an improper personal benefit in money, property or services or (c) in the case of any criminal proceeding, the director or officer had reasonable cause to believe that the act or omission was unlawful. However, under Maryland law, a Maryland corporation may not indemnify for an adverse judgment in a suit by or in the right of the corporation or for a judgment of liability on the basis that a personal benefit was improperly received unless, in either case, a court orders indemnification, and then only for expenses. In addition, Maryland law permits a corporation to advance reasonable expenses to a director or officer upon the corporation s receipt of (a) a written affirmation by the director or officer of his or her good faith belief that he or she has met the standard of conduct necessary for indemnification by the corporation and (b) a written undertaking by him or her or on his or her behalf to repay the amount paid or reimbursed by the corporation if it is ultimately determined that the standard of conduct was not met.

Provisions of the Maryland General Corporation Law and our Charter and Bylaws

The Maryland General Corporation Law and our charter and bylaws contain provisions that could make it more difficult for a potential acquirer to acquire us by means of a tender offer, proxy contest or otherwise. These provisions are expected to discourage certain coercive takeover practices and inadequate takeover bids and to encourage persons seeking to acquire control of us to negotiate first with our board of directors. We believe that

94

Table of Contents

the benefits of these provisions outweigh the potential disadvantages of discouraging any such acquisition proposals because, among other things, the negotiation of such proposals may improve their terms.

Classified board of directors

Our board of directors is divided into three classes of directors serving staggered three-year terms. The terms of the first, second and third classes will expire in 2011, 2012, and 2013, respectively, and in each case, those directors will serve until their successors are duly elected and qualify. Beginning in 2008, upon expiration of their current terms, directors of each class have been or are elected to serve for three-year terms and until their successors are duly elected and qualify and each year one class of directors will be elected by the stockholders. A classified board may render a change in control of us or removal of our incumbent management more difficult. We believe, however, that the longer time required to elect a majority of a classified board of directors will help to ensure the continuity and stability of our management and policies.

Election of directors

Our charter and bylaws provide that the affirmative vote of the holders of a majority of the outstanding shares of stock entitled to vote in the election of directors will be required to elect a director. Pursuant to the charter, our board of directors may amend the bylaws to alter the vote required to elect directors.

Number of directors; vacancies; removal

Our charter provides that the number of directors will be set only by the board of directors in accordance with our bylaws. Our bylaws provide that a majority of our entire board of directors may at any time increase or decrease the number of directors. However, unless our bylaws are amended, the number of directors may never be less than four nor more than eight. We have elected to be subject to the provision of Subtitle 8 of Title 3 of the Maryland General Corporation Law regarding the filling of vacancies on the board of directors. Accordingly, except as may be provided by the board of directors in setting the terms of any class or series of preferred stock, any and all vacancies on the board of directors may be filled only by the affirmative vote of a majority of the remaining directors in office, even if the remaining directors do not constitute a quorum, and any director elected to fill a vacancy will serve for the remainder of the full term of the directorship in which the vacancy occurred and until a successor is elected and qualifies, subject to any applicable requirements of the 1940 Act.

Our charter provides that a director may be removed only for cause, as defined in our charter, and then only by the affirmative vote of at least two-thirds of the votes entitled to be cast in the election of directors.

Action by stockholders

Under the Maryland General Corporation Law, stockholder action can be taken only at an annual or special meeting of stockholders or by unanimous written consent in lieu of a meeting (unless the charter provides for stockholder action by less than unanimous consent, which our charter does not). These provisions, combined with the requirements of our bylaws regarding the calling of a stockholder-requested special meeting of stockholders discussed below, may have the effect of delaying consideration of a stockholder proposal until the next annual meeting.

Advance notice provisions for stockholder nominations and stockholder proposals

Our bylaws provide that with respect to an annual meeting of stockholders, nominations of persons for election to the board of directors and the proposal of business to be considered by stockholders may be made only (1) pursuant to our notice of the meeting, (2) by the board of directors or (3) by a stockholder who is entitled to vote at the meeting and who has complied with the advance notice procedures of the bylaws. With respect to special meetings of stockholders, only the business specified in our notice of the meeting may be brought before

95

Table of Contents

the meeting. Nominations of persons for election to the board of directors at a special meeting may be made only (1) pursuant to our notice of the meeting, (2) by the board of directors or (3) provided that the board of directors has determined that directors will be elected at the meeting, by a stockholder who is entitled to vote at the meeting and who has complied with the advance notice provisions of the bylaws.

The purpose of requiring stockholders to give us advance notice of nominations and other business is to afford our board of directors a meaningful opportunity to consider the qualifications of the proposed nominees and the advisability of any other proposed business and, to the extent deemed necessary or desirable by our board of directors, to inform stockholders and make recommendations about such qualifications or business, as well as to provide a more orderly procedure for conducting meetings of stockholders. Although our bylaws do not give our board of directors any power to disapprove stockholder nominations for the election of directors or proposals recommending certain action, they may have the effect of precluding a contest for the election of directors or the consideration of stockholder proposals if proper procedures are not followed and of discouraging or deterring a third party from conducting a solicitation of proxies to elect its own slate of directors or to approve its own proposal without regard to whether consideration of such nominees or proposals might be harmful or beneficial to us and our stockholders.

Calling of special meetings of stockholders

Our bylaws provide that special meetings of stockholders may be called by our board of directors and certain of our officers. Additionally, our bylaws provide that, subject to the satisfaction of certain procedural and informational requirements by the stockholders requesting the meeting, a special meeting of stockholders will be called by the secretary of the corporation upon the written request of stockholders entitled to cast not less than a majority of all the votes entitled to be cast at such meeting.

Approval of extraordinary corporate action; amendment of charter and bylaws

Under Maryland law, a Maryland corporation generally cannot dissolve, amend its charter, merge, sell all or substantially all of its assets, engage in a share exchange or engage in similar transactions outside the ordinary course of business, unless approved by the affirmative vote of stockholders entitled to cast at least two-thirds of the votes entitled to be cast on the matter. However, a Maryland corporation may provide in its charter for approval of these matters by a lesser percentage, but not less than a majority of all of the votes entitled to be cast on the matter. Our charter generally provides for approval of charter amendments and extraordinary transactions by the stockholders entitled to cast at least a majority of the votes entitled to be cast on the matter. Our charter also provides that certain charter amendments and any proposal for our conversion, whether by merger or otherwise, from a closed-end company to an open-end company or any proposal for our liquidation or dissolution requires the approval of the stockholders entitled to cast at least 80 percent of the votes entitled to be cast on such matter. However, if such amendment or proposal is approved by at least two-thirds of our continuing directors (in addition to approval by our board of directors), such amendment or proposal may be approved by a majority of the votes entitled to be cast on such a matter. The continuing directors are defined in our charter as our current directors as well as those directors whose nomination for election by the stockholders or whose election by the directors to fill vacancies is approved by a majority of the continuing directors then on the board of directors.

Our charter and bylaws provide that the board of directors will have the exclusive power to adopt, alter or repeal any provision of our bylaws and to make new bylaws.

No appraisal rights

Except with respect to appraisal rights arising in connection with the Maryland Control Share Acquisition Act discussed below, as permitted by the Maryland General Corporation Law, our charter provides that stockholders will not be entitled to exercise appraisal rights.

96

Table of Contents

Control share acquisitions

The Control Share Acquisition Act provides that control shares of a Maryland corporation acquired in a control share acquisition have no voting rights except to the extent approved by a vote of two-thirds of the votes entitled to be cast on the matter. Shares owned by the acquirer, by officers or by directors who are employees of the corporation are excluded from shares entitled to vote on the matter. Control shares are voting shares of stock which, if aggregated with all other shares of stock owned by the acquirer or in respect of which the acquirer is able to exercise or direct the exercise of voting power (except solely by virtue of a revocable proxy), would entitle the acquirer to exercise voting power in electing directors within one of the following ranges of voting power:

one-tenth or more but less than one-third;

one-third or more but less than a majority; or

a majority or more of all voting power.

The requisite stockholder approval must be obtained each time an acquirer crosses one of the thresholds of voting power set forth above. Control shares do not include shares the acquiring person is then entitled to vote as a result of having previously obtained stockholder approval. A control share acquisition means the acquisition of control shares, subject to certain exceptions.

A person who has made or proposes to make a control share acquisition may compel the board of directors of the corporation to call a special meeting of stockholders to be held within 50 days of demand to consider the voting rights of the shares. The right to compel the calling of a special meeting is subject to the satisfaction of certain conditions, including an undertaking to pay the expenses of the meeting. If no request for a meeting is made, the corporation may itself present the question at any stockholders meeting.

If voting rights are not approved at the meeting or if the acquiring person does not deliver an acquiring person statement as required by the statute, then the corporation may repurchase for fair value any or all of the control shares, except those for which voting rights have previously been approved. The right of the corporation to repurchase control shares is subject to certain conditions and limitations, including, as provided in our bylaws, compliance with the 1940 Act. Fair value is determined, without regard to the absence of voting rights for the control shares, as of the date of the last control share acquisition by the acquirer or of any meeting of stockholders at which the voting rights of the shares are considered and not approved. If voting rights for control shares are approved at a stockholders meeting and the acquirer becomes entitled to vote a majority of the shares entitled to vote, all other stockholders may exercise appraisal rights. The fair value of the shares as determined for purposes of appraisal rights may not be less than the highest price per share paid by the acquirer in the control share acquisition.

The Control Share Acquisition Act does not apply (a) to shares acquired in a merger, consolidation or share exchange if the corporation is a party to the transaction or (b) to acquisitions approved or exempted by the charter or bylaws of the corporation.

Our bylaws contain a provision exempting from the Control Share Acquisition Act any and all acquisitions by any person of our shares of stock. There can be no assurance that such provision will not be amended or eliminated at any time in the future. However, we will amend our bylaws to be subject to the Control Share Acquisition Act only if the board of directors determines that it would be in our best interests based on our determination that our being subject to the Control Share Acquisition Act does not conflict with the 1940 Act.

Business combinations

Under Maryland law, business combinations between a Maryland corporation and an interested stockholder or an affiliate of an interested stockholder are prohibited for five years after the most recent date on

97

Table of Contents

which the interested stockholder becomes an interested stockholder. These business combinations include a merger, consolidation, share exchange or, in circumstances specified in the statute, an asset transfer or issuance or reclassification of equity securities. An interested stockholder is defined as:

any person who beneficially owns 10% or more of the voting power of the corporation s shares; or

an affiliate or associate of the corporation who, at any time within the two-year period prior to the date in question, was the beneficial owner of 10% or more of the voting power of the then outstanding voting stock of the corporation.

A person is not an interested stockholder under this statute if the board of directors approved in advance the transaction by which he otherwise would have become an interested stockholder. However, in approving a transaction, the board of directors may provide that its approval is subject to compliance, at or after the time of approval, with any terms and conditions determined by the board.

After the five-year prohibition, any business combination between the corporation and an interested stockholder generally must be recommended by the board of directors of the corporation and approved by the affirmative vote of at least:

80% of the votes entitled to be cast by holders of outstanding shares of voting stock of the corporation; and

two-thirds of the votes entitled to be cast by holders of voting stock of the corporation other than shares held by the interested stockholder with whom or with whose affiliate the business combination is to be effected or held by an affiliate or associate of the interested stockholder.

These super-majority vote requirements do not apply if the corporation s common stockholders receive a minimum price, as defined under Maryland law, for their shares in the form of cash or other consideration in the same form as previously paid by the interested stockholder for its shares.

The statute permits various exemptions from its provisions, including business combinations that are exempted by the board of directors before the time that the interested stockholder becomes an interested stockholder. Our board of directors has adopted a resolution that any business combination between us and any other person is exempted from the provisions of the Business Combination Act, provided that the business combination is first approved by the board of directors, including a majority of the directors who are not interested persons as defined in the 1940 Act. This resolution, however, may be altered or repealed in whole or in part at any time. If this resolution is repealed, or the board of directors does not otherwise approve a business combination, the statute may discourage others from trying to acquire control of us and increase the difficulty of consummating any offer.

Conflict with 1940 Act

Our bylaws provide that, if and to the extent that any provision of the Maryland General Corporation Law, including the Control Share Acquisition Act (if we amend our bylaws to be subject to such Act) and the Business Combination Act, or any provision of our charter or bylaws conflicts with any provision of the 1940 Act, the applicable provision of the 1940 Act will control.

98

DESCRIPTION OF OUR PREFERRED STOCK

Our charter authorizes our board of directors to classify and reclassify any unissued shares of stock into other classes or series of stock, including preferred stock. Prior to issuance of shares of each class or series, the board of directors is required by Maryland law and by our charter to set the terms, preferences, conversion or other rights, voting powers, restrictions, limitations as to dividends or other distributions, qualifications and terms or conditions of redemption for each class or series. Thus, the board of directors could authorize the issuance of shares of preferred stock with terms and conditions which could have the effect of delaying, deferring or preventing a transaction or a change in control that might involve a premium price for holders of our common stock or otherwise be in their best interest. You should note, however, that any issuance of preferred stock must comply with the requirements of the 1940 Act.

The 1940 Act generally requires that (1) immediately after issuance and before any distribution is made with respect to our common stock and before any purchase of common stock is made, such preferred stock together with all other senior securities must not exceed an amount equal to 50% of our total assets less liabilities not represented by indebtedness, and (2) the holders of shares of preferred stock, if any are issued, must be entitled as a class to elect two directors at all times and to elect a majority of the directors if distributions on such preferred stock are in arrears by two years or more. Certain matters under the 1940 Act require the separate vote of the holders of any issued and outstanding preferred stock. For example, holders of preferred stock would vote separately from the holders of common stock on a proposal to cease operations as a business development company. We believe that the availability for issuance of preferred stock will provide us with increased flexibility in structuring future financings and acquisitions.

For any series of preferred stock that we may issue, our board of directors will determine and the prospectus supplement relating to such series will describe:

the rate and time at which, and the preferences and conditions under which, any dividends will be paid on shares of such series, as well as whether such dividends are cumulative or non-cumulative and participating or non-participating;

any provisions relating to convertibility or exchangeability of the shares of such series;

the rights and preferences, if any, of holders of shares of such series upon our liquidation, dissolution or winding up of our affairs;

the voting powers, if any, of the holders of shares of such series;

the designation and number of shares of such series;

any provisions relating to the redemption of the shares of such series;

any limitations on our ability to pay dividends or make distributions on, or acquire or redeem, other securities while shares of such series are outstanding;

any conditions or restrictions on our ability to issue additional shares of such series or other securities;

if applicable, a discussion of certain U.S. federal income tax considerations; and

any other relative power, preferences and participating, optional or special rights of shares of such series, and the qualifications, limitations or restrictions thereof.

All shares of preferred stock that we may issue will be identical and of equal rank except as to the particular terms thereof that may be fixed by our board of directors, and all shares of each series of preferred stock will be identical and of equal rank except as to the dates from which cumulative dividends, if any, thereon will be cumulative. If we issue shares of preferred stock, holders of such preferred stock will be entitled to receive cash dividends at an annual rate that will be fixed or will vary for the successive dividend periods for each series. In general, the dividend periods for fixed rate preferred stock will be quarterly and for any auction rate preferred stock, or ARPS, will be weekly or monthly and subject to extension. With respect to ARPS, we expect the dividend rate to be variable and determined for each dividend period.

99

DESCRIPTION OF OUR WARRANTS

The following is a general description of the terms of the warrants we may issue from time to time. Particular terms of any warrants we offer will be described in the prospectus supplement relating to such warrants.

We may issue warrants to purchase shares of our common stock, preferred stock or debt securities. Such warrants may be issued independently or together with shares of common or preferred stock or a specified principal amount of debt securities and may be attached or separate from such securities. We will issue each series of warrants under a separate warrant agreement to be entered into between us and a warrant agent. The warrant agent will act solely as our agent and will not assume any obligation or relationship of agency for or with holders or beneficial owners of warrants.

A prospectus supplement will describe the particular terms of any series of warrants we may issue, including the following: the title of such warrants; the aggregate number of such warrants; the price or prices at which such warrants will be issued; the currency or currencies, including composite currencies, in which the price of such warrants may be payable; if applicable, the designation and terms of the securities with which the warrants are issued and the number of warrants issued with each such security or each principal amount of such security; in the case of warrants to purchase debt securities, the principal amount of debt securities purchasable upon exercise of one warrant and the price at which and the currency or currencies, including composite currencies, in which this principal amount of debt securities may be purchased upon such exercise; in the case of warrants to purchase common stock or preferred stock, the number of shares of common stock or preferred stock, as the case may be, purchasable upon exercise of one warrant and the price at which and the currency or currencies, including composite currencies, in which these shares may be purchased upon such exercise; the date on which the right to exercise such warrants shall commence and the date on which such right will expire; whether such warrants will be issued in registered form or bearer form; if applicable, the minimum or maximum amount of such warrants which may be exercised at any one time;

Table of Contents 215

if applicable, the date on and after which such warrants and the related securities will be separately transferable;

information with respect to book-entry procedures, if any;

the terms of the securities issuable upon exercise of the warrants;

if applicable, a discussion of certain U.S. federal income tax considerations; and

any other terms of such warrants, including terms, procedures and limitations relating to the exchange and exercise of such warrants.

100

Table of Contents

We and the warrant agent may amend or supplement the warrant agreement for a series of warrants without the consent of the holders of the warrants issued thereunder to effect changes that are not inconsistent with the provisions of the warrants and that do not materially and adversely affect the interests of the holders of the warrants.

Prior to exercising their warrants, holders of warrants will not have any of the rights of holders of the securities purchasable upon such exercise, including, in the case of warrants to purchase debt securities, the right to receive principal, premium, if any, or interest payments, on the debt securities purchasable upon exercise or to enforce covenants in the applicable indenture or, in the case of warrants to purchase common stock or preferred stock, the right to receive dividends, if any, or payments upon our liquidation, dissolution or winding up or to exercise any voting rights.

Under the 1940 Act, we may generally only offer warrants provided that (1) the warrants expire by their terms within ten years; (2) the exercise or conversion price is not less than the current market value at the date of issuance; (3) our stockholders authorize the proposal to issue such warrants, and our board of directors approves such issuance on the basis that the issuance is in our best interests and our stockholders; and (4) if the warrants are accompanied by other securities, the warrants are not separately transferable unless no class of such warrants and the securities accompanying them has been publicly distributed. The 1940 Act also provides that the amount of our voting securities that would result from the exercise of all outstanding warrants at the time of issuance may not exceed 25% of our outstanding voting securities.

101

DESCRIPTION OF OUR SUBSCRIPTION RIGHTS

We may issue subscription rights to purchase common stock. Subscription rights may be issued independently or together with any other offered security and may or may not be transferable by the person purchasing or receiving the subscription rights. In connection with any subscription rights offering to our stockholders, we may enter into a standby underwriting or other arrangement with one or more underwriters or other persons pursuant to which such underwriters or other persons would purchase any offered securities remaining unsubscribed for after such subscription rights offering. We will not offer transferable subscription rights to our stockholders at a price equivalent to less than the then current net asset value per share of common stock, excluding underwriting commissions, unless we first file a post-effective amendment that is declared effective by the SEC with respect to such issuance and the common stock to be purchased in connection with the rights represents no more than one-third of our outstanding common stock at the time such rights are issued. In connection with a subscription rights offering to our stockholders, we would distribute certificates evidencing the subscription rights and a prospectus supplement to our stockholders on the record date that we set for receiving subscription rights in such subscription rights offering.

The applicable prospectus supplement would describe the following terms of subscription rights in respect of which this prospectus is being delivered:

the exercise price or a formula for the determination of the exercise price for such subscription rights;

the number or a formula for the determination of the number of such subscription rights issued to each stockholder;

the extent to which such subscription rights are transferable;

if applicable, a discussion of the material U.S. federal income tax considerations applicable to the issuance or exercise of such subscription rights;

the date on which the right to exercise such subscription rights would commence, and the date on which such rights shall expire (subject to any extension);

the extent to which such subscription rights include an over-subscription privilege with respect to unsubscribed securities;

if applicable, the material terms of any standby underwriting or other purchase arrangement that we may enter into in connection with the subscription rights offering; and

any other terms of such subscription rights, including terms, procedures and limitations relating to the exchange and exercise of such subscription rights.

Exercise of Subscription Rights

Each subscription right would entitle the holder of the subscription right to purchase for cash such amount of shares of common stock or other securities at such exercise price as shall in each case be set forth in, or be determinable as set forth in, the prospectus supplement relating to the subscription rights offered thereby or another report filed with the SEC. Subscription rights may be exercised at any time up to the close of business on the expiration date for such subscription rights set forth in the applicable prospectus supplement. After the close of business on the expiration date, all unexercised subscription rights would become void.

Subscription rights may be exercised as set forth in the prospectus supplement relating to the subscription rights offered thereby. Upon receipt of payment and the subscription rights certificate properly completed and duly executed at the corporate trust office of the subscription rights agent or any other office indicated in the prospectus supplement, we will forward, as soon as practicable, the shares of common stock or other securities purchasable upon such exercise. We may determine to offer any unsubscribed offered securities directly to stockholders, persons other than stockholders, to or through agents, underwriters or dealers or through a combination of such methods, including pursuant to standby underwriting or other arrangements, as set forth in the applicable prospectus supplement.

102

DESCRIPTION OF OUR DEBT SECURITIES

We may issue debt securities in one or more series. The specific terms of each series of debt securities will be described in the particular prospectus supplement relating to that series. The prospectus supplement may or may not modify the general terms found in this prospectus and will be filed with the SEC. For a complete description of the terms of a particular series of debt securities, you should read both this prospectus and the prospectus supplement relating to that particular series.

As required by federal law for all bonds and notes of companies that are publicly offered, the debt securities are governed by a document called an indenture. An indenture is a contract between us and a financial institution acting as trustee on your behalf, and is subject to and governed by the Trust Indenture Act of 1939, as amended. The trustee has two main roles. First, the trustee can enforce your rights against us if we default. There are some limitations on the extent to which the trustee acts on your behalf, described in the second paragraph under Description of our Debt Securities Events of Default. Second, the trustee performs certain administrative duties for us, such as sending interest and principal payments to holders.

Because this section is a summary, it does not describe every aspect of the debt securities and the indenture. We urge you to read the indenture because it, and not this description, defines your rights as a holder of debt securities. For example, in this section, we use capitalized words to signify terms that are specifically defined in the indenture. Some of the definitions are repeated in this prospectus, but for the rest you will need to read the indenture. We have filed the form of the indenture with the SEC. See Description of our Debt Securities Additional Information for information on how to obtain a copy of the indenture.

The prospectus supplement, which will accompany this prospectus, will describe the particular series of debt securities being offered by including:

the designation or title of the series of debt securities;

the total principal amount of the series of debt securities and whether or not the offering may be reopened for additional securities of that series and on what terms;

the percentage of the principal amount at which the series of debt securities will be offered;

the date or dates on which principal will be payable;

the rate or rates (which may be either fixed or variable) and/or the method of determining such rate or rates of interest, if any;

the date or dates from which any interest will accrue, or the method of determining such date or dates, and the date or dates on which

the terms for redemption, extension or early repayment, if any;

any interest will be payable;

the currencies in which the series of debt securities are issued and payable;

whether the amount of payments of principal, premium or interest, if any, on a series of debt securities will be determined with reference to an index, formula or other method (which could be based on one or more currencies, commodities, equity indices or

other indices) and how these amounts will be determined;

the place or places, if any, other than or in addition to The City of New York, of payment, transfer, conversion and/or exchange of the debt securities;

the denominations in which the offered debt securities will be issued;

the provision for any sinking fund;

any restrictive covenants;

103

any Events of Default;

whether the series of debt securities are issuable in certificated form:

any provisions for defeasance or covenant defeasance;

any special federal income tax implications, including, if applicable, federal income tax considerations relating to original issue discount:

whether and under what circumstances we will pay additional amounts in respect of any tax, assessment or governmental charge and, if so, whether we will have the option to redeem the debt securities rather than pay the additional amounts (and the terms of this option);

any provisions for convertibility or exchangeability of the debt securities into or for any other securities;

whether the debt securities are subject to subordination and the terms of such subordination;

the listing, if any, on a securities exchange; and

any other terms.

The debt securities may be secured or unsecured obligations. Under the provisions of the 1940 Act, we are permitted, as a business development company, to issue debt only in amounts such that our asset coverage, as defined in the 1940 Act, equals at least 200% after each issuance of debt. Unless the prospectus supplement states otherwise, principal (and premium, if any) and interest, if any, will be paid by us in immediately available funds.

General

The indenture provides that any debt securities proposed to be sold under this prospectus and the attached prospectus supplement (offered debt securities) and any debt securities issuable upon the exercise of warrants or upon conversion or exchange of other offered securities (underlying debt securities) may be issued under the indenture in one or more series.

For purposes of this prospectus, any reference to the payment of principal of, or premium or interest, if any, on, debt securities will include additional amounts if required by the terms of the debt securities.

The indenture limits the amount of debt securities that may be issued thereunder from time to time. Debt securities issued under the indenture, when a single trustee is acting for all debt securities issued under the indenture, are called the indenture securities. The indenture also provides that there may be more than one trustee thereunder, each with respect to one or more different series of indenture securities. See Description of our Debt Securities Resignation of Trustee below. At a time when two or more trustees are acting under the indenture, each with respect to only certain series, the term indenture securities means the one or more series of debt securities with respect to which each respective trustee is acting. In the event that there is more than one trustee under the indenture, the powers and trust obligations of each trustee described in this prospectus will extend only to the one or more series of indenture securities for which it is trustee. If two or more trustees are acting under the indenture, then the indenture securities for which each trustee is acting would be treated as if issued under separate indentures.

The indenture does not contain any provisions that give you protection in the event we issue a large amount of debt or we are acquired by another entity.

We refer you to the prospectus supplement for information with respect to any deletions from, modifications of or additions to the Events of Default or our covenants that are described below, including any addition of a covenant or other provision providing event risk or similar protection.

104

Table of Contents

We have the ability to issue indenture securities with terms different from those of indenture securities previously issued and, without the consent of the holders thereof, to reopen a previous issue of a series of indenture securities and issue additional indenture securities of that series unless the reopening was restricted when that series was created.

Conversion and Exchange

If any debt securities are convertible into or exchangeable for other securities, the prospectus supplement will explain the terms and conditions of the conversion or exchange, including the conversion price or exchange ratio (or the calculation method), the conversion or exchange period (or how the period will be determined), if conversion or exchange will be mandatory or at the option of the holder or us, provisions for adjusting the conversion price or the exchange ratio and provisions affecting conversion or exchange in the event of the redemption of the underlying debt securities. These terms may also include provisions under which the number or amount of other securities to be received by the holders of the debt securities upon conversion or exchange would be calculated according to the market price of the other securities as of a time stated in the prospectus supplement.

Issuance of Securities in Registered Form

We may issue the debt securities in registered form, in which case we may issue them either in book-entry form only or in certificated form. Debt securities issued in book-entry form will be represented by global securities. We expect that we will issue debt securities in book-entry only form represented by global securities.

We also will have the option of issuing debt securities in non-registered form as bearer securities if we issue the securities outside the United States to non-U.S. persons. In that case, the prospectus supplement will set forth the mechanics for holding the bearer securities, including the procedures for receiving payments, for exchanging the bearer securities, including the procedures for receiving payments, for exchanging the bearer securities for registered securities of the same series, and for receiving notices. The prospectus supplement will also describe the requirements with respect to our maintenance of offices or agencies outside the United States and the applicable U.S. federal tax law requirements.

Book-Entry Holders

We will issue registered debt securities in book-entry form only, unless we specify otherwise in the applicable prospectus supplement. This means debt securities will be represented by one or more global securities registered in the name of a depositary that will hold them on behalf of financial institutions that participate in the depositary s book-entry system. These participating institutions, in turn, hold beneficial interests in the debt securities held by the depositary or its nominee. These institutions may hold these interests on behalf of themselves or customers.

Under the indenture, only the person in whose name a debt security is registered is recognized as the holder of that debt security. Consequently, for debt securities issued in book-entry form, we will recognize only the depositary as the holder of the debt securities and we will make all payments on the debt securities to the depositary. The depositary will then pass along the payments it receives to its participants, which in turn will pass the payments along to their customers who are the beneficial owners. The depositary and its participants do so under agreements they have made with one another or with their customers; they are not obligated to do so under the terms of the debt securities.

As a result, investors will not own debt securities directly. Instead, they will own beneficial interests in a global security, through a bank, broker or other financial institution that participates in the depositary s book-entry system or holds an interest through a participant. As long as the debt securities are represented by one or more global securities, investors will be indirect holders, and not holders, of the debt securities.

105

Street Name Holders

In the future, we may issue debt securities in certificated form or terminate a global security. In these cases, investors may choose to hold their debt securities in their own names or in street name. Debt securities held in street name are registered in the name of a bank, broker or other financial institution chosen by the investor, and the investor holds a beneficial interest in those debt securities through the account he or she maintains at that institution.

For debt securities held in street name, we will recognize only the intermediary banks, brokers and other financial institutions in whose names the debt securities are registered as the holders of those debt securities, and we will make all payments on those debt securities to them. These institutions will pass along the payments they receive to their customers who are the beneficial owners, but only because they agree to do so in their customer agreements or because they are legally required to do so. Investors who hold debt securities in street name will be indirect holders, and not holders, of the debt securities.

Legal Holders

Our obligations, as well as the obligations of the applicable trustee and those of any third parties employed by us or the applicable trustee, run only to the legal holders of the debt securities. We do not have obligations to investors who hold beneficial interests in global securities, in street name or by any other indirect means. This will be the case whether an investor chooses to be an indirect holder of a debt security or has no choice because we are issuing the debt securities only in book-entry form.

For example, once we make a payment or give a notice to the holder, we have no further responsibility for the payment or notice even if that holder is required, under agreements with depositary participants or customers or by law, to pass it along to the indirect holders but does not do so. Similarly, if we want to obtain the approval of the holders for any purpose (for example, to amend an indenture or to relieve us of the consequences of a default or of our obligation to comply with a particular provision of an indenture), we would seek the approval only from the holders, and not the indirect holders, of the debt securities. Whether and how the holders contact the indirect holders is up to the holders.

When we refer to you, we mean those who invest in the debt securities being offered by this prospectus, whether they are the holders or only indirect holders of those debt securities. When we refer to your debt securities, we mean the debt securities in which you hold a direct or indirect interest.

Special Considerations for Indirect Holders

If you hold debt securities through a bank, broker or other financial institution, either in book-entry form or in street name, we urge you to check with that institution to find out:

how it handles securities payments and notices,

whether it imposes fees or charges,

how it would handle a request for the holders consent, if ever required,

whether and how you can instruct it to send you debt securities registered in your own name so you can be a holder, if that is permitted in the future for a particular series of debt securities,

how it would exercise rights under the debt securities if there were a default or other event triggering the need for holders to act to protect their interests, and

if the debt securities are in book-entry form, how the depositary s rules and procedures will affect these matters.

106

Global Securities

As noted above, we expect that we will issue debt securities as registered securities in book-entry form only. A global security represents one or any other number of individual debt securities. Generally, all debt securities represented by the same global securities will have the same terms.

Each debt security issued in book-entry form will be represented by a global security that we deposit with and register in the name of a financial institution or its nominee that we select. The financial institution that we select for this purpose is called the depositary. Unless we specify otherwise in the applicable prospectus supplement, The Depository Trust Company, New York, New York, known as DTC, will be the depositary for all debt securities issued in book-entry form.

A global security may not be transferred to or registered in the name of anyone other than the depositary or its nominee, unless special termination situations arise. We describe those situations below under Description of our Debt Securities Special Situations when a Global Security Will Be Terminated. As a result of these arrangements, the depositary, or its nominee, will be the sole registered owner and holder of all debt securities represented by a global security, and investors will be permitted to own only beneficial interests in a global security. Beneficial interests must be held by means of an account with a broker, bank or other financial institution that in turn has an account with the depositary or with another institution that has an account with the depositary. Thus, an investor whose security is represented by a global security will not be a holder of the debt security, but only an indirect holder of a beneficial interest in the global security.

Special Considerations for Global Securities

As an indirect holder, an investor s rights relating to a global security will be governed by the account rules of the investor s financial institution and of the depositary, as well as general laws relating to securities transfers. The depositary that holds the global security will be considered the holder of the debt securities represented by the global security.

If debt securities are issued only in the form of a global security, an investor should be aware of the following:

an investor cannot cause the debt securities to be registered in his or her name and cannot obtain certificates for his or her interest in the debt securities, except in the special situations we describe below.

an investor will be an indirect holder and must look to his or her own bank or broker for payments on the debt securities and protection of his or her legal rights relating to the debt securities, as we describe under Description of our Debt Securities Issuance of Securities in Registered Form above.

an investor may not be able to sell interests in the debt securities to some insurance companies and other institutions that are required by law to own their securities in non-book-entry form.

an investor may not be able to pledge his or her interest in a global security in circumstances where certificates representing the debt securities must be delivered to the lender or other beneficiary of the pledge in order for the pledge to be effective.

the depositary s policies, which may change from time to time, will govern payments, transfers, exchanges and other matters relating to an investor s interest in a global security. We and the trustee have no responsibility for any aspect of the depositary s actions or for its records of ownership interests in a global security. We and the trustee also do not supervise the depositary in any way.

if we redeem less than all the debt securities of a particular series being redeemed, DTC s practice is to determine by lot the amount to be redeemed from each of its participants holding that series.

107

an investor is required to give notice of exercise of any option to elect repayment of its debt securities, through its participant, to the applicable trustee and to deliver the related debt securities by causing its participant to transfer its interest in those debt securities, on DTC s records, to the applicable trustee.

DTC requires that those who purchase and sell interests in a global security deposited in its book-entry system use immediately available funds. Your broker or bank may also require you to use immediately available funds when purchasing or selling interests in a global security.

financial institutions that participate in the depositary s book-entry system, and through which an investor holds its interest in a global security, may also have their own policies affecting payments, notices and other matters relating to the debt securities. There may be more than one financial intermediary in the chain of ownership for an investor. We do not monitor and are not responsible for the actions of any of those intermediaries.

Special Situations when a Global Security Will Be Terminated

In a few special situations described below, a global security will be terminated and interests in it will be exchanged for certificates in non-book-entry form (certificated securities). After that exchange, the choice of whether to hold the certificated debt securities directly or in street name will be up to the investor. Investors must consult their own banks or brokers to find out how to have their interests in a global security transferred on termination to their own names, so that they will be holders. We have described the rights of holders and street name investors under Description of our Debt Securities Holders of Registered Debt Securities above.

The special situations for termination of a global security are as follows:

if the depositary notifies us that it is unwilling, unable or no longer qualified to continue as depositary for that global security, and we are unable to appoint another institution to act as depositary,

if we notify the trustee that we wish to terminate that global security, or

if an event of default has occurred with regard to the debt securities represented by that global security and has not been cured or waived; we discuss defaults later under Description of our Debt Securities Events of Default.

The prospectus supplement may list situations for terminating a global security that would apply only to the particular series of debt securities covered by the prospectus supplement. If a global security is terminated, only the depositary, and not we or the applicable trustee, is responsible for deciding the names of the institutions in whose names the debt securities represented by the global security will be registered and, therefore, who will be the holders of those debt securities.

Payment and Paying Agents

We will pay interest to the person listed in the applicable trustee s records as the owner of the debt security at the close of business on a particular day in advance of each due date for interest, even if that person no longer owns the debt security on the interest due date. That day, often about two weeks in advance of the interest due date, is called the record date. Because we will pay all the interest for an interest period to the holders on the record date, holders buying and selling debt securities must work out between themselves the appropriate purchase price. The most common manner is to adjust the sales price of the debt securities to prorate interest fairly between buyer and seller based on their respective ownership periods within the particular interest period. This prorated interest amount is called accrued interest.

Payments on Global Securities

We will make payments on a global security in accordance with the applicable policies of the depositary as in effect from time to time. Under those policies, we will make payments directly to the depositary, or its

108

nominee, and not to any indirect holders who own beneficial interests in the global security. An indirect holder s right to those payments will be governed by the rules and practices of the depositary and its participants, as described under Description of our Debt Securities Global Securities.

Payments on Certificated Securities

We will make payments on a certificated debt security as follows. We will pay interest that is due on an interest payment date by check mailed on the interest payment date to the holder at his or her address shown on the trustee s records as of the close of business on the regular record date. We will make all payments of principal and premium, if any, by check at the office of the applicable trustee in New York, New York and/or at other offices that may be specified in the prospectus supplement or in a notice to holders against surrender of the debt security.

Alternatively, if the holder asks us to do so, we will pay any amount that becomes due on the debt security by wire transfer of immediately available funds to an account at a bank in the City of New York, on the due date. To request payment by wire, the holder must give the applicable trustee or other paying agent appropriate transfer instructions at least 15 business days before the requested wire payment is due. In the case of any interest payment due on an interest payment date, the instructions must be given by the person who is the holder on the relevant regular record date. Any wire instructions, once properly given, will remain in effect unless and until new instructions are given in the manner described above.

Payment When Offices Are Closed

If any payment is due on a debt security on a day that is not a business day, we will make the payment on the next day that is a business day. Payments made on the next business day in this situation will be treated under the indenture as if they were made on the original due date, except as otherwise indicated in the attached prospectus supplement. Such payment will not result in a default under any debt security or the indenture, and no interest will accrue on the payment amount from the original due date to the next day that is a business day.

Book-entry and other indirect holders should consult their banks or brokers for information on how they will receive payments on their debt securities.

Events of Default

You will have rights if an Event of Default occurs in respect of the debt securities of your series and is not cured, as described later in this subsection.

The term Event of Default in respect of the debt securities of your series means any of the following:

we do not pay the principal of, or any premium on, a debt security of the series within five days of its due date.

we do not pay interest on a debt security of the series within 30 days of its due date.

we do not deposit any sinking fund payment in respect of debt securities of the series on its due date and we do not cure this default within five days.

we remain in breach of a covenant in respect of debt securities of the series for 60 days after we receive a written notice of default stating we are in breach. The notice must be sent by either the trustee or holders of at least 25% of the principal amount of debt securities of the series.

we file for bankruptcy or certain other events of bankruptcy, insolvency or reorganization occur.

any other Event of Default in respect of debt securities of the series described in the prospectus supplement occurs.

109

Table of Contents

An Event of Default for a particular series of debt securities does not necessarily constitute an Event of Default for any other series of debt securities issued under the same or any other indenture. The trustee may withhold notice to the holders of debt securities of any default, except in the payment of principal, premium or interest, if it considers the withholding of notice to be in the best interests of the holders.

Remedies if an Event of Default Occurs

If an Event of Default has occurred and has not been cured or waived, the trustee or the holders of not less than 66.66% in principal amount of the debt securities of the affected series may declare the entire principal amount of all the debt securities of that series to be due and immediately payable. This is called a declaration of acceleration of maturity. A declaration of acceleration of maturity may be canceled by the holders of a majority in principal amount of the debt securities of the affected series if the default is cured or waived and certain other conditions are satisfied.

Except in cases of default, where the trustee has some special duties, the trustee is not required to take any action under the indenture at the request of any holders unless the holders offer the trustee reasonable protection from expenses and liability (called an indemnity). If reasonable indemnity is provided, the holders of a majority in principal amount of the outstanding debt securities of the relevant series may direct the time, method and place of conducting any lawsuit or other formal legal action seeking any remedy available to the trustee. The trustee may refuse to follow those directions in certain circumstances. No delay or omission in exercising any right or remedy will be treated as a waiver of that right, remedy or Event of Default.

Before you are allowed to bypass your trustee and bring your own lawsuit or other formal legal action or take other steps to enforce your rights or protect your interests relating to the debt securities, the following must occur:

you must give the trustee written notice that an Event of Default has occurred and remains uncured.

the holders of at least 25% in principal amount of all outstanding debt securities of the relevant series must make a written request that the trustee take action because of the default and must offer reasonable indemnity to the trustee against the cost and other liabilities of taking that action.

the trustee must not have taken action for 60 days after receipt of the above notice and offer of indemnity.

the holders of a majority in principal amount of the debt securities must not have given the trustee a direction inconsistent with the above notice during that 60-day period.

However, you are entitled at any time to bring a lawsuit for the payment of money due on your debt securities on or after the due date.

Book-entry and other indirect holders should consult their banks or brokers for information on how to give notice or direction to or make a request of the trustee and how to declare or cancel an acceleration of maturity.

Each year, we will furnish to each trustee a written statement of certain of our officers certifying that to their knowledge we are in compliance with the indenture and the debt securities, or else specifying any default.

Waiver of Default

The holders of a majority in principal amount of the relevant series of debt securities may waive a default for all the relevant series of debt securities. If this happens, the default will be treated as if it had not occurred. No one can waive a payment default on a holder s debt security, however, without the holder s approval.

Merger or Consolidation

Under the terms of the indenture, we are generally permitted to consolidate or merge with another entity. We are also permitted to sell all or substantially all of our assets to another entity. However, we may not take any of these actions unless all the following conditions are met:

if we do not survive such transaction or we convey, transfer or lease our properties and assets substantially as an entirety, the acquiring company must be a corporation, limited liability company, partnership or trust, or other corporate form, organized under the laws of any state of the United States or the District of Columbia, any country comprising the European Union, the United Kingdom or Japan and such company must agree to be legally responsible for our debt securities, and, if not already subject to the jurisdiction of any state of the United States or the District of Columbia, the new company must submit to such jurisdiction for all purposes with respect to the debt securities and appoint an agent for service of process;

alternatively, we must be the surviving company;

immediately after the transaction no event of default will exist;

we must deliver certain certificates and documents to the trustee: and

we must satisfy any other requirements specified in the prospectus supplement relating to a particular series of debt securities. **Modification or Waiver**

There are three types of changes we can make to the indenture and the debt securities issued thereunder.

Changes Requiring Your Approval

First, there are changes that we cannot make to your debt securities without your specific approval. The following is a list of those types of changes:

change the stated maturity of the principal of or interest on a debt security;

reduce any amounts due on a debt security;

reduce the amount of principal payable upon acceleration of the maturity of a security following a default;

at any time after a change of control has occurred, reduce the premium payable upon a change of control;

change the place or currency of payment on a debt security (except as otherwise described in the prospectus or prospectus supplement);

			c	
mpair	vour right	to sue	tor	payment:

adversely affect any right to convert or exchange a debt security in accordance with its terms;

reduce the percentage of holders of debt securities whose consent is needed to modify or amend the indenture;

reduce the percentage of holders of debt securities whose consent is needed to waive compliance with certain provisions of the indenture or to waive certain defaults;

modify any other aspect of the provisions of the indenture dealing with supplemental indentures, modification and waiver of past defaults, changes to the quorum or voting requirements or the waiver of certain covenants; and

change any obligation we have to pay additional amounts.

111

Changes Not Requiring Approval

The second type of change does not require any vote by the holders of the debt securities. This type is limited to clarifications and certain other changes that would not adversely affect holders of the outstanding debt securities in any material respect. We also do not need any approval to make any change that affects only debt securities to be issued under the indenture after the change takes effect.

Changes Requiring Majority Approval

Any other change to the indenture and the debt securities would require the following approval:

if the change affects only one series of debt securities, it must be approved by the holders of a majority in principal amount of that series.

if the change affects more than one series of debt securities issued under the same indenture, it must be approved by the holders of a majority in principal amount of all of the series affected by the change, with all affected series voting together as one class for this purpose.

In each case, the required approval must be given by written consent.

The holders of a majority in principal amount of all of the series of debt securities issued under an indenture, voting together as one class for this purpose, may waive our compliance with some of our covenants in that indenture. However, we cannot obtain a waiver of a payment default or of any of the matters covered by the bullet points included above under Description of our Debt Securities Changes Requiring Your Approval.

Further Details Concerning Voting

When taking a vote, we will use the following rules to decide how much principal to attribute to a debt security:

for original issue discount securities, we will use the principal amount that would be due and payable on the voting date if the maturity of these debt securities were accelerated to that date because of a default.

for debt securities whose principal amount is not known (for example, because it is based on an index), we will use a special rule for that debt security described in the prospectus supplement.

for debt securities denominated in one or more foreign currencies, we will use the U.S. dollar equivalent.

Debt securities will not be considered outstanding, and therefore not eligible to vote, if we have deposited or set aside in trust money for their payment or redemption. Debt securities will also not be eligible to vote if they have been fully defeased as described later under Description of our Debt Securities Defeasance.

We will generally be entitled to set any day as a record date for the purpose of determining the holders of outstanding indenture securities that are entitled to vote or take other action under the indenture. If we set a record date for a vote or other action to be taken by holders of one or more series, that vote or action may be taken only by persons who are holders of outstanding indenture securities of those series on the record date and must be taken within eleven months following the record date.

Book-entry and other indirect holders should consult their banks or brokers for information on how-approval may be granted or denied if we seek to change the indenture or the debt securities or request a waiver.

112

Table of Contents

Defeasance

The following provisions will be applicable to each series of debt securities unless we state in the applicable prospectus supplement that the provisions of covenant defeasance and full defeasance will not be applicable to that series.

Covenant Defeasance

Under current U.S. federal tax law, we can make the deposit described below and be released from some of the restrictive covenants in the indenture under which the particular series was issued. This is called covenant defeasance. In that event, you would lose the protection of those restrictive covenants but would gain the protection of having money and government securities set aside in trust to repay your debt securities. If applicable, you also would be released from the subordination provisions described under Description of our Debt Securities Indenture Provisions Subordination below. In order to achieve covenant defeasance, we must do the following:

If the debt securities of the particular series are denominated in U.S. dollars, we must deposit in trust for the benefit of all holders of such debt securities a combination of money and U.S. government or U.S. government agency notes or bonds that will generate enough cash to make interest, principal and any other payments on the debt securities on their various due dates.

We may be required to deliver to the trustee a legal opinion of our counsel confirming that, under current U.S. federal income tax law, we may make the above deposit without causing you to be taxed on the debt securities any differently than if we did not make the deposit and just repaid the debt securities ourselves at maturity.

We must deliver to the trustee a legal opinion of our counsel stating that the above deposit does not require registration by us under the Investment Company Act of 1940, as amended, and a legal opinion and officers certificate stating that all conditions precedent to covenant defeasance have been complied with.

If we accomplish covenant defeasance, you can still look to us for repayment of the debt securities if there were a shortfall in the trust deposit or the trustee is prevented from making payment. In fact, if one of the remaining Events of Default occurred (such as our bankruptcy) and the debt securities became immediately due and payable, there might be a shortfall. Depending on the event causing the default, you may not be able to obtain payment of the shortfall.

Full Defeasance

If there is a change in U.S. federal tax law, as described below, we can legally release ourselves from all payment and other obligations on the debt securities of a particular series (called full defeasance) if we put in place the following other arrangements for you to be repaid:

If the debt securities of the particular series are denominated in U.S. dollars, we must deposit in trust for the benefit of all holders of such debt securities a combination of money and U.S. government or U.S. government agency notes or bonds that will generate enough cash to make interest, principal and any other payments on the debt securities on their various due dates.

We may be required to deliver to the trustee a legal opinion confirming that there has been a change in current U.S. federal tax law or an Internal Revenue Service ruling that allows us to make the above deposit without causing you to be taxed on the debt securities any differently than if we did not make the deposit and just repaid the debt securities ourselves at maturity. Under current U.S. federal tax law, the deposit and our legal release from the debt securities would be treated as though we paid you your share of the cash and notes or bonds at the time the cash and notes or bonds were deposited in trust in exchange for your debt securities and you would recognize gain or loss on the debt securities at the time of the deposit.

Table of Contents 238

113

Table of Contents

We must deliver to the trustee a legal opinion of our counsel stating that the above deposit does not require registration by us under the Investment Company Act of 1940, as amended, and a legal opinion and officers certificate stating that all conditions precedent to defeasance have been complied with.

If we ever did accomplish full defeasance, as described above, you would have to rely solely on the trust deposit for repayment of the debt securities. You could not look to us for repayment in the unlikely event of any shortfall. Conversely, the trust deposit would most likely be protected from claims of our lenders and other creditors if we ever became bankrupt or insolvent. If applicable, you would also be released from the subordination provisions described later under Description of our Debt Securities Indenture Provisions Subordination.

Form, Exchange and Transfer of Certificated Registered Securities

If registered debt securities cease to be issued in book-entry form, they will be issued:

only in fully registered certificated form,

without interest coupons, and

unless we indicate otherwise in the prospectus supplement, in denominations of \$1,000 and amounts that are multiples of \$1,000. Holders may exchange their certificated securities for debt securities of smaller denominations or combined into fewer debt securities of larger denominations, as long as the total principal amount is not changed.

Holders may exchange or transfer their certificated securities at the office of their trustee. We have appointed the trustee to act as our agent for registering debt securities in the names of holders transferring debt securities. We may appoint another entity to perform these functions or perform them ourselves.

Holders will not be required to pay a service charge to transfer or exchange their certificated securities, but they may be required to pay any tax or other governmental charge associated with the transfer or exchange. The transfer or exchange will be made only if our transfer agent is satisfied with the holder s proof of legal ownership.

If we have designated additional transfer agents for your debt security, they will be named in the prospectus supplement. We may appoint additional transfer agents or cancel the appointment of any particular transfer agent. We may also approve a change in the office through which any transfer agent acts.

If any certificated securities of a particular series are redeemable and we redeem less than all the debt securities of that series, we may block the transfer or exchange of those debt securities during the period beginning 15 days before the day we mail the notice of redemption and ending on the day of that mailing, in order to freeze the list of holders to prepare the mailing. We may also refuse to register transfers or exchanges of any certificated securities selected for redemption, except that we will continue to permit transfers and exchanges of the unredeemed portion of any debt security that will be partially redeemed.

If a registered debt security is issued in book-entry form, only the depositary will be entitled to transfer and exchange the debt security as described in this subsection, since it will be the sole holder of the debt security.

Resignation of Trustee

Each trustee may resign or be removed with respect to one or more series of indenture securities provided that a successor trustee is appointed to act with respect to these series. In the event that two or more persons are acting as trustee with respect to different series of indenture securities under the indenture, each of the trustees will be a trustee of a trust separate and apart from the trust administered by any other trustee.

Indenture Provisions Subordination

Upon any distribution of our assets upon our dissolution, winding up, liquidation or reorganization, the payment of the principal of (and premium, if any) and interest, if any, on any indenture securities denominated as subordinated debt securities is to be subordinated to the extent provided in the indenture in right of payment to the prior payment in full of all Senior Indebtedness, but our obligation to you to make payment of the principal of (and premium, if any) and interest, if any, on such subordinated debt securities will not otherwise be affected. In addition, no payment on account of principal (or premium, if any), sinking fund or interest, if any, may be made on such subordinated debt securities at any time unless full payment of all amounts due in respect of the principal (and premium, if any), sinking fund and interest on Senior Indebtedness has been made or duly provided for in money or money s worth.

In the event that, notwithstanding the foregoing, any payment by us is received by the trustee in respect of subordinated debt securities or by the holders of any of such subordinated debt securities before all Senior Indebtedness is paid in full, the payment or distribution must be paid over to the holders of the Senior Indebtedness or on their behalf for application to the payment of all the Senior Indebtedness remaining unpaid until all the Senior Indebtedness has been paid in full, after giving effect to any concurrent payment or distribution to the holders of the Senior Indebtedness. Subject to the payment in full of all Senior Indebtedness upon this distribution by us, the holders of such subordinated debt securities will be subrogated to the rights of the holders of the Senior Indebtedness to the extent of payments made to the holders of the Senior Indebtedness out of the distributive share of such subordinated debt securities.

By reason of this subordination, in the event of a distribution of our assets upon our insolvency, certain of our senior creditors may recover more, ratably, than holders of any subordinated debt securities. The indenture provides that these subordination provisions will not apply to money and securities held in trust under the defeasance provisions of the indenture.

Senior Indebtedness is defined in the indenture as the principal of (and premium, if any) and unpaid interest on:

our indebtedness (including indebtedness of others guaranteed by us), whenever created, incurred, assumed or guaranteed, for money borrowed (other than indenture securities issued under the indenture and denominated as subordinated debt securities), unless in the instrument creating or evidencing the same or under which the same is outstanding it is provided that this indebtedness is not senior or prior in right of payment to the subordinated debt securities, and

renewals, extensions, modifications and refinancings of any of this indebtedness.

If this prospectus is being delivered in connection with the offering of a series of indenture securities denominated as subordinated debt securities, the accompanying prospectus supplement will set forth the approximate amount of our Senior Indebtedness outstanding as of a recent date.

The Trustee under the Indenture

We intend to use Bank of New York Mellon to serve as the trustee under the indenture.

Certain Considerations Relating to Foreign Currencies

Debt securities denominated or payable in foreign currencies may entail significant risks. These risks include the possibility of significant fluctuations in the foreign currency markets, the imposition or modification of foreign exchange controls and potential illiquidity in the secondary market. These risks will vary depending upon the currency or currencies involved and will be more fully described in the applicable prospectus supplement.

115

REGULATION

We are a business development company under the 1940 Act, which has qualified and intends to continue to qualify to maintain an election to be treated as a RIC under Subchapter M of the Code. The 1940 Act contains prohibitions and restrictions relating to transactions between business development companies and their affiliates (including any investment advisers or sub-advisers), principal underwriters and affiliates of those affiliates or underwriters and requires that a majority of the directors be persons other than interested persons, as that term is defined in the 1940 Act. In addition, the 1940 Act provides that we may not change the nature of our business so as to cease to be, or to withdraw our election as, a business development company unless approved by a majority of our outstanding voting securities.

We may invest up to 100% of our assets in securities acquired directly from issuers in privately negotiated transactions. With respect to such securities, we may, for the purpose of public resale, be deemed an underwriter as that term is defined in the Securities Act. We may purchase or otherwise receive warrants to purchase the common stock of our portfolio companies in connection with acquisition financing or other investment. Similarly, in connection with an acquisition, we may acquire rights to require the issuers of acquired securities or their affiliates to repurchase them under certain circumstances. We also do not intend to acquire securities issued by any investment company that exceed the limits imposed by the 1940 Act. Under these limits, we generally cannot acquire more than 3% of the voting stock of any investment company, invest more than 5% of the value of our total assets in the securities of one investment company or invest more than 10% of the value of our total assets in the securities of more than one investment company. With regard to that portion of our portfolio invested in securities issued by investment companies, it should be noted that such investments might subject our stockholders to additional expenses. We may enter into hedging transactions to manage the risks associated with interest rate fluctuations. None of these policies are fundamental and may be changed without stockholder approval.

Qualifying Assets

Under the 1940 Act, a business development company may not acquire any asset other than assets of the type listed in Section 55(a) of the 1940 Act, which are referred to as qualifying assets, unless, at the time the acquisition is made, qualifying assets represent at least 70% of the company s total assets. The principal categories of qualifying assets relevant to our business are the following:

- (1) Securities purchased in transactions not involving any public offering from the issuer of such securities, which issuer (subject to certain limited exceptions) is an eligible portfolio company, or from any person who is, or has been during the preceding 13 months, an affiliated person of an eligible portfolio company, or from any other person, subject to such rules as may be prescribed by the SEC. An eligible portfolio company is defined under the 1940 Act to include any issuer which:
 - (a) is organized under the laws of, and has its principal place of business in, the United States;
 - (b) is not an investment company (other than a small business investment company wholly owned by the business development company) or a company that would be an investment company but is excluded from the definition of an investment company by Section 3(c) of the 1940 Act; and
 - (c) does not have any class of securities listed on a national securities exchange; has any class of securities listed on a national securities exchange subject to a market capitalization maximum of \$250.0 million; or is controlled by us which has an affiliated person who is a director of such portfolio company.
- (2) Securities of any eligible portfolio company which we control.
- (3) Securities purchased in a private transaction from a U.S. operating company or from an affiliated person of the issuer, or in transactions incidental thereto, if such issuer is in bankruptcy and subject to reorganization or if the issuer, immediately prior to the purchase of its securities was unable to meet its

116

Table of Contents

obligations as they came due without material assistance other than conventional lending or financing arrangements.

- (4) Securities of an eligible portfolio company purchased from any person in a private transaction if there is no ready market for such securities and we already own 60% of the outstanding equity of the eligible portfolio company.
- (5) Securities received in exchange for or distributed on or with respect to securities described in (1) through (4) above, or pursuant to the exercise of warrants or rights relating to such securities.
- (6) Cash, cash equivalents, U.S. Government securities or high-quality debt securities maturing in one year or less from the time of investment.

In addition, a business development company must have been organized and have its principal place of business in the United States and must be operated for the purpose of making investments in the types of securities described in (1), (2) or (3) above.

Managerial Assistance to Portfolio Companies

As a business development company, we are required to make available managerial assistance to our portfolio companies that constitute a qualifying asset within the meaning of Section 55 of the 1940 Act. However, if a business development company purchases securities in conjunction with one or more other persons acting together, one of the other persons in the group may make available such managerial assistance. Making available managerial assistance means any arrangement whereby the business development company, through its directors, officers or employees, offers to provide, and, if accepted, does provide, significant guidance and counsel concerning the management, operations or business objectives and policies of a portfolio company. Our Administrator may provide such assistance on our behalf to portfolio companies that request such assistance. Officers of our Investment Adviser and Administrator provide assistance to our controlled affiliate.

Temporary Investments

Pending investments in other types of qualifying assets, as described above, may consist of cash, cash equivalents, U.S. Government securities or high-quality debt securities maturing in one year or less from the time of investment, which we refer to, collectively, as temporary investments, so that 70% of our assets are qualifying assets. We may invest in U.S. Treasury bills or in repurchase agreements, provided that such agreements are fully collateralized by cash or securities issued by the U.S. Government or its agencies. A repurchase agreement involves the purchase by an investor, such as us, of a specified security and the simultaneous agreement by the seller to repurchase it at an agreed-upon future date and at a price which is greater than the purchase price by an amount that reflects an agreed-upon interest rate. There is no percentage restriction on the proportion of our assets that may be invested in such repurchase agreements. However, if more than 25% of our total assets constitute repurchase agreements from a single counterparty, we would not meet the Diversification Tests, as defined later in this prospectus, in order to qualify as a RIC for federal income tax purposes. Thus, we do not intend to enter into repurchase agreements with a single counterparty in excess of this limit. Our Investment Adviser will monitor the creditworthiness of the counterparties with which we enter into repurchase agreement transactions.

Senior Securities

We are permitted, under specified conditions, to issue multiple classes of indebtedness and one class of stock senior to our common stock if our asset coverage, as defined in the 1940 Act, is at least equal to 200% immediately after each such issuance. In addition, while any senior securities remain outstanding, we must make provisions to prohibit any distribution to our stockholders or the repurchase of such securities or shares unless we meet the applicable asset coverage ratios at the time of the distribution or repurchase. We may also borrow amounts up to 5% of the value of our total assets for temporary or emergency purposes without regard to asset

117

Table of Contents

coverage. See Risk Factors Risks relating to our business and structure Regulations governing our operation as a business development company will affect our ability to, and the way in which we, raise additional capital for more information.

Joint Code of Ethics and Code of Conduct

We and PennantPark Investment Advisers have adopted joint code of ethics pursuant to Rule 17j-1 under the 1940 Act that establish procedures for personal investments and restricts certain personal securities transactions. Personnel subject to each code may invest in securities for their personal investment accounts, including securities that may be purchased or held by us, so long as such investments are made in accordance with the codes requirements. Our joint code of ethics and code of conduct are available, free of charge, on our website at www.pennantpark.com. You may read and copy the code of ethics at the SEC s Public Reference Room in Washington, D.C. You may obtain information on the operation of the Public Reference Room by calling the SEC at (202) 551-8090. In addition, the joint code of ethics is attached as an exhibit to our annual Report on Form 10-K and is available on the EDGAR Database on the SEC s Internet site at www.sec.gov. You may also obtain copies of our joint code of ethics, after paying a duplicating fee, by electronic request at the following email address: publicinfo@sec.gov, or by writing the SEC s Public Reference Section, 100 F Street, N.E., Washington, D.C. 20549.

Proxy Voting Policies and Procedures